

In whatever key you are in, 12-bar blues uses the same basic sequence of I, IV, and V chords. It is most easily thought of as three 4-bar sections – the first 4, the middle 4, and the last 4 bars.

I	IV	V7
С	F	G7
D	G	<b>A7</b>
Е	Α	B7
F	Bb	C7
G	С	D7
Α	D	E7
В	E	F#7

# **Index of Songs**

## Display Edition – August 10, 2022

Song & Key	Page
Blue Suede Shoes (C)	3
Don't You Just Know It (C)	5
Give Me One Reason (D)	6
Hound Dog (C)	7
In the Summertime (Uke Parody) (G)	9
Johnny B. Goode (A)	11
Kansas City (C)	12
Play That Ukulele – Pete McCarty (C)	13
Rock Around the Clock (A)	14
Roll Over Beethoven (D)	15
Sweet Potato Fry Blues (C)	17
Tutti Frutti (A)	18
Ukulele Lounge (C)	19

## Blue Suede Shoes (Carl Perkins, 1955) (C)

Blue Suede Shoes by Elvis Presley (1956) (D @ 95)

## Intro C \ Well it's a \* one for the money, \* two for the show C \* Three to get ready, now go cat go But don't you step on my blue suede shoes I G7 You can do anything but lay off of my blue suede shoes Well you can \* knock me down, \* step in my face \* Slander my name all \* over the place And \* do anything that you \* want to do But ah ah honey lay off of my shoes And don't you step on my blue suede shoes | G7 You can do anything but lay off of my blue suede shoes Instrumental C C C C7 F7 F7 C C G7 F7 C G7 Well you can \* burn my house, \* steal my car \* Drink my liquor from an \* old fruit jar And \* do anything that you \* want to do But ah ah honey lay off of my shoes And don't you step on my blue suede shoes 1 **G**7 You can do anything but lay off of my blue suede shoes

Ins	stru	me	<mark>ntal</mark>										
С	С	С	C7	F7	F7	С	C	G7	F7	С	G7		
			С				C	;					
W	ell it	's a	* one	e for t	he m	one	y, *	two f	or the	sho	WC		
C						<b>C7</b>							
* T	hre	e to	get r	eady	, now	go go	cat	go					
	F			-					С				
Βυ	ıt do	n't	you s	tep o	n my	blue	e su	ıede	shoes	3			
			<b>37</b>				F7				C		G7
Yo	u ca	an d	lo any	/thing	but	lay d	off c	of my	blue	sue	de sho	es	
	<u>ıtro</u>	( Q	uiet	start	and	buil	d to	o full	on la	ist l	ine )		
C													
	ue b	olue,	, blue	suec	_								
C					C.	-	F						
	ue b	olue,	, blue	suec	le sh	oes.	BI	ue bl	ue, bl	ue s	suede	shoe	∋s.
C													
Βlι	ue b		, blue	suec	le sh						_		
		_	<b>37</b>		_		F7	_			С		C
Yo	u ca	an d	lo an∖	/thinc	ı but	lay d	off c	of my	blue	sue	de sho	es.	

## Don't You Just Know It

(w/ kazoo verse) Huey "Piano" Smith and the Clowns

C I can't lose with the stuff I use (Don't yo	C7 u just know it)
Baby, don't believe I wear two left shoes	s (Don't you just know it)
Chorus	
<b>C</b> Ah ha ha ha	(Ah ha ha ha)
Hey, oh	(Hey, oh)
Gooba gooba gooba <b>C</b>	(Gooba gooba gooba)
Ah ha ha <b>G7</b>	(Ah ha ha ha)
Ah ha ha C	(Ah ha ha ha)
Hey, oh	(Hey, oh) Chorus
C Hey, pretty baby, can we go strolling ([	C7 Don't you just know it)
You got me rocking when I ought to be	rolling (Don't you just know it). Chorus
C Kazoo verse: Doo doo-doo doo-dooc	, , , , , , , , , , , , , , , , , , , ,
Doo doo-doo doodoo	C (Don't you just know it)
<b>C</b> Ah ha ha ha	Kazoo (Doo Doo Doo Doo) C7
Hey, oh <b>F</b>	(Do-oo - Doo)
Gooba gooba gooba <b>C</b>	(Dooda dooda dooda)
Ah ha ha <b>G7</b>	(Da Da Da Da)
Ah ha ha ha C	(Da Da Da Da)
•	
Hey, oh	(Do- oo Doo)
C  My pretty baby she looks so fine (Dor	<b>C7</b>

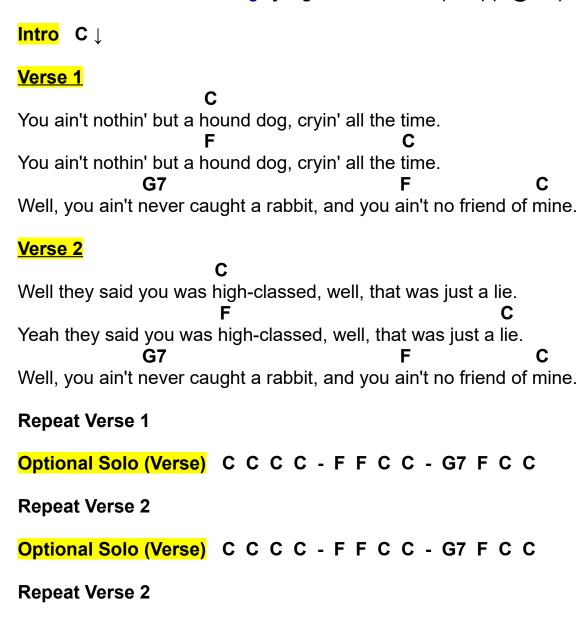
## Give Me One Reason (D)

Give Me One Reason by Tracy Chapman

<b>Chorus</b>
D Cive me one recent to stay here and I'll turn right back ground
Give me one reason to stay here and I'll turn right back around <b>G D</b>
Give me one reason to stay here and I'll turn right back around  A (G*) G D
Said I don't want leave you lonely, You got to make me change my mind
D7 Baby, I got your number and I know that you got mine
But you know that I called you, I called too many times  A  (G*) G  Pou can call me baby, you can call me anytime You got to call me
<mark>Chorus</mark> D D7
I don't want no one to squeeze me, they might take away my life <b>G D</b>
I don't want no one to squeeze me, they might take away my life  A (G*) G D
I just want someone to hold me and rock me through the night
Chorus
D D7
This youthful heart can love you and give you what you need <b>G D</b>
This youthful heart can love you and give you what you need  (G*)  G  D
But I'm too old to go chasing you aroundwasting my precious energy
<b>Chorus</b>
<b>D7</b> Baby, just give me one reason, Give me just one reason why
G D
Baby, just give me one reason, Give me just one reason why I should stay <b>A- (G*) G A7 D</b>
Said I told you that I loved youAnd there ain't no more to say
*Optional walk down at G string 5 4 3

## Hound Dog (Jerry Leiber & Mike Stoller, 1952) (C)

Hound Dog by Elvis Presley (1956) (C @ 87)
Hound Dog by Big Mama Thornton (1952) (A @ 133)



Repeat Verse 1

Outro G7 | C

# This page intentionally blank.

## In the Summertime (Ray Dorset, 1970) (G)

Ukulele Parody adaptation by Holly Soptick from the \*Uke On! Group in Kansas In the Summertime by Mungo Jerry (Original Music Video) In the Summertime by Ray Dorset and Mungo Jerry, the Ealing Blues Festival, 23 July 2017 In the Summertime (Ukulele Parody) by Patsy Walker In the Summertime (Ukulele Parody) by Robin Tricker

### Intro 1 (4 Measures)

Dd U udu [Scratch] | [Scratch] | [Scratch] | [Scratch] / (Island strum pattern) Intro 2 Chh-chh-chh-Uh, Chh-chh-chh-Uh, Chh-chh-chh-Uh, Chh-chh-chh-Uh, Chh chh-chh-Uh, Chh-chh-chh-Uh, Chh-chh-chh-uh, Chh-chh-chh-Uh, **D7** G In the summertime, when the weather is hot You can stretch right up and touch the sky C When the weather's fine, you got ukin', you got ukin' on your mind Play a chord, don't be bored, just go out and see what you can find. If your wallet's rich, you can play solid wood If your wallet's poor, just play one that sounds good Play your uke today, play one song or two or maybe twenty-five

When the sun goes down, you can pick it, and just kick it, feel a-live

## <u>In The Summertime (Ukulele Parody) (G) – Page 2</u>

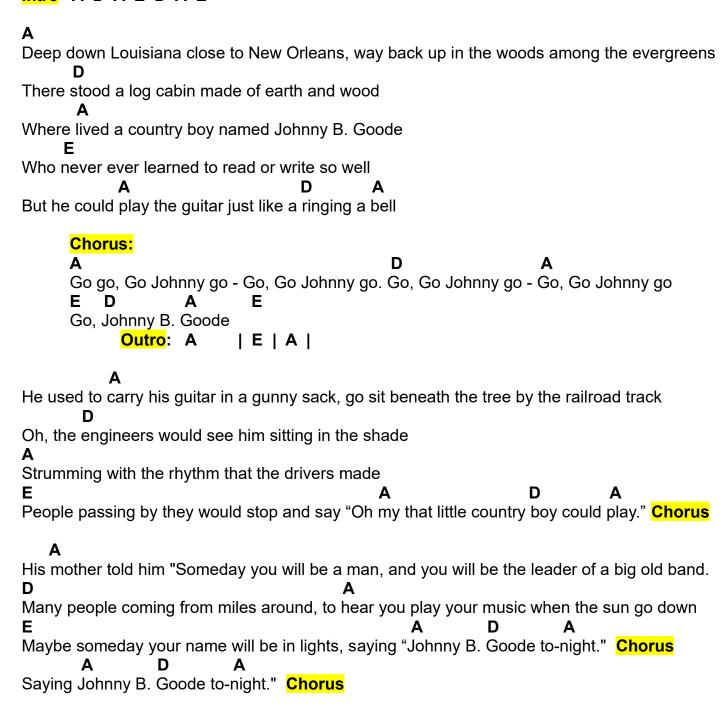
G We're four-string people: G, C, E, and A
G G7
We like every chord, but there's some we can't play <b>G</b>
When the weather's fine, we go pickin', or go pluckin' 'cause it's free  D7  C  G  We're always happy, life's for ukin',yeah, that's our philoso-phy
vve re always happy, mes for akin, years, that's our prinoso-priy
<b>G</b> Strum along with us Dee-dee-dee, dee-dee <b>G G7</b> Dah-dah-dah, dah-dah Yeah we're hap-happy Dah dah
C G
Dee-dah-do, Dah dee-dah Dah-de-do-de-dah <b>G</b>
Yeah, Dah-dah-dah Dah-dah-dah, do-dah-dah.
G Chh-chh-chh-Uh, Chh-chh-Uh, Chh-chh-Chh-Uh, Chh-chh-Chh-Uh, Chh-chh-Chh-Uh, Chh-chh-Chh-Uh, Chh-chh-Chh-Uh, Chh-chh-Chh-Uh, Chh-Chh-Chh-Uh, Chh-Chh-Chh-Chh-Uh, Chh-Chh-Chh-Chh-Chh-Chh-Chh-Chh-Chh-Chh
<b>G</b> When the summer's here, yeah it's "*Uke On!" time¹
G7 Bring your uke, eat some cukes, we'll be feelin' fine. C G
And we'll sing again, we'll be strummin', we'll be comin' to share a song. <b>D7 G</b>
Join the crowd, sing out loud, bring your friends, and we'll all play a-long.
<mark>Outro</mark> [Scratch] Chhachhachh [Scratch] Chhachhachh [Scratch] Chhachhachh [Scratch]
[Scratch] Chh-chh-chh  [Scratch] Chh-chh-chh  [Scratch] Chh-chh-chh  [Scratch]

<sup>1</sup> Or your group name

## Johnny B. Goode (Chuck Berry, 1957) (A)

Johnny B. Goode by Chuck Berry (1958) (Bb @ 168)

### Intro ADAEDAE



Kansas City (Jerry Leiber & Mike Stoller, 1952) (C)

Kansas City by Wilbert Harrison (1959) (C# @ 110)

Kansas City (as K.C. Lovin') by Little Willie Littlefield (1952) (C @ 121)

Intro G7   F7   C   C
C   C I'm goin' to Kansas City, Kansas City here I come, F C   C
I'm goin' to Kansas City, Kansas City, here I come.
G7 F7 C   C They got some crazy little women there and I'm gonna get me one.
C I'm gonna be standin' on the corner, Twelfth Street and Vine.  F C   C I'm gonna be standin' on the corner, Twelfth Street and Vine.  G7 F7 C   C With my Kansas City baby, and a bottle of Kansas City wine.
C Well I might take a train, I might take a plane, but if I have to walk I'm going just the same, F C   C I'm going to Kansas City, Kansas City here I come G7 F7 C   C They got some crazy little women there and I'm gonna get me one.
Optional Instrumental of First Verse
C Now, if I stay with that woman, I know I'm going to die. Gotta find a brand new baby, that's the reason why  F C   C
I'm goin' to Kansas City, Kansas City, here I come.  G7  F7  C   C
They got some crazy little women there and I'm gonna get me one.  G7  F7  C   C
They got some crazy little women there and I'm gonna get me one.  G7  F7  C   C
They got some crazy little women there and I'm gonna get me one.

## Play That Ukulele – Pete McCarty (C)

Example of 12 bar blues

CCCC	C C C C7	FFFF C	C C C7	G7 G7	' G7 G7	CCCG	7
C Play that	C ukulele, Play	it all day long	/// <b>C7</b> //// g //// <b>C7</b> ////				
Play that		it all day long	g	<b>~</b>	C7 ///		
<b>G7</b> Now play		F until the cow		C //// me	G7 ///		
	С		С			C/// C7/	<i> </i>
Now , if y	our're playin <b>F</b>	' ukulele, you <b>F</b>	know you	can't d	do no wro	•	
If you're	playin' ukulel <b>G7</b>	e, you know y	ou can't d' <b>F</b>	o no w	rong	C////	G7///
'Cuz whe	en you're play	vin' ukulele, yo	ou're sprea	adin' th	at love fr	om above	_
**Make u	ıp your own v	erse if you'd	like, here's	s mine:	**		
С	С		C //// C	7////			
I love my	ukulele, I pla	ay it night and	•				
. F			C ////n C	7			
Love my <b>G7</b>		y it night and	day <b>C</b> ////	, ,	G7/ C/		
	-	make me feel				wnstroke	each chord)

### **Rock Around the Clock (A)**

Max C. Freedman & James E. Myers, 1952 Rock Around the Clock by Bill Haley & His Comets (1954) (A @ 182)



Α

↓ ↓ One, two, three o'clock, four o'clock rock Five, six, seven o'clock, eight o'clock rock Nine, ten, eleven o'clock, twelve o'clock rock

We're gonna rock around the clock tonight.

Δ

Put your glad rags on and join me hon', We'll have some fun when the clock strikes one

### **Chorus**

**D7** 

We're gonna rock around the clock tonight,

Α

We're gonna rock, rock, rock, 'till broad daylight.

E7 A | A

We're gonna rock, gonna rock around the clock to-night

Outro A | E7 ↓ \_ ↓ ↑ ↓ | A (Hold)

Δ

When the clock strikes two, three and four, if the band slows down we'll yell for more.

Chorus

## Instrumental (chords to verse & chorus) A D7 A E7 A

Α

When the chimes ring five, six, and seven, we'll be right in seventh heaven. **Chorus** 

Δ

When it's eight, nine, ten, eleven too, I'll be goin' strong and so will you. Chorus

Instrumental (chords to verse & chorus) A D7 A E7 A

Α

When the clock strikes twelve we'll cool off then start rockin' 'round the clock again.

**Chorus** 

Roll Over Beethoven (Chuck Berry, 1956) (D)
Roll Over Beethoven by Chuck Berry, 1956 (Eb) - Roll Over Beethoven by the Beatles 1963 (D)

Intro   D   G   A7   D
D G D I'm gonna write a little letter, gonna mail it to my local D.J. G D
Yeah an' it's a rockin' little record I want my jockey to play.  G A7 D A7  Roll over Bee <u>thoven,</u> I gotta hear it again to-day.
D G D You know, my temperature's risin', the jukebox's blowin' a fuse. G D
My heart's beatin' rhythm and my soul keeps a-singin' the blues.  G A7 D A7  Roll over Bee <u>thoven</u> and tell Tschaikowsky the news.
D G D I got the rockin' pneumonia, I need a shot of rhythm and blues. G D
I caught the rollin' arthiritis sittin' down at a rhythm re-view.  G A7 D A7  Roll over Bee <u>thoven</u> they're rockin' in two by two.
<b>D</b> Well, if you feelin' like it, go get your lover, then reel and rock it. <b>G</b>
Roll it over and move on up just a trifle further  D  And reel and rock with it, roll it over,
<b>G A7 D   A7</b> Roll over Bee <u>thoven,</u> dig these rhythm and blues.
<b>D</b> Well, early in the mornin' I'm a-givin' you a warnin' <b>D</b>
Don't you step on my blue suede shoes. <b>D</b>
Hey diddle diddle, I am playin' my fiddle, ain't got nothin' to lose.  G A7 D A7  Roll over Bee <u>thoven</u> and tell Tschaikowsky the news.

## Roll Over Beethoven (D) - Page 2

D	G	D
You know she wiggles like a glow	worm, dance like a	a spinnin' top.
G		D
She got a crazy partner, Ya ought	ta see 'em reel and	rock.
G	A7 I	D   A7
Long as she got a dime the	music wont never	stop.
D		
Roll over Beethoven, roll over Be	ethoven,	
G	D	
Roll over Beethoven, roll over Be	ethoven,	
<b>A7</b>	D   G	A7   D
Roll over Beethoven, dig these rh	ythm and blues.	

Sweet Potato Fry Blues (C)
<a href="Sweet Potato Fry Blues">Sweet Potato Fry Blues</a> (excerpt) by Janet Bright (1958-2019)
<a href="The Pensacola Ukulele Players Society">The Pensacola Ukulele Players Society</a> (PUPS)

C Well here's a friendly warning you'd be wise to heed.  C7 I'm a lover not a fighter 'less you come between me  F7  C C7 C C7
C7 I'm a lover not a fighter 'less you come between me
And my sweet potato, sweet potato fries.  G7  F7  C  C7  C7
Keep your hands off my yams and your eyes off my sweet potato fries.
C Now you can have my combroad and homemade apple his
Now you can have my cornbread and homemade apple pie,  C7
Wash it down with sweet tea, but I ain't about to lie.  F7  C C7 C C7
You better keep your eyes off my sweet potato fries.  G7  F7  C  C7  C7
Keep your hands off my yams and your eyes off my sweet potato fries.
Instrumental G7 F7 C
С
Well if you listened closely you know just what to do.  C7
If I'm eatin' sweet potato fries they ain't for you.  F7  C C7 C C7
And you will avert your eyes from my sweet potato fries.  G7  F7  C  C7  C7
Keep your hands off my yams and your eyes off my sweet potato fries.  G7  C  C7  C7  C7  C7  C7  C7  C7  C7
Keep your hands off my yams and your eyes off my sweet potato fries.

## Source: Sweet Potato Fry Blues

https://www.gulfweb.net/rlwalker/PensacolaUkulelePlayersSociety/music/Sweet%20Potato %20Fry%20Blues.pdf

## Tutti Frutti (Little Richard & Dorothy LaBostrie, 1955) (A)

Tutti Frutti by Little Richard (1955) (F @ 185)



A wop ba pa loo mop, a lop bom bom.

### **Chorus**

Α

Tutti frutti, oh rutti -- Tutti frutti, oh rutti

Tutti frutti, oh rutti --Tutti frutti, oh rutti

E D A

Tutti frutti, oh rutti -- A wop ba pa loo mop, a lop bom bom.

### Δ

I got a girl named Sue, she knows just what to do

D A

I got a girl named Sue, she knows just what to do She rock to the east, She rock to the west But she's the girl that I love best. **Chorus** 

### Α

I got a girl named Daisy, she almost drive me crazy

I got a girl named Daisy, she almost drive me crazy She knows how to love me, yes, indeed Boy, you don't know what she do to me **Chorus** 

## A DAEDA

Ooow! (Tenor Sax Solo) Ooh! Chorus

### Α

I got a girl named Daisy, she almost drive me crazy

I got a girl named Daisy, she almost drive me crazy She knows how to love me, yes, indeed Boy, you don't know what she do to me **Chorus** 

## **Ukulele Lounge**

Ukephoric Jona Lewie -Topic
<a href="https://www.youtube.com/watch?v=yr0NoDAlg5E">https://www.youtube.com/watch?v=yr0NoDAlg5E</a> (original key G)

From London UkeFest 2009

Twelve bar blues in C (with boogie woogie shuffle pattern<sup>2</sup>)

C / C7 / C / C7  Ukulele left, Ukulele right Everybody got their ukulele all night F C  At the ukulele lounge, at the ukulele lounge, G7 F F7 C G7  Get your ukulele and ukulele all night long  C / C 7 / C / C7  Ukulele up, Ukulele down, ukulele in and shake it all around F C At the ukulele lounge, at the ukulele lounge G7 F F7 C G7  Get your ukulele and ukulele all night long  Instrumental  C / C 7 / C / C / C7  Ukulele in, ukulele out, ukulele upside- down and about F C C At the ukulele lounge, at the ukulele lounge (at the ukulele lounge) G7 F F7 C C C7  At the ukulele lounge, at the ukulele lounge (at the ukulele lounge) F F7 C C C7  At the ukulele lounge, (echo) at the ukulele lounge, (echo) F F7 C C C7  At the ukulele lounge, (echo) at the ukulele lounge (echo) G7 F7 C C C7  Get your ukulele and ukulele all night long Dig it, baby	<mark>Intro:</mark> C C C C F F C C G7 F C C - (G7)
G7 F F7 C G7  Get your ukulele and ukulele all night long  C / C 7 C / C / C7  Ukulele up, Ukulele down, ukulele in and shake it all around F C  At the ukulele lounge, at the ukulele lounge  G7 F F7 C G7  Get your ukulele and ukulele all night long  Instrumental  C / C 7 / C / C 7  Ukulele in, ukulele out, ukulele upside- down and about F C  At the ukulele lounge, at the ukulele lounge (at the ukulele lounge)  G7 F F7 C  Ukulele, baby, and ukulele all night long  C C C7  At the ukulele lounge, (echo) at the ukulele lounge, (echo) F F7 C C C7  At the ukulele lounge, (echo) at the ukulele lounge (echo)  G7 F7 C C C7	Ukulele left, Ukulele right Everybody got their ukulele all night
Ukulele up, Ukulele down, ukulele in and shake it all around  F C At the ukulele lounge, at the ukulele lounge G7 FF7 C G7 Get your ukulele and ukulele all night long  Instrumental  C / C7 / C / C7 Ukulele in, ukulele out, ukulele upside- down and about F C At the ukulele lounge, at the ukulele lounge (at the ukulele lounge) G7 FF7 C Ukulele, baby, and ukulele all night long  C C C7 At the ukulele lounge, (echo) at the ukulele lounge, (echo) FF7 C C At the ukulele lounge, (echo) at the ukulele lounge (echo) G7 FF7 C C C7	G7 F F7 C G7
G7 F F7 C G7 Get your ukulele and ukulele all night long  Instrumental  C / C7 / C / C7  Ukulele in, ukulele out, ukulele upside- down and about F C  At the ukulele lounge, at the ukulele lounge (at the ukulele lounge) G7 F F7 C  Ukulele, baby, and ukulele all night long  C C7  At the ukulele lounge, (echo) at the ukulele lounge, (echo) F F7 C C7  At the ukulele lounge, (echo) at the ukulele lounge (echo) G7 F7 C C7	Ukulele up, Ukulele down, ukulele in and shake it all around
C / C7 / C / C7  Ukulele in, ukulele out, ukulele upside- down and about  F	G7 F F7 C G7
Ukulele in, ukulele out, ukulele upside- down and about  F C  At the ukulele lounge, at the ukulele lounge (at the ukulele lounge)  G7 F F7 C  Ukulele, baby, and ukulele all night long  C C7  At the ukulele lounge, (echo) at the ukulele lounge, (echo)  F F7 C C7  At the ukulele lounge, (echo) at the ukulele lounge (echo)  G7 F7 C C7	<mark>Instrumental</mark>
At the ukulele lounge, (echo) at the ukulele lounge, (echo)  F F7 C C7  At the ukulele lounge, (echo) at the ukulele lounge (echo)  G7 F7 C C7	Ukulele in, ukulele out, ukulele upside- down and about  F C At the ukulele lounge, at the ukulele lounge (at the ukulele lounge)  G7 F F7 C
	At the ukulele lounge, (echo) at the ukulele lounge, (echo)  F F7 C C7  At the ukulele lounge, (echo) at the ukulele lounge (echo)  G7 F7 C C7

<sup>2</sup> Boogie woogie shuffle tutorial <a href="https://www.youtube.com/watch?v=nbgAfAGvJ9w">https://www.youtube.com/watch?v=nbgAfAGvJ9w</a>

## **Music Theory notes:**


## **Background**

The blues originated from a combination of work songs, spirituals, and early southern country music. The music was passed down through oral tradition. It was first written down by W. C. Handy, an African American composer and band leader. Its popularity lead to the creation of "race records" and the popularity of blues singers like Bessie Smith and Ma Rainy. The style of music heard on race records was later called "rhythm and blues" (R & B). As the music became more popular, more people wanted to perform it. General patterns that existed in the blues were formalized, one of these being the 12-bar blues.

## **Basic progression**

The basic progression for a 12-bar blues may be represented in several ways. It is shown in its simplest form, without the common "quick change", <u>turnarounds</u>, or seventh chords. For variations, see the following section.

• Chord notation in the key of C:



Functional notation – chords are represented by T to indicate the tonic, S for the subdominant, and D for the dominant:

Т	Т	Т	Т
S	S	Т	Т
D	D	Т	Т

• Roman numeral notation – I represents the tonic, IV the sub-dominant, and V the dominant:

I	I	I	I
IV	IV	I	I
V	V	I	I

### **Variations**

### Shuffle blues

In the original form, the dominant chord continued through the tenth bar; later on the V–IV–I–I "shuffle blues" pattern became standard in the third set of four bars:

I	I	I	I
IV	IV	I	I
V	IV	I	I

### Quick to four

The common quick-change, quick to four, or quick four variation uses the subdominant or IV chord in the second bar.

I	IV	I	I
IV	IV	I	I
V	V	I	I

## Seventh chords

Seventh chords are a type of chord that includes the 7th scale degree (that is, the 7th note of the scale). There are different types of 7th chords such as major 7ths, dominant 7ths, minor 7ths, half diminished 7ths, and fully diminished 7ths. These chords are similar with slight changes, but are all centered around the same key center. Dominant 7th chords are generally used throughout a blues progression. The addition of dominant 7th chords as well as the inclusion of other types of 7th chords (i.e. minor and diminished 7ths) are often used just before a change, and more

changes can be added. A more complicated example might look like this, where "7" indicates a seventh chord:

I	IV	I	$\mathbf{I}^7$
IV	IV <sup>7</sup>	I	$\mathbf{I}^7$
V	IV	I	$V^7$

## **Bebop blues**

This progression is similar to <u>Charlie Parker</u>'s "<u>Now's the Time</u>", "<u>Billie's Bounce</u>", <u>Sonny Rollins</u>'s "<u>Tenor Madness</u>", and many other <u>bop</u> tunes. Peter Spitzer describes it as "a bop <u>soloist's</u> cliche to <u>arpeggiate</u> this chord [A<sup>7b9</sup> (<u>V/ii</u> = VI<sup>7b9</sup>)] from the <u>3</u> up to the <u>b</u>9."

$\mathbf{I}^7$	$IV^7$	$\mathbf{I}^7$	$\mathbf{I}^7$
IV <sup>7</sup> I <sup>7</sup>	#IV°7	$\mathbf{I}^7$	V/ii <sup>♭9</sup>
ii <sup>7</sup>	<b>V</b> <sup>7</sup>	$I^7 V/ii^{\flat 9}$	$\mathbf{i}\mathbf{i}^{7}\mathbf{V}^{7}$

◆Play

### **Minor blues**

There are also minor twelve-bar blues, such as <u>John Coltrane</u>'s "<u>Equinox</u>" and "<u>Mr. P.C.</u>". The chord on the fifth <u>scale degree</u> may be major  $(V^7)$  or minor  $(v^7)$ . Major and minor can also be mixed together, a signature characteristic of the music of <u>Charles Brown</u>.

$\mathbf{i}^7$	$\mathbf{i}^7$	$\mathbf{i}^7$	$\mathbf{i}^7$
iv <sup>7</sup>	iv <sup>7</sup>	$\mathbf{i}^7$	$\mathbf{i}^7$
bVI <sup>7</sup>	$\mathbf{V}^7$	$\mathbf{i}^7$	$\mathbf{i}^7$

◆Play

See: Twelve-bar blues, Wikipedia.