# The Beatles

# A Record-Breaking Songbook for April, 1964

**Display Edition of March 15, 2022** 



## **Table of Contents**

## **Display Edition**

## 14 Songs – 30 Pages

April 4, 1964	Page
1. Can't Buy Me Love (#1) (C & G) (their 3 <sup>rd</sup> #1 hit)	3
2. Twist And Shout (#2) (C & G)	5
3. She Loves You (#3) (C & G) (their 2 <sup>nd</sup> #1 hit))	7
4. I Want To Hold Your Hand (#4) (C & G) (their 1 <sup>st</sup> #1 hit)	9
5. Please, Please Me (#5) (C & G)	11
6. I Saw Her Standing There (#31) (C & G)	13
7. From Me To You (#41) (C & G)	15
8. Do You Want To Know A Secret (#46) (A & D)	17
9. All My Loving (#58) (C & G)	19
10.You Can't Do That (#65) (C & G)	21
11. Roll Over Beethoven (#68) (C & G)	23
12.Thank You Girl (#79) (C & G)	25
April 11, 1964	
13.There's A Place (#74) (C & G)	27
14.Love Me Do (#81) (C & G) (their 4 <sup>th</sup> #1 hit in 1964)	29

The Beatles April 1964 Songbook – Page 2

Can't Buy Me Love (Lennon-McCartney, 1964) (C) Can't Buy Me Love by The Beatles (C)

Intro (Single Strum) C Em Am Em Am Dm G7 Can't buy me lo - ove, lo - ove, can't buy me lo - ove. С I'll buy you a diamond ring, my friend, if it makes you feel alright. I'll get you anything, my friend, if it makes you feel alright. 'Cause I don't care too  $\downarrow$  much for money, money can't buy me love. С I'll give you all I've got to give, if you say you love me too. I may not have a lot to give, but what I got I'll give to you. G I don't care too  $\downarrow$  much for money, money can't buy me love. **Bridge** Em Am Can't buy me lo - ove, everybody tells me so. Em Am Dm Can't buy me lo - ove, no, no, no nooo! С Say you don't need no diamond rings, and I'll be satisfied. Tell me that you want the kind of things that money just can't buy. G I don't care too  $\downarrow$  much for money, money can't buy me love. **Repeat From Bridge** Outro Em Am Em Am Dm G7 C | C Can't buy me lo - ove, lo - ove, can't buy me lo - o - ove.













	G	
	•	
_		

Baritone Am Am Dm G C F G7

Can't Buy Me Love (Lennon-McCartney, 1964) (G) Can't Buy Me Love by The Beatles (C)

Intro (Single Strum) G Bm Em Bm Em Am D7 Can't buy me lo - ove, lo - ove, can't buy me lo - ove. G I'll buy you a diamond ring, my friend, if it makes you feel alright. I'll get you anything, my friend, if it makes you feel alright. G 'Cause I don't care too  $\downarrow$  much for money, money can't buy me love. G I'll give you all I've got to give, if you say you love me too. I may not have a lot to give, but what I got I'll give to you. Π I don't care too  $\downarrow$  much for money, money can't buy me love. **Bridge** Bm Em G Can't buy me lo - ove, everybody tells me so. Bm Em Am Can't buy me lo - ove, no, no, no nooo! G Say you don't need no diamond rings, and I'll be satisfied. Tell me that you want the kind of things that money just can't buy. I don't care too  $\downarrow$  much for money, money can't buy me love. **Repeat From Bridge Outro** Bm Em Bm Em Am D7  $G \mid G$ Can't buy me lo - ove, lo - ove, can't buy me lo - o - ove.







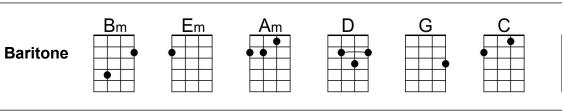






	)	D	7	
•				
8				

D7



#### Twist and Shout (Phil Medley and Bert Berns, 1961) (C) <u>Twist and Shout</u> by The Beatles (1963) (D @ 125) Twist & Shout by The Beatles (The Ed Sullivan Show Feb. 23, 1964)

Page 5

Intro G7↓ | C C F G7 | G7 | C C F G7 | G7

CFG7Well shake it up baby now ( shake it up baby )CFG7CFG7G7Twist and shout ( twist and shout )CFG7C'mon c'mon, c'mon, c'mon baby now ( c'mon baby )CFG7C'mon and work it on out ( work it on out oooo)CFG7

CFG7CFG7Well work it on out ( work it on out ). You know you look so good ( look so good )CFG7You know you got me goin' now ( got me goin' )

CFG7Just like you knew you would ( *like I knew you would oooo* )Refrain One

#### Verse Two

CFG7You know you twist it little girl ( *twist little girl* )CFCFG7You know you twist so fine ( *twist so fine* )CFCFG7C'mon and twist a little closer now ( *twist a little closer* )CCFG7And let me know that you're mine ( *let me know you're mine - oooo* )

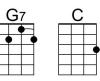
#### Instrumental (4x)

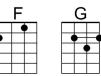
| C \_ C F F G7 \_ G7 G7 F |

CFG7CFG7Well shake it up baby now ( shake it up baby ). Twist and shout (twist and shout)CFG7C'mon c'mon, c'mon, c'mon baby now ( c'mon baby )CFG7C'mon and work it on out ( work it on out oooo). Verse Two

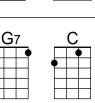
#### Outro (3x)

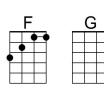
CFG7Well shake it, shake it, shake it, baby now ( shake it up baby )

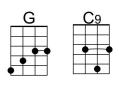












#### Twist and Shout (Phil Medley and Bert Berns, 1961) (G) <u>Twist and Shout</u> by The Beatles (1963) (D @ 125) Twist & Shout by The Beatles (The Ed Sullivan Show Feb. 23, 1964)

Page 6

Intro D7↓ | G G C D7 | D7 | G G C D7 | D7

Refrain OneGCD7Well shake it up baby now ( shake it up baby )GCD7Twist and shout ( twist and shout )GCC'mon c'mon, c'mon, c'mon baby now ( c'mon baby )GCD7C'mon and work it on out ( work it on out 0000)

GCD7GCD7Well work it on out ( work it on out ). You know you look so good ( look so good )GCD7You know you got me goin' now ( got me goin' )

G C D7 Just like you knew you would ( *like I knew you would oooo* ) Refrain One

#### Verse Two

#### Instrumental (4x)

| G \_ G C C D7 \_ D7 D7 C |

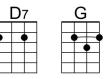
 D
 D
 D7

 | Ahh | ahh | ahh | ahh | Oh! Yeah! |

GCD7GCD7Well shake it up baby now ( shake it up baby ). Twist and shout (twist and shout)GCD7C'mon c'mon, c'mon, c'mon baby now ( c'mon baby )GCD7C'mon and work it on out ( work it on out oooo). Verse Two

#### Outro (3x)

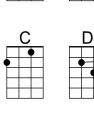
GCD7Well shake it, shake it, shake it, baby now ( shake it up baby )

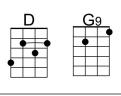












## She Loves You (John Lennon & Paul McCartney, 1963) (C) She Loves You by The Beatles (G @ 150)

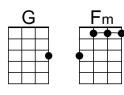
Intro  $C \downarrow C \downarrow$ С Am **D7** Am She loves you, yeah, yeah, yeah. She loves you, yeah, yeah, yeah | C She loves you, yeah, yeah, yeah yeah. С Am7 Em G D7 You think you've lost your love, well, I saw her yester-day Am7 Em It's you she's thinking of, and she told me what to say. She said **Pre-chorus** Em Am7 Am7 (Am7 Abm7 Gm7) С She loves you, and you know that can't be bad. G | G Yes she loves you, and you know you should be glad Am7 Em G She said you hurt her so, she almost lost her mind Am7 Em С But now she said she knows, you're not the hurting kind. She said. **Pre-chorus** 1<sup>st</sup> Chorus С **D7** Am She loves you, yeah, yeah, yeah. She loves you, yeah, yeah, yeah Fm G C | C With a love  $\downarrow$  like  $\downarrow$  that  $\downarrow$  you know you should be glad D7 С Am7 Em G You know it's up to you, I think it's only fair С Am7 Em G Pride can hurt you too, a-pologize to her. Because, **Pre-chorus** 2<sup>nd</sup> Chorus Am7 Em **D7** Am She loves you, yeah, yeah, yeah. She loves you, yeah, yeah, yeah Fm C | Am G With a love  $\downarrow$  like  $\downarrow$  that  $\downarrow$  you know you should be glad. G Outro Fm G С | Am With a love  $\downarrow$  like  $\downarrow$  that  $\downarrow$  you know you should be glad. Fm **G7** C | C With a love  $\downarrow$  like  $\downarrow$  that  $\downarrow$  you know you should be \_ glad. Am

Yeah yeah yeah. Yeah yeah yeah. Yeah!



	j	Fr	n	
	•			
Ī				





#### Page 7

## She Loves You (John Lennon & Paul McCartney, 1963) (G) She Loves You by The Beatles (G @ 150)

Intro  $\mathbf{G} \downarrow \mathbf{G} \downarrow$ G Em **A7** Em She loves you, yeah, yeah, yeah. She loves you, yeah, yeah, yeah С | G She loves you, yeah, yeah, yeah yeah. G Em7 Bm D Α7 You think you've lost your love, well, I saw her yester-day Em7 Bm It's you she's thinking of, and she told me what to say. She said **Pre-chorus** Em7 Bm Em7 (Em7 Ebm7 Dm7) G She loves you, and you know that can't be bad. D Yes she loves you, and you know you should be glad Em7 Bm  $\square$ She said you hurt her so, she almost lost her mind Em7 Bm D G But now she said she knows, you're not the hurting kind. She said, Pre-chorus G Em 1<sup>st</sup> Chorus **A7** Em She loves you, yeah, yeah, yeah. She loves you, yeah, yeah, yeah Cm **G** | **G** D With a love  $\downarrow$  like  $\downarrow$  that  $\downarrow$  you know you should be glad. Α7 G Em7 Bm D You know it's up to you, I think it's only fair G Em7 Bm D Pride can hurt you too, a-pologize to her. Because, **Pre-chorus** 2<sup>nd</sup> Chorus Em7 Bm **A7** Em She loves you, yeah, yeah, yeah. She loves you, yeah, yeah, yeah Cm G | Em With a love  $\downarrow$  like  $\downarrow$  that  $\downarrow$  you know you should be glad. D **C**m Outro Cm D G | Em With a love  $\downarrow$  like  $\downarrow$  that  $\downarrow$  you know you should be glad. Cm **D7** G | G With a love  $\downarrow$  like  $\downarrow$  that  $\downarrow$  you know you should be \_ glad. Em G

Yeah yeah yeah. Yeah yeah yeah. Yeah!

## I Want To Hold Your Hand (C)

Lennon-McCartney, 1963 – <u>I Want To Hold Your Hand</u> by The Beatles (G @ 131) <u>I Want To Hold Your Hand</u> by The Beatles, The Ed Sullivan Show, Feb. 9, 1964

<mark>Intro</mark> F↓ F↓ G | . F↓ F↓ G | . F↓ F↓ G | G | G7

**G7 E7 G7** С Am Oh yeah I'll . tell you something, I think you'll under-stand. **G7** Am С **E7** When I. say that something, I want to hold your hand. F **G7** С Am I want to hold your ha-a-a-a-a-and, **G7** С I want to hold your hand.

**Bridge** 


GmCFDmAnd when I touch you I feel happy in-side.GmCFIt's such a feeling that my love,GFGGI can't hide, I can't hide, I can't hide.

CG7AmE7Yeah you . got that something, \_\_\_ I think you'll under-stand.CG7AmE7When I . say that something, \_\_\_ I want to hold your hand.

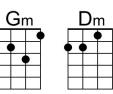
F	G7	С	Am	F	G7	С
<b>1.</b> I wa	nt to hold yo	our ha-	a-a-anc	d I wa	ant to hold yo	our hand.
					Repeat fro	m Bridge
					riopout no	III BIIGgo
I					Ropoutino	
   F	G7	С	Am	F	G7	E7

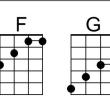
CG7FC\_ I want to hold your ha↓-ha↓ ha↓-ha↓ha↓-ha↓ hand↓

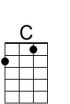
F G



Am	E7	
	•	
	$\bullet$ $\bullet$	











Gm



## I Want To Hold Your Hand (G)

Lennon-McCartney, 1963 – <u>I Want To Hold Your Hand</u> by The Beatles (G @ 131) <u>I Want To Hold Your Hand</u> by The Beatles, The Ed Sullivan Show, Feb. 9, 1964

**D7 B7 D7** G Em Oh yeah I'll . tell you something, \_\_\_ I think you'll under-stand. **D7** Em **B7** G When I. say that something, I want to hold your hand. С **D7** G Em I want to hold your ha-a-a-a-a-and, **D7** G I want to hold your hand.

GD7EmB7Oh please . say to me,\_\_\_\_\_\_you'll let me be your man.GD7EmB7And please . say to me,\_\_\_\_\_\_you'll let me hold your hand.CD7G - EmOh let me hold your hand,\_\_\_\_\_\_ I want to hold your hand.

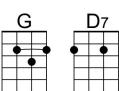
## **Bridge**

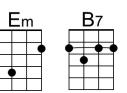
Dm G С Am And when I touch you I feel happy in-side. Dm G С It's such a feeling that my love, D С D С D | D7 I can't hide, I can't hide, I can't hide.

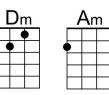
GD7EmB7Yeah you . got that something, \_\_\_ I think you'll under-stand.GD7EmB7When I . say that something, \_\_\_ I want to hold your hand.

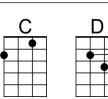
C	D7	G	Em	С	D7	G
<b>1.</b>   war	nt to hold yo	our ha-a	a-a-ano	d I wa	ant to hold ye	our hand.
					Repeat fro	<mark>m Bridge</mark>
•						
<b>C</b>	D7	G	Em	С	D7	B7

C D7 C G I want to hold your ha↓-ha↓-ha↓ ha↓-ha↓ hand↓



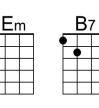


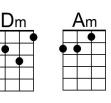








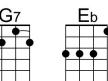




## Please Please Me (Lennon & McCartney, 1963) (C) <u>Please Please Me</u> by The Beatles (1963) (E @ 139) <u>Please Please Me</u> by Paul McCartney (Live, No Date)

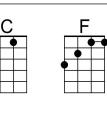
Intro (2x) | C | F G7 | С F C | Eb F G7 Last night I said these words to my girl. С F C | C7 \_ I know you never even try girl. Dm Come on (come on), come on (come on) Am Come on (come on), come on (come on) С F G | F G7 С Please please me, oh yeah, like I please you. С | C F G7 F С You don't need me to show the way love С C | C7 F Why do I always have to say love Dm Come on (*come on*), come on (*come on*) Am Come on (*come on*), come on (*come on*) | F G7 F. С G С Please please me, oh yeah, like I please you. **Bridge** F **G7** I don't want to sound complaining, but you know there's always rain CF F C С In my heart ( in my heart) **G7** I do all the pleasing with you, it's so hard to reason with you F G | F G7 С Oh yeah, why do you make me blue? С FC | Eb FG7 Last night I said these words to my girl. С F C | C7 \_ I know you never even try girl Dm Come on (*come on*), come on (*come on*) Am F Come on (*come on*), come on (*come on*) С Please please me, oh yeah, like I please you F G С Oh yeah, like I please you C Eb | Ab G7 | C | C F G

Oh yeah, like I please you





		1	<b>A</b> k	)	
•	E				
	-		-	-	
	•				



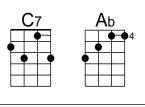






G7

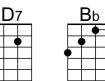




#### Please Please Me (Lennon & McCartney, 1963) (G) Please Please Me by The Beatles (1963) (E @ 139) Please Please Me by Paul McCartney (Live)

Intro (2x) | G | Bb C7 | C G | Bb C D7 G Last night I said these words to my girl. G C G | G7 I know you never even try girl. Am Come on (come on), come on (come on) Em Come on (come on), come on (come on) G С D | C D7 G Please please me, oh yeah, like I please you. G | G C D7 С G You don't need me to show the way love G | G7 G С Why do I always have to say love Am С Come on (come on), come on (come on) Em С Come on (come on), come on (come on) | C D7 G G С D Please please me, oh yeah, like I please you. Bridge С D7 I don't want to sound complaining, but you know there's always rain C G GC G In my heart ( in my heart) **D7** I do all the pleasing with you, it's so hard to reason with you С D | C D7 G Oh yeah, why do you make me blue? G C G | Bb C D7 Last night I said these words to my girl. C G | G7 G \_ I know you never even try girl Am Come on (*come on*), come on (*come on*) Em С Come on (come on), come on (come on) G Please please me, oh yeah, like I please you С G D Oh yeah, like I please you G Bb | Eb D7 | G | G С D Oh yeah, like I please you

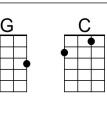




Am









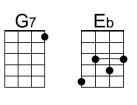
D7

Am

G







## I Saw Her Standing There (John Lennon & Paul McCartney, 1963) (C) <u>I Saw Her Standing There</u> by The Beatles (E @ 160)

I Saw Her Standing There by The Beatles (The Ed Sullivan Show, Feb. 9, 1964)

## Intro (Spoken) "1 2 3 4" (Then) C (4 measures)

CF71. Well she was just seventeen, you know what I mean,<br/>CG | G7And the way she looked was way beyond com-pare.<br/>CCCC7FAbSo how could I dance with an-other, ooooh<br/>CG7CG7CCG7CICSo how could I dance with an-other, ooooh<br/>CCG7CCKCG7CKCKSo how could I dance with an-other, ooooh<br/>CCG7CKCKSo how could I dance there.

**F7** С 2. Well she looked at me, and I, I could see, G | G7 С That be-fore too long, I'd fall in love with her. F Ab С **C7** She wouldn't dance with an-other, ooooh **G7** С С When I saw her standing there.

## **Bridge**

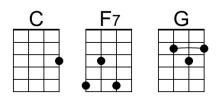
F7 Well my heart went boom when I crossed that room G7 | G7 | F7 And I held her hand in mine.


## С

3. Whoa we danced through the night **F7** And we held each other tight G | G7 С And be-fore too long I fell in love with her. F Ab С **C7** Now I'll never dance with an-other, ooooh С **G7** С | C7 When I saw her standing there. Repeat from Bridge

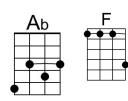
## <mark>Outro</mark>

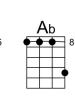
CG7COh, since I saw her standing there.CG7F7F7C ↓Yeah well, since I saw her standing there.(Hold)

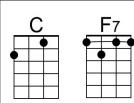


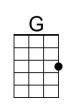




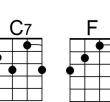


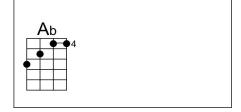












## I Saw Her Standing There (John Lennon & Paul McCartney, 1963) (G) I Saw Her Standing There by The Beatles (E @ 160)

I Saw Her Standing There by The Beatles (The Ed Sullivan Show, Feb. 9, 1964)

## Intro (Spoken) "1 2 3 4" (Then) G (4 measures)

**C7** G 1. Well she was just seventeen, you know what I mean, D | D7 G And the way she looked was way beyond com-pare. **G7** Eb So how could I dance with an-other, ooooh **D7** G | G G When I saw her standing there.

**C7** G 2. Well she looked at me, and I, I could see, D | D7 G That be-fore too long, I'd fall in love with her. **G7** G С Eb She wouldn't dance with an-other, ooooh G **D7** G | G When I saw her standing there.

## **Bridge**

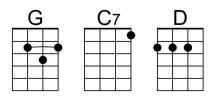
**C7** Well my heart went boom when I crossed that room D7 | D7 | C7 And I held her hand in mine.


## G

3. Whoa we danced through the night **C7** And we held each other tight D | D7 G And be-fore too long I fell in love with her. **G7** Eb G С Now I'll never dance with an-other, oooh G **D7** G | G7 When I saw her standing there. Repeat from Bridge

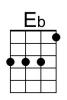
#### Outro

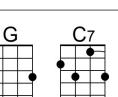
**D7** G G Oh, since I saw her standing there. G **D7** C7 | C7 | G ⊥ Yeah well, since I saw her standing there. (Hold)



















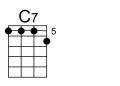








С



## From Me To You (Lennon & McCartney) (C)

Page 15

From Me To You by The Beatles (1963) (C @ 136)

From Me To You by The Beatles (Live at Washington Colosseum, Feb. 11, 1964)

Intro C ( <mark>Single Strum</mark> ) C Da-da da da-da dun	<b>Am</b> dun da.	<b>C</b> Da-da da da-da d	<b>Am</b> un dun da.
С	Am	С	G7
<b>1.</b> If there's anything that ye	ou want.	If there's anything I	can do.

**F7 G7** С Am С Just call on me, and I'll send it along, with love from me to you.

С	Am	С		G7	
<b>2.</b> I got everything that you want, like a heart that's oh so true.					
F7	Am	С	G7	C (C7)	
Just call on me, and I	'll send it alon	g, with love fro	om me t	o you.	

## **Bridge**

Gm	C7	F	(C7) (F	)
I got arms that le	ong to hold you, a	and keep	you by my si	de.
D7		G	Gaug	
I got lips that lor	ng to kiss you, an	d keep y	ou satis-fied,	000.

## **Repeat Verse 1**

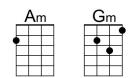
## (Instrumental with echo)

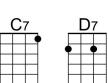
С Am If there's anything that you want (from me) С **G7** If there's anything I can do (to you) (Vocal) **F7** Am Just call on me, and I'll send it along С **G7** C (C7) With love from me to you


## Bridge. Repeat Verse 1.


## **Outro**

**G7** Am С С If there's anything that you want. If there's anything I can do. **F7** Am **G7** Am Just call on me, and I'll send it along, with love from me to you. Am/M7 С Am Am С To you! To you! To you! (Da-da daa da-da dun dun daa.)











	D	7	
			)

Am/M7	Gaug
	•

#### From Me To You (Lennon & McCartney) (G) From Me To You by The Beatles (1963) (C @ 136)

From Me To You by The Beatles (Live at Washington Colosseum, Feb. 11, 1964)

## Intro G (Single Strum)

GEmGEmDa-da da da-da dun dun da.Da-da da da-da dun dun da.

G Em G **D7 1.** If there's anything that you want. If there's anything I can do. **C7** Em **D7** G - D7 G Just call on me, and I'll send it along, with love from me to you. Em **D7 2.** I got everything that you want, like a heart that's oh so true. Em **D7** G (G7) G Just call on me, and I'll send it along, with love from me to you.

## **Bridge**

DmG7C(G7)(C)I got arms that long to hold you, and keep you by my side.A7DDaugI got lips that long to kiss you, and keep you satis-fied, ooo.

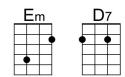
## **Repeat Verse 1**


(Instrumental with echo) G Em If there's anything that you want (from me) G D7 If there's anything I can do (to you) (Vocal) C7 Em Just call on me, and I'll send it along G D7 G (G7) With love from me to you.

## Bridge. Repeat Verse 1.

## <mark>Outro</mark>

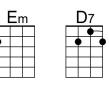
**D7** Em G G If there's anything that you want. If there's anything I can do. С Em **D7** Em G Just call on me, and I'll send it along, with love from me to you. Em/M7 Em G Em G To you! To you! To you! (Da-da daa da-da dun dun daa.)





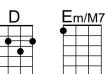


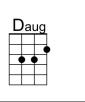












## Do You Want To Know A Secret? (Lennon-McCartney, 1962) (A) Do You Want To Know A Secret? By The Beatles (1963) (E@124)

#### First Note: C

Α

Intro (Flexible in tempo) Am \downarrow Dm Am You'll never know how much I really love you Bb E7 | E7 You'll never know how much I really care Α C#m Cm | Bm **1.** Listen C#m Cm | Bm **E7** Α Do you want to know a secret? A C#m Cm Bm Bb E7 Do you promise not to tell? \_\_\_\_ whoa -oh -oh C#m Cm | Bm Closer A C#m Cm | Bm E7

Let me whisper in your ear **E7** E7 D Say the words you long to hea-ea-ear F#m D E7 I'm in love with you, Oo-oo-oo oo oo

#### C#m Cm | Bm Α

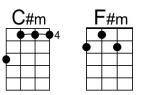
2. Listen do dah do **E7** C#m Cm | Bm Α Do you want to know a secret? do dah do A C#m Cm Bm Bb **E7** Do you promise not to tell? \_\_\_\_ whoa -oh -oh C#m Cm | Bm Α Closer do dah do **E7** A C#m Cm | Bm Let me whisper in your ear do dah do **E7 E7** D Say the words you long to hea-ea-ear F#m D E7 I'm in love with you, Oo-oo-oo oo oo

#### **Bridge**

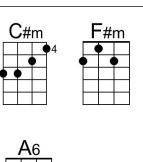
Bm F#m Em D I've known a secret for the week or two F#m D Bm Em Bm | E7 Nobody knows just we two-oo-oo ooo **Repeat Verse 2** 

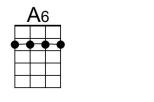
#### **Outro**

D E7 | A6 F#m D E7 F#m Oo-oo-oo oo oo Oo Oo-oo-oo oo oo









## Do You Want To Know A Secret? (Lennon-McCartney, 1962) (D) Do You Want To Know A Secret? By The Beatles (1963) (E@124)

#### First Note: F

 Intro
 (Flexible in tempo)

 Dm ↓
 Gm Dm

 \_\_\_\_\_You'll never know how much I really love you

 F
 Eb A7 | A7

 \_\_\_\_You'll never know how much I really care

#### D F#m Fm | Em

1. Listen F#m Fm | Em D A7 Do you want to know a secret? D F#m Fm Em Eb A7 Do you promise not to tell? \_\_\_\_ whoa -oh -oh D F#m Fm | Em Closer D F#m Fm | Em A7 Let me whisper in your ear A7 **A7** G Say the words you long to hea-ea-ear Bm **G** A7 I'm in love with you, Oo-oo-oo oo oo

#### D F#m Fm | Em

2. Listen do dah do A7 D F#m Fm | Em Do you want to know a secret? do dah do D F#m Fm Em Eb A7 Do you promise not to tell? \_\_\_\_ whoa -oh -oh D F#m Fm | Em Closer do dah do **A7** D F#m Fm | Em Let me whisper in your ear do dah do **A**7 **A7** G Say the words you long to hea-ea-ear Bm **G** A7 I'm in love with you, Oo-oo-oo oo oo

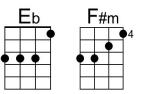
#### <mark>Bridge</mark>

GEmBmAmI've known a secret for the week or twoGEmBmAmEm | A7Nobody knows just we two-oo-oo oooRepeat Verse 2

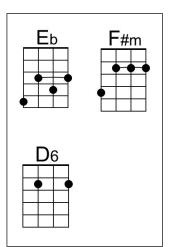
#### <mark>Outro</mark>

 Bm
 G
 A7 Bm
 G
 A7
 |
 D6

 Oo-oo-oo
 oo oo
 \_\_\_\_\_
 Oo-oo-oo
 oo oo
 \_\_\_\_\_\_







## All My Loving (Paul McCartney & John Lennon, 1963) (C) All My Loving by The Beatles (1963) (E @ 156)

## Intro (Single Strum) C

**(F)** (C) Dm **G7** С Am 1. Close your eyes and I'll kiss you, to-morrow I'll miss you F Dm **Bb** | **G**7 Remember I'll always be true. Dm **G7** Am С And then while I'm a-way, I'll write home every day F **G7** С | C And I'll send all my loving to you.

Dm **G7** С Am 2. I'll pre-tend that I'm kissing, the lips I am missing, F Dm Bb **G7** And hope that my dreams will come true. Dm **G7** С Am And then while I'm a-way, I'll write home every day **G7** С And I'll send all my loving to you.

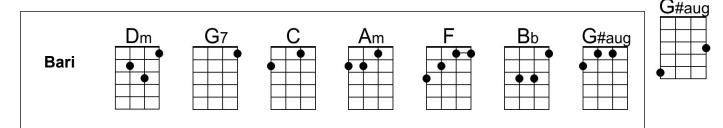
## **Bridge**

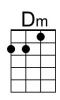
Am G#augC | CAll my loving, I will send to you.Am G#augC | CAll my loving, darling I'll be true.

## Repeat Verse 1. Repeat Bridge.

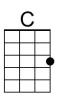
## **Outro**

AmCAll my loving . . . All my loving, OoooooAmCAll my loving, I will send to you.













Bb					
		Τ	•		

## All My Loving (Paul McCartney & John Lennon, 1963) (G) All My Loving by The Beatles (1963) (E @ 156)

## Intro (Single Strum) G

(C) (G) Am **D7** G Em 1. Close your eyes and I'll kiss you, to-morrow I'll miss you С Am F | D7 Remember I'll always be true. Am **D7** Em G And then while I'm a-way, I'll write home every day С **D7** G | G And I'll send all my loving to you.

Am **D7** G Em 2. I'll pre-tend that I'm kissing, the lips I am missing, Am | D7 С F And hope that my dreams will come true. Am **D7** G Em And then while I'm a-way, I'll write home every day С **D7** | G G And I'll send all my loving to you.

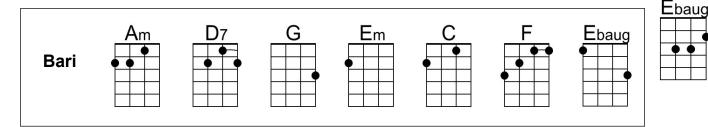
## **Bridge**

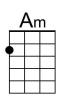
Em EbaugG | GAll my loving, I will send to you.Em EbaugG | GAll my loving, darling I'll be true.

## Repeat Verse 1. Repeat Bridge.

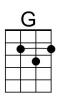
## **Outro**

EmGAll my loving . . . All my loving, OoooooEmGAll my loving, I will send to you.















You Can't Do That (Lennon & McCartney, 1964) (C) You Can't Do That by The Beatles (1964) (G @ 129)

## Intro (4 Measures) C

С I got something to say that might cause you pain, If I catch you talking to that boy again. I'm gonna **F7** CIC Let you down, and leave you flat, **G9 F7** С Because I told you before, oh you can't do that.

С

Well it's the second time I caught you talking to him, Do I have to tell you one more time I think it's a sin? I think I'll **F7** C | C Let you down, (*let you down*) and leave you flat, (gonna let you down and leave you flat) G9 **F7** C | C

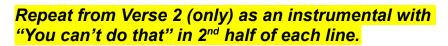
Because I told you before, oh you can't do that.

#### Bridge

**E7** Dm Em С Am Everybody's gre-e-en - 'Cause I'm the one who won your love, E7 Am Dm But if they'd se-e--en - You talking that way, Em G They'd laugh in my face

## С

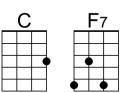
So please listen to me if you wanna stay mine, I can't help my feelings I go outta my mind. I'm gonna C | C **F7** Let you down, (*let you down*) and leave you flat, (gonna let you down and leave you flat) G9 **F7** С Because I told you before, oh you can't do that.




## Outro

C | C

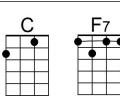
**Optional Outro**  $\mathbf{C} \hspace{0.1cm} \downarrow \hspace{0.1cm} \mathbf{C} \hspace{0.1cm} \mu \hspace{0.1cm} \mathbf{C} \hspace{0.1cm} \mu \hspace{$ (**Ritard**.) (Hold)





١n	n	[	Dr	n
		•		

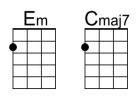
E	Ξr	n		С	ma	aj7
						4
			8			







Ar	n	[	Dr
	•		
•			



You Can't Do That (Lennon & McCartney, 1964) (G) You Can't Do That by The Beatles (1964) (G @ 129)

## Intro (4 Measures) G

G I got something to say that might cause you pain, If I catch you talking to that boy again. I'm gonna C7 G Let you down, and leave you flat. D9 C7 G | G Because I told you before, oh you can't do that.

G

Well it's the second time I caught you talking to him, Do I have to tell you one more time I think it's a sin? I think I'll C7 G Let you down, (*let you down*) and leave you flat (gonna let you down and leave you flat) D9 C7 G | G Because I told you before, oh you can't do that.

**Bridge** 

B7EmAmBmGEverybody's gre-e-en - 'Cause I'm the one who won your love,<br/>B7EmAmB0EmAmBut if they'd se-ee-en - You talking that way,<br/>BmDThey'd laugh in my face.

## G

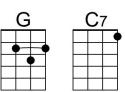
So please listen to me if you wanna stay mine, I can't help my feelings I go outta my mind. I'm gonna C7 G Let you down, (*let you down*) and leave you flat (gonna let you down and leave you flat) D9 C7 G Because I told you before, oh you can't do that.

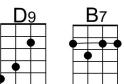
Repeat from Verse 2 (only) as an instrumental with "You can't do that" in 2<sup>nd</sup> half of each line.

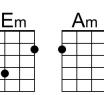
## <mark>Outro</mark>

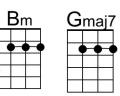
G | G

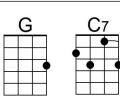
Optional Outro G ↓ G ↓↑ Gmaj7 ↓ G ↓ | G ↓ G7 ↓ Gmaj7 ↓ G ↓ (Ritard.) (Hold)







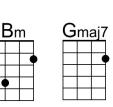






B7					
	•			þ	





## Roll Over Beethoven (Chuck Berry, 1956) (C)

Roll Over Beethoven by Chuck Berry, 1956 (Eb) - Roll Over Beethoven by the Beatles 1963 (D)

Intro | C | F | G7 | C |

CFCI'm gonna write a little letter, gonna mail it to my local D.J.FCFCCYeah an' it's a rockin' little record I want my jockey to play.FG7FG7CG7Roll over Beethoven, I gotta hear it again to-day.

CFCYou know, my temperature's risin', the jukebox's blowin' a fuse.<br/>FCMy heart's beatin' rhythm and my soul keeps a-singin' the blues.<br/>FCMy heart's beatin' rhythm and my soul keeps a-singin' the blues.<br/>FG7CIG7Roll over Beethoven and tell Tchaikovsky the news.

#### С

Well, if you feelin' like it, go get your lover, then reel and rock it. F Roll it over and move on up just a trifle further C And reel and rock with it, roll it over, F G7 C | G7 Roll over Beethoven, dig these rhythm and blues.

 $\begin{array}{ccc} & F \\ \mbox{Well, early in the mornin' I'm a-givin' you a warnin'} \\ C \\ \mbox{Don't you step on my blue suede shoes.} \\ F & C \\ \mbox{Hey diddle diddle, I am playin' my fiddle, ain't got nothin' to lose.} \\ F & G7 & C \mid G7 \\ \mbox{Roll over Beethoven and tell Tchaikovsky the news.} \end{array}$ 

 $\begin{array}{cccc} & F & C \\ \mbox{You know she wiggles like a glow worm, dance like a spinnin' top.} \\ F & C \\ \mbox{She got a crazy partner, Ya oughta see 'em reel and rock.} \\ F & G7 & C & G7 \\ \mbox{Long as she got a dime the music wont never stop.} \end{array}$ 

#### С

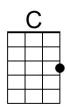
 Roll over Beethoven, roll over Beethoven,

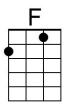
 F
 C

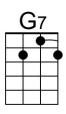
 Roll over Beethoven, roll over Beethoven,

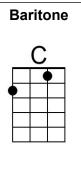
 G7
 C
 F
 G7
 C

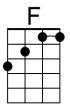
 Roll over Beethoven, dig these rhythm and blues.

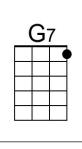












## Roll Over Beethoven (Chuck Berry, 1956) (G)

Roll Over Beethoven by Chuck Berry, 1956 (Eb) - Roll Over Beethoven by the Beatles 1963 (D)

Intro | G | C | D7 | G |

GCGI'm gonna write a little letter, gonna mail it to my local D.J.<br/>CGYeah an' it's a rockin' little record I want my jockey to play.<br/>CD7CD7G | D7Roll over Beethoven, I gotta hear it again to-day.

GCGYou know, my temperature's risin', the jukebox's blowin' a fuse.<br/>CGMy heart's beatin' rhythm and my soul keeps a-singin' the blues.<br/>CD7CD7G | D7Roll over Beethoven and tell Tchaikovsky the news.

GCGI got the rockin' pneumonia, I need a shot of rhythm and blues.<br/>CGI caught the rollin' arthiritis sittin' down at a rhythm re-view.<br/>CGD7GD7Roll over Beethoven they're rockin' in two by two.

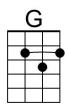
#### G

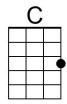
Well, if you feelin' like it, go get your lover, then reel and rock it. C Roll it over and move on up just a trifle further G And reel and rock with it, roll it over, C D7 G | D7 Roll over Beethoven, dig these rhythm and blues.

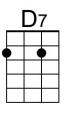
 $\begin{array}{ccc} G & C \\ \mbox{Well, early in the mornin' I'm a-givin' you a warnin'} \\ G \\ \mbox{Don't you step on my blue suede shoes.} \\ C & G \\ \mbox{Hey diddle diddle, I am playin' my fiddle, ain't got nothin' to lose.} \\ C & D7 & G \mid D7 \\ \mbox{Roll over Beethoven} and tell Tchaikovsky the news.} \end{array}$ 

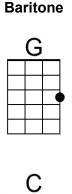
GCGYou know she wiggles like a glow worm, dance like a spinnin' top.GCGShe got a crazy partner, Ya oughta see 'em reel and rock.CD7GID7GLong as she got a dime the music wont never stop.

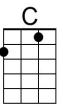
#### G

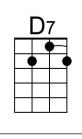




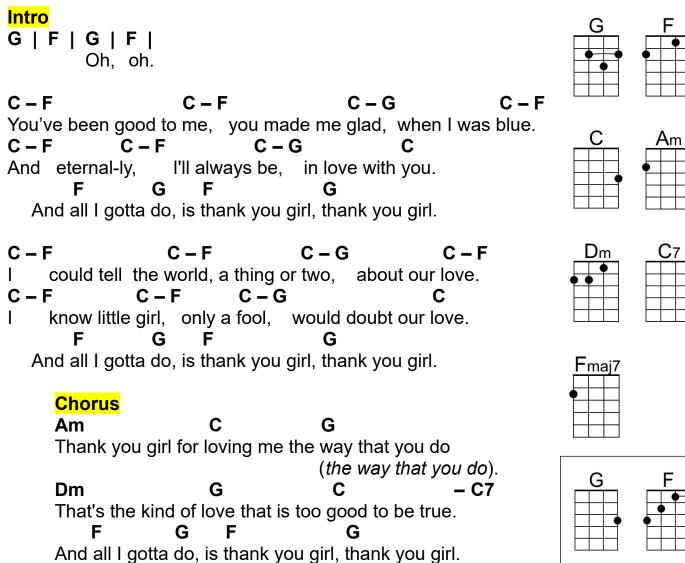








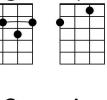
Thank You Girl (Lennon & McCartney, 1963) (C) Thank You Girl by The Beatles (1963) (D @ 138)



## Repeat Intro & Verse 1

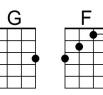
## **Outro**

C | F | C Fmaj7 | C Fmaj7 | Oh Oh Oh -----> C | F | C Fmaj7 | C Fmaj7 | Oh Oh Oh -----> C | F | C Fmaj7 | C | C Oh Oh Oh ----->



C Am			n			

m	<b>C</b> 7			
٠				

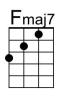












Thank You Girl (Lennon & McCartney, 1963) (G) Thank You Girl by The Beatles (1963) (D @ 138)

Intro D | C | D | C | Oh, oh.

G-CG-CG-DG-CYou've been good to me, you made me glad, when I was blue.G-CG-CG-DGAnd eternal-ly, I'll always be, in love with you.CDCAnd all I gotta do, is thank you girl, thank you girl.

G – C G - CG – C **G** – **D** could tell the world, a thing or two, about our love. G - CG – C **G** – D G know little girl, only a fool, would doubt our love. L С D С And all I gotta do, is thank you girl, thank you girl.

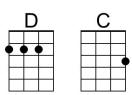
## <mark>Chorus</mark>

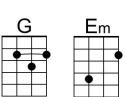
EmGDThank you girl for loving me the way that you do<br/>(the way that you do).AmDG-G7That's the kind of love that is too good to be true.<br/>CDCDDAnd all I gotta do, is thank you girl, thank you girl.


## Repeat Intro & Verse 1

## <mark>Outro</mark>

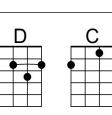
G | C | G Cmaj7 | G Cmaj7 | Oh Oh Oh -----> G | C | G Cmaj7 | G Cmaj7 | Oh Oh Oh -----> G | C | G Cmaj7 | G | G Oh Oh Oh ----->








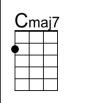








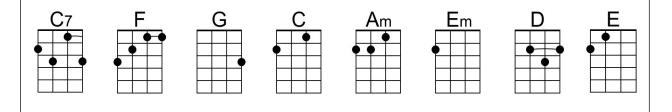




There's A Place (Lennon & McCartney, ca. 1958) (C) There's A Place by The Beatles (1963) (E @ 141)

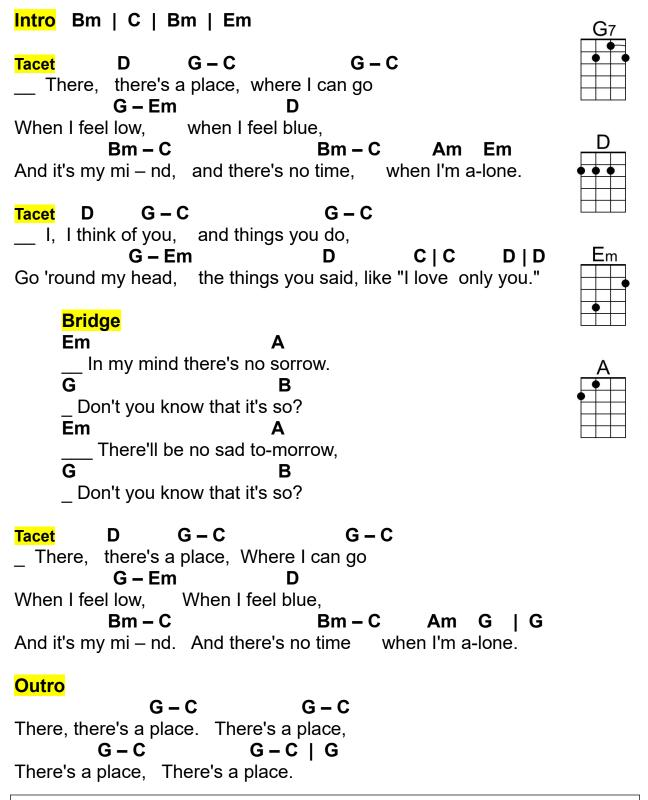
Intro Em | F | Em | Am Tacet G C – F **C** – **F** There, there's a place, where I can go C – Am G When I feel low, when I feel blue, Em – F Em – F Dm Am And it's my mi – nd, and there's no time, when I'm a-lone. **C** – **F** Tacet G C - FI, I think of you, and things you do, C – Am FIF G|G G Am Go 'round my head, the things you said, like "I love only you." Bridge Am D In my mind there's no sorrow. Ε Don't you know that it's so? Am D \_ There'll be no sad to-morrow, С Ε Don't you know that it's so? G C – F **C** – **F** Tacet \_ There, there's a place, where I can go C – Am G When I feel low. When I feel blue. Em – F Em – F Dm C | C And it's my mi – nd. And there's no time when I'm a-lone. **Outro** C – F C - FThere, there's a place. There's a place.  $C - F \mid C$ C – F

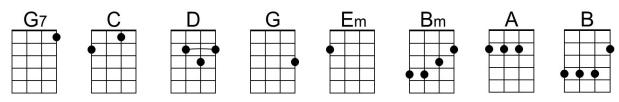
There's a place, There's a place.



There's A Place (Lennon & McCartney, ca. 1958) (G) There's A Place by The Beatles (1963) (E @ 141)

Bm





Love Me Do (Lennon & McCartney, 1962) (C) Love Me Do by The Beatles (C @ 148)

## Intro C | F | C | F | C | F | C | C |

CFCFLove, love me do. You know I love you. I'll always be true.F | FC | F | CSo ple-e-ease [Stop] love me do, whoa, love me do.

CFCFFLove, love me do. You know I love you. I'll always be true.F | FC | F | CSo ple-e-ease [Stop] love me do, whoa, love me do.

## **Bridge**

 $\begin{array}{c|cccc} G & F & Bb & C \\ \mbox{Someone to love, some-body new} \\ G & F & Bb & | & C \downarrow \downarrow \\ \mbox{Someone to love, some-one like you.} \end{array}$ 

CFCFCFLove, love me do. You know I love you. I'll always be true.F | FC | F | C| FSo ple-e-ease [Stop] love me do, whoa, love me do.

## **Optional Harmonica Instrumental**

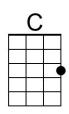
G | G | F | C | G | G | F | C | C | C | C | C |

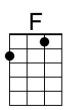
CFCFFLove, love me do. You know I love you. I'll always be true.F | FC | FC | FSo ple-e-ease [Stop] love me do, whoa, love me do.

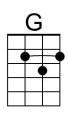
## <mark>Outro</mark>

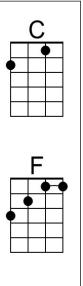
C F C F C

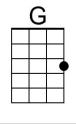
Oh, love me do, yeah, love me do, yeah, love me do.











Love Me Do (Lennon & McCartney, 1962) (G) Love Me Do by The Beatles (C @ 148)

## Intro G | C | G | C | G | C | G | G |

GCGCCLove, love me do. You know I love you. I'll always be true.CCGCCCIGISo ple-e-ease [Stop] love me do, whoa, love me do.

GCGCGCLove, love me do. You know I love you. I'll always be true.CCGCSo ple-e-ease [Stop] love me do, whoa, love me do.

## **Bridge**

GCGCGCLove, love me do. You know I love you. I'll always be true.CCGCCCCGCCSo ple-e-ease [Stop] love me do, whoa, love me do.

## **Optional Harmonica Instrumental**

D | D | C | G | D | D | C | G | G | G | G | G | G |

GCGCGCLove, love me do. You know I love you. I'll always be true.CCGCCSo ple-e-ease [Stop] love me do, whoa, love me do.

## <mark>Outro</mark>

GCGGOh, love me do, yeah, love me do, yeah, love me do.

