# The Beatles Performances in the United States February, 1964

It was February, 1964, when The Beatles first appeared live on television in the United States. On consecutive Sundays, the group appeared on the Ed Sullivan Show (Feb. 9, 16, and 23). And after their first appearance on US television, they performed three concerts. The first concert was at Washington Coliseum on Feb. 11, and the second two concerts were at Carnegie Hall on Feb. 12. The Beatles landed at New York's JFK Airport on Feb. 7, two days before their first appearance, and, it is said, music in America was never the same.

ne of the biggest events in US television history occurred on February 9, 1964 when host Ed Sullivan welcomed the Beatles on his Sunday evening variety show for their first of three scheduled performances. It is estimated that 73.7 million people in over 23 million homes tuned in to watch the show – more than 45% of American households. The appearance set a new record for television viewing figures capturing a 60% share, meaning that 60% of the television's turned on were tuned in to Ed Sullivan and The Beatles. The Beatles sang two sets.

Set 1	Set 2
1. All My Loving"	4. "I Saw Her Standing There"
2. "Till There Was You"	5. "I Want to Hold Your Hand"
3. "She Loves You"	

As big as it was, this was not the first time the Beatles had been mentioned on American television. In the previous months, the Beatles had been the subject of news stories on American TV as their fame in the UK and Europe soared. And, on January 3, footage of the Beatles performing a concert in Bournemouth, England was shown on the late night Jack Paar Show. Nor was this the first visit by any member of the Beatles to America. The previous September, George Harrison traveled to Benton, Ill., to visit his sister, Louise Caldwell.

On **February 11<sup>th</sup>**, two days after appearing on the Sullivan show, the group gave a concert at the Washington Coliseum before 8,092 fans. The next day, **February 12<sup>th</sup>**, they traveled to New York to give two concerts at the Carnegie Hall before audiences of 2,900 fans each. The set list for all three concerts was identical. Eight of the songs were written by The Beatles and four of the songs were covers.

- 1. Roll Over Beethoven (Chuck Berry)
- 2. From Me to You
- 3. I Saw Her Standing There
- 4. This Boy
- 5. All My Loving
- 6. I Wanna Be Your Man

- 7. Please Please Me
- 8. Till There Was You (Meredith Willson)
- 9. She Loves You
- 10. I Want to Hold Your Hand
- 11. Twist and Shout (The Top Notes)
- 12. Long Tall Sally (Little Richard)

On **February 16<sup>th</sup>**, the Beatles made their second televised appearance on "The Ed Sullivan Show," playing for an audience of about 70 million people, 40% of the American population. This appearance was broadcast from The Deauville Hotel in Miami Beach, Florida. Again, they performed two sets.

Set 1	Set 2
1. "She Loves You"	4. "I Saw Her Standing There"
2. "This Boy"	5. "From Me to You"
3. "All My Loving"	6. "I Want to Hold Your Hand"

Finally, a week later on **February 23<sup>rd</sup>**, the quartet made their third scheduled appearance on the Ed Sullivan show, a three-song set taped on Feb. 9, the day of their first appearance on the Sullivan TV show. On this show, The Beatles sang

- 1. "Twist and Shout"
- 2. "Please Please Me"
- 3. "I Want to Hold Your Hand"

They would have four more #1 hits during 1964 including:

- "Can't Buy Me Love" (five weeks, April 4 May 2)
- "Love Me Do" (May 30)
- "A Hard Day's Night" (two weeks, August 1 & August 8)
- "I Feel Fine" (December 26)

One other song by Paul McCartney would reach #1 in the US during 1964: Peter and Gordon's "A World Without Love" (June 27)

A year and a half later, on **September 12th, 1965**, The Beatles made their fourth and final appearance on the Ed Sullivan Show. They played

Set 1	Set 2
1. "I Feel Fine"	4. "Ticket to Ride"
2. "I'm Down"	5. "Yesterday"
3. "Act Naturally"	6. "Help!"

This performance was taped in New York on August 14th, 1965, just one day before the Beatles kicked off their North American Tour with a concert at Shea Stadium that set the attendance record for an outdoor show at the time.

These four historic Beatles performances on The Ed Sullivan Show featured 20 Beatles songs—seven of which became Number One hits. Cumulatively, the four shows attracted an audience of a 250 *million* people. In terms of percentage of America's population, the first two shows remain the highest viewed regularly scheduled television programs of all time.

#### Sources:

- <u>Relive The Beatles iconic debut on The Ed Sullivan Show in 1964</u>, Far Out Magazine
- By The Numbers The Beatles On 'The Ed Sullivan Show', WROR
- <u>The Beatles on 'The Ed Sullivan Show'</u>, US News and World Report
- <u>The Beatles</u>, The Ed Sullivan Show web page

#### **Related Articles at EdSullivan.com included**

- The Beatles In America
- <u>Revolution: A Beatles Bio</u>
- <u>The Beatles on the Ed Sullivan Show Emmys Tribute</u>
- The Beatles Before and After the Ed Sullivan Show
- Beatlemania & The Ed Sullivan Show The Beatles in 1964

# **Table of Contents**

# Songs Performed by The Beatles in the US in February, 1964

All My Loving (C F G)	5
From Me to You (C F G)	8
I Saw Her Standing There (C F G)	11
I Wanna Be Your Man (C F G)	14
I Want to Hold Your Hand (C F G)	17
Long Tall Sally (Little Richard cover) (C F G)	20
Please Please Me (C F G)	23
Roll Over Beethoven (Chuck Berry cover) (C D G)	26
She Loves You (C F G)	29
This Boy (C D G)	32
Till There Was You (Meredith Willson cover) (C F G) (Two Pages)	35
Twist and Shout (The Top Notes cover) (C D G)	41

# **Display Edition of February 2, 2022**

# All My Loving (Paul McCartney & John Lennon, 1963) (C) All My Loving by The Beatles (1963) (E @ 156)

# Intro (Single Strum) C

**(F)** (C) Dm **G7** С Am 1. Close your eyes and I'll kiss you, to-morrow I'll miss you F Dm **Bb** | **G**7 Remember I'll always be true. Dm **G7** Am С And then while I'm a-way, I'll write home every day F **G7** С And I'll send all my loving to you.

С Dm **G7** Am 2. I'll pre-tend that I'm kissing, the lips I am missing, F Dm Bb | G7 And hope that my dreams will come true. Dm **G7** С Am And then while I'm a-way, I'll write home every day F **G7** С And I'll send all my loving to you.

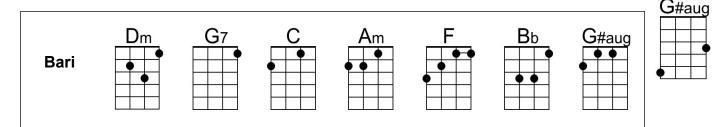
# **Bridge**

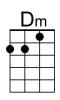
Am G#augC | CAll my loving, I will send to you.Am G#augC | CAll my loving, darling I'll be true.

# Repeat Verse 1. Repeat Bridge.

# **Outro**

AmCAll my loving . . . All my loving, OoooooAmCAll my loving, I will send to you.

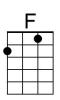














# All My Loving (Paul McCartney & John Lennon, 1963) (F) All My Loving by The Beatles (1963) (E @ 156)

# Intro (Single Strum) F

(Bb) (F) Gm **C7** F Dm 1. Close your eyes and I'll kiss you, to-morrow I'll miss you Bb Gm Eb | C7 Remember I'll always be true. Gm **C7** Dm F And then while I'm a-way, I'll write home every day | F Bb **C7** F And I'll send all my loving to you.

**C7** Gm F Dm 2. I'll pre-tend that I'm kissing, the lips I am missing, Gm Bb Eb | C7 And hope that my dreams will come true. Gm **C7** F Dm And then while I'm a-way, I'll write home every day Bb **C7** F | F And I'll send all my loving to you.

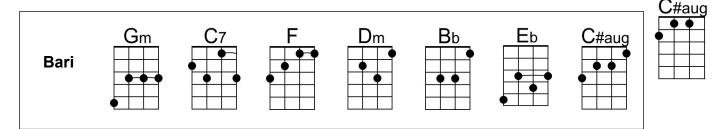
# **Bridge**

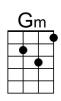
Dm C#augF | FAll my loving, I will send to you.Dm C#augF | FAll my loving, darling I'll be true.

# Repeat Verse 1. Repeat Bridge.

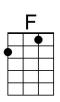
# **Outro**

DmFAll my loving . . . All my loving, OoooooDmFAll my loving, I will send to you.













	E۲	C
1		•
2		

# All My Loving (Paul McCartney & John Lennon, 1963) (G) All My Loving by The Beatles (1963) (E @ 156)

# Intro (Single Strum) G

(C) (G) Am **D7** G Em 1. Close your eyes and I'll kiss you, to-morrow I'll miss you F | D7 С Am Remember I'll always be true. Am **D7** Em G And then while I'm a-way, I'll write home every day **D7** С G | G And I'll send all my loving to you.

**D7** G Am Em 2. I'll pre-tend that I'm kissing, the lips I am missing, Am С F | D7 And hope that my dreams will come true. Am **D7** G Em And then while I'm a-way, I'll write home every day С **D7** | G G And I'll send all my loving to you.

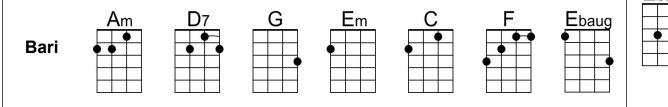
# **Bridge**

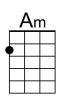
Em EbaugG | GAll my loving, I will send to you.Em EbaugG | GAll my loving, darling I'll be true.

# Repeat Verse 1. Repeat Bridge.

# **Outro**

EmGAll my loving . . . All my loving, OoooooEmGAll my loving, I will send to you.















E	ba	ug	١
		•	

# From Me To You (Lennon & McCartney) (C)

From Me To You by The Beatles (1963) (C @ 136)

From Me To You by The Beatles (Live at Washington Colosseum, Feb. 11, 1964)

<ol> <li>If there's anything that you want. If there's anything I can do.</li> <li>F7 Am C G7 C</li> <li>Just call on me, and I'll send it along, with love from me to you.</li> <li>C Am C G7</li> <li>I got everything that you want, like a heart that's oh so true.</li> <li>F7 Am C G7 C</li> </ol>	Intro C (Single Strum C	l) Am	С	Am
<ol> <li>If there's anything that you want. If there's anything I can do.</li> <li>F7 Am C G7 C</li> <li>Just call on me, and I'll send it along, with love from me to you.</li> <li>C Am C G7</li> <li>I got everything that you want, like a heart that's oh so true.</li> <li>F7 Am C G7 C</li> </ol>	Da-da da da-da d	un dun da. D	a-da da da-o	la dun dun da.
F7AmCG7CJust call on me, and I'll send it along, with love from me to you.CAmCG72. I got everything that you want, like a heart that's oh so true.F7AmCG7CCG7C	С	Am	С	G7
Just call on me, and I'll send it along, with love from me to you. C Am C G7 2. I got everything that you want, like a heart that's oh so true. F7 Am C G7 C (	<ol> <li>If there's anything that</li> </ol>	at you want. If t	here's anythi	ng I can do.
CAmCG72. I got everything that you want, like a heart that's oh so true.F7AmCG7C	F7	Am	С	G7 C
2. I got everything that you want, like a heart that's oh so true. F7 Am C G7 C (	Just call on me, and I'll	send it along, v	vith love from	n me to you.
F7 Am C G7 C (	С	Am	С	G7
F7 Am C G7 C (		iou wont like c	heart that's	oh so true
•	<ol><li>I got everything that y</li></ol>	you want, like a	i noure anore	
Just call on me, and I'll send it along, with love from me to you.	· · · ·	_	C	G7 C (C7)
	F7	Am	С	G7 C (C7

GmC7F(C7)(F)I got arms that long to hold you, and keep you by my side.D7GGaugI got lips that long to kiss you, and keep you satis-fied, ooo.

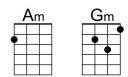
Repeat Verse 1

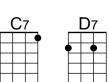
(Instrumental with echo) C Am If there's anything that you want (from me) C G7 If there's anything I can do (to you) (Vocal) F7 Am C G7 C (C7) Just call on me, and I'll send it along with love from me to you


# Bridge. Repeat Verse 1.

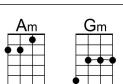
# <mark>Outro</mark>

**G7** С Am С If there's anything that you want. If there's anything I can do. **F7** Am **G7** Am Just call on me, and I'll send it along, with love from me to you. Am/M7 Am С Am To you! To you! (Da-da daa da-da dun dun daa.) To you!











Am/M7	

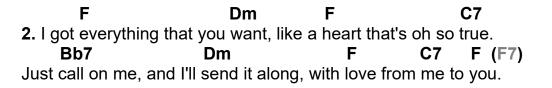
# From Me To You (Lennon & McCartney) (F)

From Me To You by The Beatles (1963) (C @ 136)

From Me To You by The Beatles (Live at Washington Colosseum, Feb. 11, 1964)

Intro F ( <mark>Single Strum</mark> )			
F	Dm	F	Dm
Da-da da da-da dur	n dun da.	Da-da da da-da	dun dun da.

F Dm F **C7 1.** If there's anything that you want. If there's anything I can do. F - C7 Bb7 Dm F **C7** Just call on me, and I'll send it along, with love from me to you.



# **Bridge**

Cm **F7** Bb (F7) **(Bb)** I got arms that long to hold you, and keep you by my side. Caug **G7** I got lips that long to kiss you, and keep you satis-fied, ooo.

**Repeat Verse 1** 

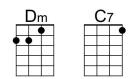
# (Instrumental with echo)


F Dm If there's anything that you want (from me) **C7** If there's anything I can do (to you) (Vocal) Bb7 F Dm **C7** F (F7) Just call on me, and I'll send it along with love from me to you


# Bridge. Repeat Verse 1.

# **Outro**

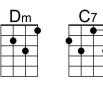
F Dm **C7** F If there's anything that you want. If there's anything I can do. Bb Dm **C7** Dm Just call on me, and I'll send it along, with love from me to you. Dm/M7 Dm Dm F To you! To you! To you! (Da-da daa da-da dun dun daa.)







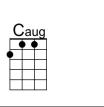












# Page 9

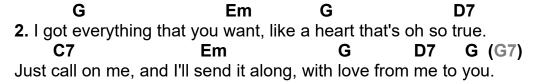
# From Me To You (Lennon & McCartney) (G)

From Me To You by The Beatles (1963) (C @ 136)

From Me To You by The Beatles (Live at Washington Colosseum, Feb. 11, 1964)

<mark>Intro</mark>	G ( <mark>Single Str</mark>	<mark>um</mark> )		
	G	Em	G	Em
	Da-da da da-d	a dun dun da.	Da-da da da-o	la dun dun da.
	G	Em	G	D7
<mark>1.</mark> If th	nere's anything	that you want. If	f there's anythi	ng I can do.
(	C7	Em	G	D7 G - D7
1 1		1011 1 1 1 1	· · · · · · · · · · · · · · · · · · ·	1

Just call on me, and I'll send it along, with love from me to you.



#### **Bridge**

Dm	G7	С	(G7) (C	)
I got arms that lo	ong to hold you,	and keep	you by my si	de.
A7		D	Daug	
I got lips that lon	g to kiss you, ar	nd keep yo	ou satis-fied,	000.

# **Repeat Verse 1**

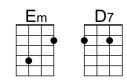
#### (Instrumental with echo) G

Em If there's anything that you want (from me) G **D7** If there's anything I can do (to you) (Vocal) G **C7** Em **D7** (G7) G Just call on me, and I'll send it along with love from me to you.


# Bridge. Repeat Verse 1.


# **Outro**

G		Em	ı G	l	D7
If there's an	ything tha	t you war	nt. If there's any	thing I can o	do.
С		Em	G	D7	Em
Just call on	me, and I'	ll send it	along, with love	e from me to	you.
Em/M7	G	Em	G		Em
To you!	To you!	To you!	(Da-da daa da	-da dun dun	daa.)

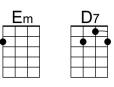


G - D7



















# Page 10

# I Saw Her Standing There (John Lennon & Paul McCartney, 1963) (C) <u>I Saw Her Standing There</u> by The Beatles (E @ 160)

I Saw Her Standing There by The Beatles (The Ed Sullivan Show, Feb. 9, 1964)

# Intro (Spoken) "1 2 3 4" (Then) C (4 measures)

CF71. Well she was just seventeen, you know what I mean,<br/>CG | G7And the way she looked was way beyond com-pare.<br/>CCCC7FAbSo how could I dance with an-other, ooooh<br/>CG7CG7CCG7CICSo how could I dance with an-other, ooooh<br/>CCG7CCICCCICICSo how could I dance with an-other, ooooh<br/>CCIC

**F7** С 2. Well she looked at me, and I, I could see, G | G7 С That be-fore too long, I'd fall in love with her. F Ab С **C7** She wouldn't dance with an-other, ooooh **G7** С С When I saw her standing there.

#### **Bridge**

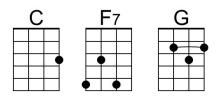
F7 Well my heart went boom when I crossed that room G7 | G7 | F7 And I held her hand in mine.


#### С

3. Whoa we danced through the night **F7** And we held each other tight G | G7 С And be-fore too long I fell in love with her. F Ab С **C7** Now I'll never dance with an-other, ooooh С **G7** С | C7 When I saw her standing there. Repeat from Bridge

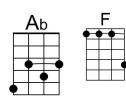
#### <mark>Outro</mark>

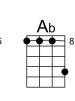
CG7COh, since I saw her standing there.CG7F7F7C ↓Yeah well, since I saw her standing there.(Hold)

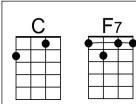


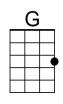




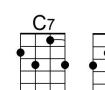
















# I Saw Her Standing There (John Lennon & Paul McCartney, 1963) (F) <u>I Saw Her Standing There</u> by The Beatles (E @ 160)

I Saw Her Standing There by The Beatles (The Ed Sullivan Show, Feb. 9, 1964)

# Intro (Spoken) "1 2 3 4" (Then) F (4 measures)

FBb71. Well she was just seventeen, you know what I mean,<br/>FFCAnd the way she looked was way beyond com-pare.<br/>FFF7BbDbSo how could I dance with an-other, ooooh<br/>FFC7FFVhen I saw her standing there.

FBb72. Well she looked at me, and I, I could see,<br/>FFC | C7That be-fore too long, I'd fall in love with her.FF7BbDbShe wouldn't dance with an-other, ooooh<br/>FFC7FFWhen I saw her standing there.

# **Bridge**

Bb7

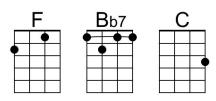
Well my heart went boom when I crossed that room **C7** | **C7** | **Bb7** And I held her hand in mine.

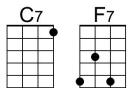
# F

3. Whoa we danced through the night Bb7 And we held each other tight C | C7 F And be-fore too long I fell in love with her. F **F7** Bb Db Now I'll never dance with an-other, oooh F F | F7 **C7** When I saw her standing there. **Repeat from Bridge** 

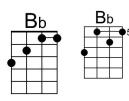
# <mark>Outro</mark>

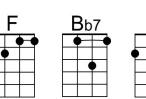
FC7FOh, since I saw her standing there.FC7FC7Bb7 | Bb7 | F↓Yeah well, since I saw her standing there.(Hold)









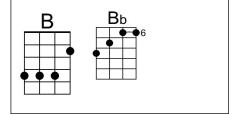












# I Saw Her Standing There (John Lennon & Paul McCartney, 1963) (G) <u>I Saw Her Standing There</u> by The Beatles (E @ 160)

I Saw Her Standing There by The Beatles (The Ed Sullivan Show, Feb. 9, 1964)

# Intro (Spoken) "1 2 3 4" (Then) G (4 measures)

GC71. Well she was just seventeen, you know what I mean,<br/>GD | D7And the way she looked was way beyond com-pare.<br/>GG7CGG7CEbSo how could I dance with an-other, ooooh<br/>GD7GGWhen I saw her standing there.G7C

**C7** G 2. Well she looked at me, and I, I could see, D | D7 G That be-fore too long, I'd fall in love with her. **G7** G С Eb She wouldn't dance with an-other, ooooh G **D7** G | G When I saw her standing there.

# **Bridge**

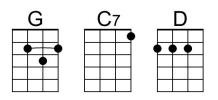
C7 Well my heart went boom when I crossed that room D7 | D7 | C7 And I held her hand in mine.


# G

3. Whoa we danced through the night **C7** And we held each other tight D | D7 G And be-fore too long I fell in love with her. **G7** Eb G С Now I'll never dance with an-other, oooh G **D7** G | G7 When I saw her standing there. Repeat from Bridge

#### <mark>Outro</mark>

GD7GOh, since I saw her standing there.GD7C7 | C7 | G ↓Yeah well, since I saw her standing there.(Hold)



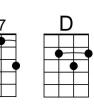






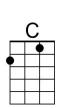
G

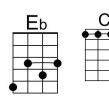












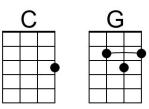


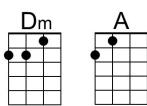


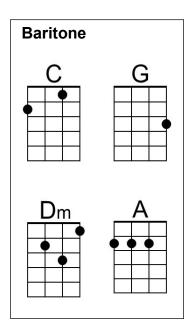
I Wanna Be Your Man (Paul McCartney & John Lennon) (C) I Wanna Be Your Man by The Beatles (E)

# Intro (Single Strum) C

C I wanna be your lover, baby, I wanna be your man. C I wanna be your lover, baby, I wanna be your man. C Love you like no other, baby, like no other can. C Love you like no other, baby, like no other can.







Chorus NC Dm – G I wanna be your man C – A I wanna be your man Dm – G I wanna be your man, C I wanna be your man.

# <u>C</u>

Tell me that you love me, baby, let me understand. C G C Tell me that you love me, baby, I wanna be your man. C I wanna be your lover, baby, I wanna be your man. C G C I wanna be your lover, baby, I wanna be your man. Chorus

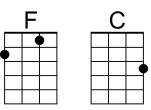
# **Repeat Verse 1 and Chorus**

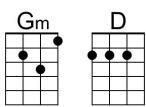
Outro C I wanna be your man. I wanna be your man. C I wanna be your man. I wanna be your man.

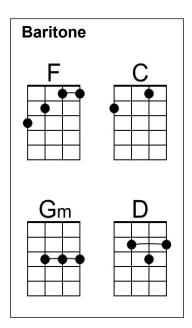
I Wanna Be Your Man (Paul McCartney & John Lennon) (F) I Wanna Be Your Man by The Beatles (E)

# Intro (Single Strum) F

FI wanna be your lover, baby, I wanna be your man.FI wanna be your lover, baby, I wanna be your man.FLove you like no other, baby, like no other can.FLove you like no other, baby, like no other can.FLove you like no other, baby, like no other can.







Chorus MC Gm – C I wanna be your man F – D I wanna be your man Gm – C I wanna be your man, F I wanna be your man.

# F

Tell me that you love me, baby, let me understand. F C F Tell me that you love me, baby, I wanna be your man. F I wanna be your lover, baby, I wanna be your man. F C F I wanna be your lover, baby, I wanna be your man. Chorus

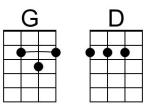
# **Repeat Verse 1 and Chorus**

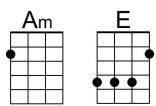
Outro F I wanna be your man. I wanna be your man. F I wanna be your man. I wanna be your man.

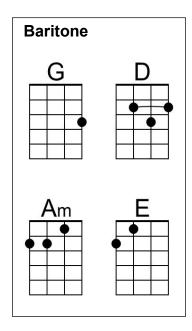
I Wanna Be Your Man (Paul McCartney & John Lennon) (G) I Wanna Be Your Man by The Beatles (E)

# Intro (Single Strum) G

G I wanna be your lover, baby, I wanna be your man. G I wanna be your lover, baby, I wanna be your man. G Love you like no other, baby, like no other can. G Love you like no other, baby, like no other can.







Chorus NC Am – D I wanna be your man G – E I wanna be your man Am – D I wanna be your man, G I wanna be your man.

# G

Tell me that you love me, baby, let me understand. **G D G**Tell me that you love me, baby, I wanna be your man. **G**I wanna be your lover, baby, I wanna be your man. **G D G**I wanna be your lover, baby, I wanna be your man. **Chorus** 

# **Repeat Verse 1 and Chorus**

Outro G I wanna be your man. I wanna be your man. G I wanna be your man. I wanna be your man.

# I Want To Hold Your Hand (C)

Lennon-McCartney, 1963 – <u>I Want To Hold Your Hand</u> by The Beatles (G @ 131) <u>I Want To Hold Your Hand</u> by The Beatles, The Ed Sullivan Show, Feb. 9, 1964

<mark>Intro</mark> F↓ F↓ G | . F↓ F↓ G | . F↓ F↓ G | G | G7

**G7 E7 G7** С Am Oh yeah I'll . tell you something, I think you'll under-stand. **G7** Am С **E7** When I. say that something, I want to hold your hand. F **G7** С Am I want to hold your ha-a-a-a-a-and, **G7** С I want to hold your hand.

**Bridge** 


GmCFDmAnd when I touch you I feel happy in-side.GmCFIt's such a feeling that my love,GFGGFGI can't hide, I can't hide, I can't hide.

CG7AmE7Yeah you . got that something, \_\_\_ I think you'll under-stand.CG7AmE7When I . say that something, \_\_\_ I want to hold your hand.

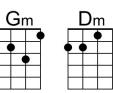
F	G7	С	Am	F	G7	С
<b>1.</b>   wa	int to hold yo	bur ha-	a-a-anc	1 I w	ant to hold yo	our hand.
1					<b>Repeat fro</b>	m Bridge
					- topout no	II Bridge
I						
   F	G7	С	Am	F	G7	E7

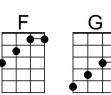
CG7FC\_ I want to hold your ha↓-ha↓-ha↓ha↓-ha↓-ha↓ hand↓

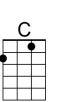
F G



1	Am			E	7	
2						











Gm



# I Want To Hold Your Hand (F)

Lennon-McCartney, 1963 – <u>I Want To Hold Your Hand</u> by The Beatles (G @ 131) <u>I Want To Hold Your Hand</u> by The Beatles, The Ed Sullivan Show, Feb. 9, 1964

Intro  $Bb\downarrow Bb\downarrow C | ... Bb\downarrow Bb\downarrow C | ... Bb\downarrow Bb\downarrow C | C | C7$ 

**C7** F **C7 A7** Dm Oh yeah I'll . tell you something, \_\_\_ I think you'll under-stand. Dm Α7 F **C7** When I. say that something, I want to hold your hand. Bb **C7** F Dm I want to hold your ha-a-a-a-a-and, **C7** Bb F I want to hold your hand.

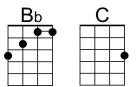
# **Bridge**

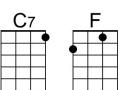
Cm F Bb Gm And when I touch you I feel happy in-side. Cm F Bb It's such a feeling that my love, С Bb С Bb С | C7 I can't hide, I can't hide, I can't hide.

FC7DmA7Yeah you . got that something, \_\_\_ I think you'll under-stand.FC7DmA7When I . say that something, \_\_\_ I want to hold your hand.

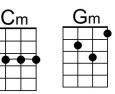
Bb	C7	F	Dm	Bb	C7	F
<b>1.</b> I wan	t to hold yo	our ha-	a-a-ar	nd I wa	ant to hold y	our hand.
					Repeat fro	<mark>om Bridge</mark>

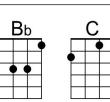
Bb	C7	F	Dm	Bb	C7	A7
<b>2</b> I wan	it to hold y	our ha-	a-a-a	nd I wa	nt to hold yo	our hand.
<b>C</b>	C7	Bb		_	F	
_I want to	o hold you	ır ha↓-h	la↓-ha	↓ ha↓-ha	↓-ha↓ hano	¢





Dm	A7
•	
•	











Cm



# I Want To Hold Your Hand (G)

Lennon-McCartney, 1963 – <u>I Want To Hold Your Hand</u> by The Beatles (G @ 131) <u>I Want To Hold Your Hand</u> by The Beatles, The Ed Sullivan Show, Feb. 9, 1964

**D7 B7 D7** G Em Oh yeah I'll . tell you something, \_\_\_ I think you'll under-stand. **D7** Em **B7** G When I. say that something, I want to hold your hand. С **D7** G Em I want to hold your ha-a-a-a-a-and, **D7** G I want to hold your hand.

GD7EmB7Oh please . say to me,\_\_\_\_\_\_you'll let me be your man.GD7EmB7And please . say to me,\_\_\_\_\_\_you'll let me hold your hand.CD7G - EmOh let me hold your hand,\_\_\_\_\_\_ I want to hold your hand.

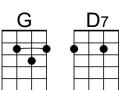
# **Bridge**

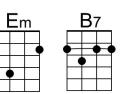
Dm G С Am And when I touch you I feel happy in-side. Dm G С It's such a feeling that my love, D С D С D | D7 I can't hide, I can't hide, I can't hide.

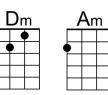
GD7EmB7Yeah you . got that something, \_\_\_ I think you'll under-stand.GD7EmB7When I . say that something, \_\_\_ I want to hold your hand.

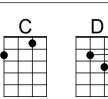
C	D7	G	Em	С	D7	G
<b>1.</b>   war	nt to hold yo	ur ha-a	a-a-ano	d I wa	ant to hold ye	our hand.
					Repeat fro	m Bridge
-						
<b>C</b>	D7	G	Em	С	D7	B7

C D7 C G I want to hold your ha↓-ha↓-ha↓ ha↓-ha↓ hand↓



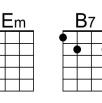


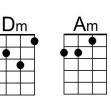












# Long Tall Sally (R. Blackwell, E. Johnson & Little Richard, 1956) (C) Long Tall Sally by The Beatles (1964) (C @ 172)

# <mark>Intro</mark> C ↓

CCI'm gonna tell Aunt Mary 'bout Uncle JohnCCCHe said he had the misery but he got a lot of fun!FCOh, baby, yeah now babyG7F7CWoo-oo-oo baby, some fun tonight, \_ yeah

CCI saw Uncle John with Long Tall Sally<br/>CCCCHe saw Aunt Mary comin' and he ducked back in the alley<br/>FFCOh, baby, yeah now baby<br/>G7G7F7CG7Woo-oo-oo baby, some fun tonig- aahhhh, woo!!!!

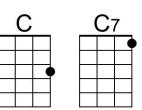
#### **Instrumental Verse**

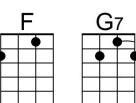
CCWell Long Tall Sally, shes a pretty sweetC7She got everything that Uncle John needFCOh, baby, yeah now babyG7F7CG7F7CWoo-oo-oo baby, some fun tonight, aahhhh- yeah-ah-ah!!!!

#### Instrumental Verse

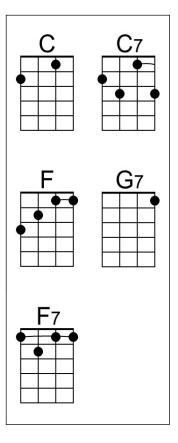
CCC7Well, we'll have some fun tonight. Have some fun tonight, woo!FCFCCEverything's all right! Have some fun tonightG7F7C - G7Have some fun, yeah, yeah, yeah, ahhhhhCCC

 $\begin{array}{ccc} & & C7 \\ \mbox{We're gonna have some fun tonight, have some fun to-night, } \\ F & C \\ \mbox{Everything's all right, have some fun tonight, well} \\ & G7 & Fm & C & -G7 \downarrow \\ \mbox{We'll have some fun, some fun to-night!} \end{array}$ 









# Long Tall Sally (R. Blackwell, E. Johnson & Little Richard, 1956) (F) Long Tall Sally by The Beatles (1964) (C @ 172)

# <mark>Intro</mark> F ↓

FFI'm gonna tell Aunt Mary 'bout Uncle JohnFF7He said he had the misery but he got a lot of fun!BbFOh, baby, yeah now babyC7Bb7FC7Woo-oo-oo baby, some fun tonight, yeah

FFI saw Uncle John with Long Tall SallyFFFHe saw Aunt Mary comin' and he ducked back in the alleyBbBbFOh, baby, yeah now babyC7Bb7FC7Woo-oo-oo baby, some fun tonig- aahhhh, woo!!!!

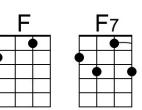
#### **Instrumental Verse**

FFWell Long Tall Sally, shes a pretty sweetF7She got everything that Uncle John needBbFOh, baby, yeah now babyC7Bb7FC7Woo-oo-oo baby, some fun tonight, aahhhh- yeah-ah-ah!!!!

#### **Instrumental Verse**

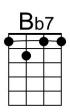
FF7Well, we'll have some fun tonight. Have some fun tonight, woo!BbFEverything's all right! Have some fun tonightC7Bb7F - C7Have some fun, yeah, yeah, ahhhhh

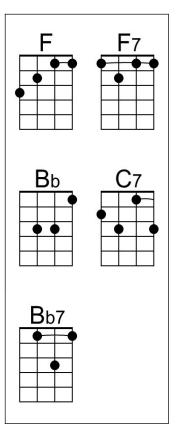
 $\begin{array}{cccc} F & F7 \\ \mbox{We're gonna have some fun tonight, have some fun to-night,} \\ \mbox{Bb} & F \\ \mbox{Everything's all right, have some fun tonight, well} \\ \mbox{C7} & \mbox{Bbm} & \mbox{F} & \mbox{-} \mbox{C7} \downarrow \\ \mbox{We'll have some fun, some fun to-night!} \end{array}$ 











# Long Tall Sally (R. Blackwell, E. Johnson & Little Richard, 1956) (G) Long Tall Sally by The Beatles (1964) (C @ 172)

#### <mark>Intro</mark> G ↓

GGI'm gonna tell Aunt Mary 'bout Uncle JohnGG7He said he had the misery but he got a lot of fun!CGOh, baby, yeah now babyD7C7GD7Woo-oo-oo baby, some fun tonight, \_ yeah

GGI saw Uncle John with Long Tall SallyGGGHe saw Aunt Mary comin' and he ducked back in the alleyCCGOh, baby, yeah now babyD7C7GD7Woo-oo-oo baby, some fun tonig- aahhhh, woo!!!!

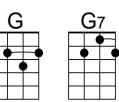
#### **Instrumental Verse**

GGWell Long Tall Sally, shes a pretty sweetG7She got everything that Uncle John needCGOh, baby, yeah now babyD7C7GD7Woo-oo-oo baby, some fun tonight, aahhhh- yeah-ah-ah!!!!

#### Instrumental Verse

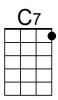
GGG7Well, we'll have some fun tonight. Have some fun tonight, woo!GCGEverything's all right! Have some fun tonightD7C7G - D7Have some fun, yeah, yeah, ahhhhh

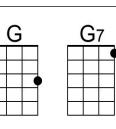
 $\begin{array}{ccc} G & G7 \\ \mbox{We're gonna have some fun tonight, have some fun to-night, } \\ C & G \\ \mbox{Everything's all right, have some fun tonight, well} \\ D7 & Cm & G & - D7 \downarrow \\ \mbox{We'll have some fun, some fun to-night!} \end{array}$ 

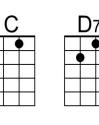


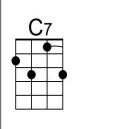












# Please Please Me (Lennon-McCartney, 1963) (C) <u>Please Please Me</u> by The Beatles (1963) (E @ 139) <u>Please Please Me</u> by Paul McCartney (Live, No Date)

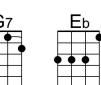
Intro (2x) | C | F G7 | С F C | Eb F G7 Last night I said these words to my girl. С F C | C7 \_ I know you never even try girl. Dm Come on (come on), come on (come on) Am Come on (come on), come on (come on) С F G | F G7 С Please please me, oh yeah, like I please you. С | C F G7 F С You don't need me to show the way love С F C | C7 Why do I always have to say love Dm Come on (*come on*), come on (*come on*) Am Come on (*come on*), come on (*come on*) | F G7 F. С G С Please please me, oh yeah, like I please you. **Bridge** F **G7** I don't want to sound complaining, but you know there's always rain F C CF С In my heart ( in my heart) **G7** I do all the pleasing with you, it's so hard to reason with you F G | F G7 С Oh yeah, why do you make me blue? С FC | Eb FG7 Last night I said these words to my girl. С F C | C7 \_ I know you never even try girl Dm Come on (*come on*), come on (*come on*) Am F Come on (*come on*), come on (*come on*) С Please please me, oh yeah, like I please you F G С

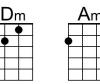
 F
 G
 C

 Oh yeah, like I please you
 F
 G
 C Eb | Ab G7 | C | C

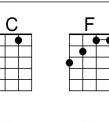
 Oh yeah, like I please you







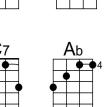
		1	At	5
•				
		(	-	-
	•			



G7

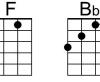


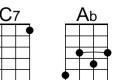




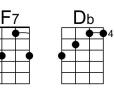
#### Please Please Me (Lennon-McCartney, 1963) (G) Please Please Me by The Beatles (1963) (E @ 139) Please Please Me by Paul McCartney (Live)

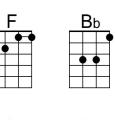
Intro (2x) | C | F G7 | F BbF | Ab Bb C7 Last night I said these words to my girl. F **Bb F** | **F**7 I know you never even try girl. Bb Gm Come on (come on), come on (come on) Dm Bb Come on (come on), come on (come on) F Bb С F | Bb C7 Please please me, oh yeah, like I please you. F Bb F | F Bb C7 You don't need me to show the way love F Bb F | F7 Why do I always have to say love Gm Bb Come on (come on), come on (come on) Dm Bb Come on (*come on*), come on (*come on*) F F | Bb C7 Bb С Please please me, oh yeah, like I please you. **Bridge** Bb **C7** I don't want to sound complaining, but you know there's always rain Bb F F Bb F In my heart ( *in my heart*) Bb **C7** I do all the pleasing with you, it's so hard to reason with you Bb С | Bb C7 F Oh yeah, why do you make me blue? F Bb F | Ab Bb C7 Last night I said these words to my girl. Bb F | F7 I know you never even try girl Bb Gm Come on (*come on*), come on (*come on*) Dm Bb Come on (*come on*), come on (*come on*) F F Bb С Please please me, oh yeah, like I please you Bb С F Oh yeah, like I please you F Ab | Db C7 | F | F Bb С Oh yeah, like I please you.





I.		[	Dr	r
				5



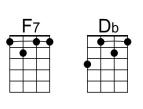


U7

F



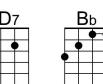




Please Please Me (Lennon-McCartney, 1963) (G) Please Please Me by The Beatles (1963) (E @ 139) <u>Please Please Me</u> by Paul McCartney (Live)

Intro (2x) | G | Bb C7 | C G | Bb C D7 G Last night I said these words to my girl. G C G | G7 I know you never even try girl. Am Come on (come on), come on (come on) Em Come on (come on), come on (come on) | C D7 G С D G Please please me, oh yeah, like I please you. G | G C D7 С G You don't need me to show the way love G С G | G7 Why do I always have to say love Am С Come on (*come on*), come on (*come on*) Em С Come on (*come on*), come on (*come on*) | C D7 G С D G Please please me, oh yeah, like I please you. **Bridge** С D7 I don't want to sound complaining, but you know there's always rain CG GC G In my heart ( in my heart) **D7** I do all the pleasing with you, it's so hard to reason with you С D | C D7 G Oh yeah, why do you make me blue? G C G | Bb C D7 Last night I said these words to my girl. G C G | G7 \_ I know you never even try girl Am Come on (*come on*), come on (*come on*) Em С Come on (*come on*), come on (*come on*) G Please please me, oh yeah, like I please you С D G Oh yeah, like I please you G Bb | Eb D7 | G | G С D Oh yeah, like I please you

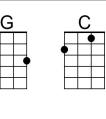




Am



<b>3</b> 7			E	ł	)
•			Γ		
		Ì	•		





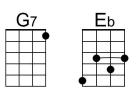
D7

Am

G







# Roll Over Beethoven (Chuck Berry, 1956) (C)

Roll Over Beethoven by Chuck Berry, 1956 (Eb) - Roll Over Beethoven by the Beatles 1963 (D)

Intro | C | F | G7 | C |

CFCI'm gonna write a little letter, gonna mail it to my local D.J.FCFCCYeah an' it's a rockin' little record I want my jockey to play.FG7FG7CG7Roll over Beethoven, I gotta hear it again to-day.

 $\begin{array}{cccc} F & C \\ \mbox{You know, my temperature's risin', the jukebox's blowin' a fuse.} \\ F & C \\ \mbox{My heart's beatin' rhythm and my soul keeps a-singin' the blues.} \\ F & G7 & C \mid G7 \\ \mbox{Roll over Beethoven} and tell Tschaikowsky the news.} \end{array}$ 

#### С

Well, if you feelin' like it, go get your lover, then reel and rock it. F Roll it over and move on up just a trifle further C And reel and rock with it, roll it over, F G7 C | G7 Roll over Beethoven, dig these rhythm and blues.

 $\begin{array}{ccc} & F \\ Well, early in the mornin' I'm a-givin' you a warnin' \\ C \\ Don't you step on my blue suede shoes. \\ F & C \\ Hey diddle diddle, I am playin' my fiddle, ain't got nothin' to lose. \\ F & G7 & C \mid G7 \\ Roll over Beethoven and tell Tschaikowsky the news. \\ C & F & C \\ \end{array}$ 

You know she wiggles like a glow worm, dance like a spinnin' top. F
C
She got a crazy partner, Ya oughta see 'em reel and rock. F
G7
C | G7
Long as she got a dime the music wont never stop.

#### С

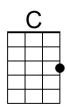
 Roll over Beethoven, roll over Beethoven,

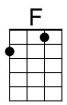
 F
 C

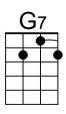
 Roll over Beethoven, roll over Beethoven,

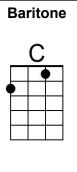
 G7
 C
 F
 G7
 C

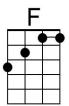
 Roll over Beethoven, dig these rhythm and blues.

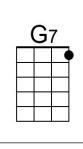










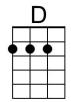


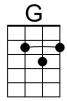
# Roll Over Beethoven (Chuck Berry, 1956) (D)

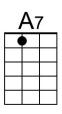
Roll Over Beethoven by Chuck Berry, 1956 (Eb) - Roll Over Beethoven by the Beatles 1963 (D)

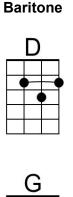
Intro | D | G | A7 | D |

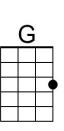
D G D I'm gonna write a little letter, gonna mail it to my local D.J. Yeah an' it's a rockin' little record I want my jockey to play. D | A7 G A7 Roll over Beethoven, I gotta hear it again to-day. D D You know, my temperature's risin', the jukebox's blowin' a fuse. My heart's beatin' rhythm and my soul keeps a-singin' the blues. D | A7 Roll over Beethoven and tell Tschaikowsky the news. D G D I got the rockin' pneumonia, I need a shot of rhythm and blues. I caught the rollin' arthiritis sittin' down at a rhythm re-view. A7 D | A7 Roll over Beethoven they're rockin' in two by two. Well, if you feelin' like it, go get your lover, then reel and rock it. Roll it over and move on up just a trifle further D And reel and rock with it, roll it over, A7 D | A7 Roll over Beethoven, dig these rhythm and blues. D G Well, early in the mornin' I'm a-givin' you a warnin' Don't you step on my blue suede shoes. Hey diddle diddle, I am playin' my fiddle, ain't got nothin' to lose. Δ7 D | A7 Roll over Beethoven and tell Tschaikowsky the news. D G You know she wiggles like a glow worm, dance like a spinnin' top. She got a crazy partner, Ya oughta see 'em reel and rock. **A7** D | A7 Long as she got a dime the music wont never stop.

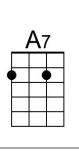












#### D

Roll over Beethoven, roll over Beethoven, G Roll over Beethoven, roll over Beethoven, A7 | G | A7 | D | Roll over Beethoven, dig these rhythm and blues.

# Roll Over Beethoven (Chuck Berry, 1956) (G)

Roll Over Beethoven by Chuck Berry, 1956 (Eb) - Roll Over Beethoven by the Beatles 1963 (D)

Intro | G | C | D7 | G |

 G
 C
 G

 I'm gonna write a little letter, gonna mail it to my local D.J.
 C
 G

 Yeah an' it's a rockin' little record I want my jockey to play.
 C
 D7
 G
 D7

 Roll over Beethoven, I gotta hear it again to-day.
 G
 G
 G

You know, my temperature's risin', the jukebox's blowin' a fuse. C
My heart's beatin' rhythm and my soul keeps a-singin' the blues. C
D7
G | D7
Roll over Beethoven and tell Tschaikowsky the news.

GCGI got the rockin' pneumonia, I need a shot of rhythm and blues.<br/>CGI caught the rollin' arthiritis sittin' down at a rhythm re-view.GCD7G | D7Roll over Beethoven they're rockin' in two by two.

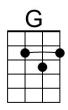
#### G

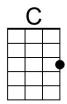
Well, if you feelin' like it, go get your lover, then reel and rock it. C Roll it over and move on up just a trifle further G And reel and rock with it, roll it over, C D7 G | D7 Roll over Beethoven, dig these rhythm and blues.

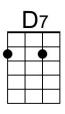
 $\begin{array}{ccc} G & C \\ \mbox{Well, early in the mornin' I'm a-givin' you a warnin'} \\ G \\ \mbox{Don't you step on my blue suede shoes.} \\ C & G \\ \mbox{Hey diddle diddle, I am playin' my fiddle, ain't got nothin' to lose.} \\ C & D7 & G \mid D7 \\ \mbox{Roll over Beethoven} and tell Tschaikowsky the news.} \end{array}$ 

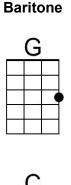
GCGYou know she wiggles like a glow worm, dance like a spinnin' top.GCGShe got a crazy partner, Ya oughta see 'em reel and rock.CD7GID7GLong as she got a dime the music wont never stop.

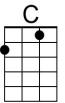
#### G

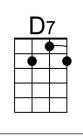













# She Loves You (John Lennon & Paul McCartney, 1963) (C) She Loves You by The Beatles (G @ 150)

**Page 29** 

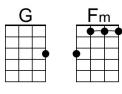
Intro  $C \downarrow C \downarrow$ С Am **D7** Am She loves you, yeah, yeah, yeah. She loves you, yeah, yeah, yeah | C She loves you, yeah, yeah, yeah yeah. С Am7 Em G D7 You think you've lost your love, well, I saw her yester-day Am7 Em It's you she's thinking of, and she told me what to say. She said **Pre-chorus** Em Am7 Am7 (Am7 Abm7 Gm7) С She loves you, and you know that can't be bad. G | G Yes she loves you, and you know you should be glad Am7 Em G G She said you hurt her so, she almost lost her mind Am7 Em С G But now she said she knows, you're not the hurting kind. She said. Pre-chorus 1<sup>st</sup> Chorus С **D7** Am She loves you, yeah, yeah, yeah. She loves you, yeah, yeah, yeah Fm G C | C With a love  $\downarrow$  like  $\downarrow$  that  $\downarrow$  you know you should be glad D7 С Am7 Em G You know it's up to you, I think it's only fair С Am7 Em G Pride can hurt you too, a-pologize to her. Because, **Pre-chorus** 2<sup>nd</sup> Chorus Am7 Em **D7** Am She loves you, yeah, yeah, yeah. She loves you, yeah, yeah, yeah Fm C | Am G With a love  $\downarrow$  like  $\downarrow$  that  $\downarrow$  you know you should be glad. G Outro Fm G С | Am With a love  $\downarrow$  like  $\downarrow$  that  $\downarrow$  you know you should be glad. Fm **G7** C | C With a love  $\downarrow$  like  $\downarrow$  that  $\downarrow$  you know you should be \_ glad. Am

Yeah yeah yeah. Yeah yeah yeah. Yeah!









# She Loves You (John Lennon & Paul McCartney, 1963) (F) She Loves You by The Beatles (G @ 150)

Intro **F**↓ **F**↓ F Dm **G7** Dm She loves you, yeah, yeah, yeah. She loves you, yeah, yeah, yeah Bb IF She loves you, yeah, yeah, yeah yeah. F Dm7 Am С G7 Bь You think you've lost your love, well, I saw her yester-day Dm7 Am С It's you she's thinking of, and she told me what to say. She said **Pre-chorus** Dm7 F Dm7 (Dm7 Dbm7 Cm7) She loves you, and you know that can't be bad. | C Bbm С Yes she loves you, and you know you should be glad Dm7 Am She said you hurt her so, she almost lost her mind Dm7 F Am But now she said she knows, you're not the hurting kind. She said. **Pre-chorus** F Dm 1<sup>st</sup> Chorus **G7** Dm She loves you, yeah, yeah, yeah. She loves you, yeah, yeah, yeah Bbm С F|F With a love  $\downarrow$  like  $\downarrow$  that  $\downarrow$  you know you should be glad. G7 Dm7 Am С You know it's up to you, I think it's only fair F Dm7 Am С Pride can hurt you too, a-pologize to her. Because, **Pre-chorus** 2<sup>nd</sup> Chorus Dm7 **G7** Dm She loves you, yeah, yeah, yeah. She loves you, yeah, yeah, yeah Bbm | Dm F With a love  $\downarrow$  like  $\downarrow$  that  $\downarrow$  you know you should be glad. С Outro С Bbm F | Dm With a love  $\downarrow$  like  $\downarrow$  that  $\downarrow$  you know you should be glad. Bbm **C7** F | F With a love  $\downarrow$  like  $\downarrow$  that  $\downarrow$  you know you should be glad. Dm Bb

Yeah yeah yeah. Yeah yeah yeah. Yeah!

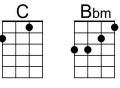


E	<b>B</b> b	m
•		









# She Loves You (John Lennon & Paul McCartney, 1963) (G) She Loves You by The Beatles (G @ 150)

Intro  $\mathbf{G} \downarrow \mathbf{G} \downarrow$ G Em **A7** Em She loves you, yeah, yeah, yeah. She loves you, yeah, yeah, yeah С | G She loves you, yeah, yeah, yeah yeah. G Em7 Bm D Α7 You think you've lost your love, well, I saw her yester-day Em7 Bm It's you she's thinking of, and she told me what to say. She said **Pre-chorus** Em7 Bm Em7 (Em7 Ebm7 Dm7) G She loves you, and you know that can't be bad. D Yes she loves you, and you know you should be glad Em7 Bm  $\square$ She said you hurt her so, she almost lost her mind Em7 Bm D G But now she said she knows, you're not the hurting kind. She said, Pre-chorus G Em 1<sup>st</sup> Chorus **A7** Em She loves you, yeah, yeah, yeah. She loves you, yeah, yeah, yeah Cm **G** | **G** D With a love  $\downarrow$  like  $\downarrow$  that  $\downarrow$  you know you should be glad. Α7 G Em7 Bm D You know it's up to you, I think it's only fair G Em7 Bm D Pride can hurt you too, a-pologize to her. Because, **Pre-chorus** 2<sup>nd</sup> Chorus Em7 Bm **A7** Em She loves you, yeah, yeah, yeah. She loves you, yeah, yeah, yeah Cm G | Em With a love  $\downarrow$  like  $\downarrow$  that  $\downarrow$  you know you should be glad. D **C**m Outro Cm D G | Em With a love  $\downarrow$  like  $\downarrow$  that  $\downarrow$  you know you should be glad. Cm **D7**  $G \mid G$ With a love  $\downarrow$  like  $\downarrow$  that  $\downarrow$  you know you should be \_ glad. Em G

Yeah yeah yeah. Yeah yeah yeah. Yeah!



# This Boy (Ringo's Theme) (John Lennon & Paul McCartney) (C) This Boy by The Beatles (1963) (D)

Intro (three strums): C<sup>1</sup> Gsus4 C<sup>1</sup> | C<sup>2</sup> Am | Dm7 G7 | (<mark>2x</mark>)

С Am Dm7 G7 C - Am That boy \_\_\_\_ took my love a-way. Dm7 G7 C - Am Though he'll regret it some-day, C Am | Dm7 G | Dm7 G But this boy, wants you back a-gain.


С Am Dm7 G7 C - Am That boy \_\_\_\_\_ isn't good for you. Dm7 G7 C - Am Though he may want you, too, Dm7 G C | C7 This boy, wants you back a-gain.

#### **Bridge**

Ε F Oh, and this boy would be happy Am **C7** Just to love you, but oh my-y-y-y F D That boy won't be happy G 'Til he's seen you cry-y-y.

C - Am С Am Dm7 G7 This boy wouldn't mind the pain, **G7** C - Am Dm7 Would always feel the same, F G7 C Am | Dm7 G7 | If this boy, gets you back a-gain.

С - Am | Dm G | C - Am | Dm G | This boy. This boy. - Am | F G | C С This boy.



Dm7



4/4 – 110 BPM







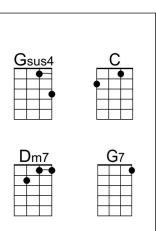
Bari

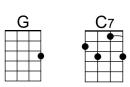
۱m

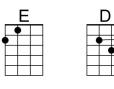












The 1<sup>st</sup> form of the C listed is only played in the Introduction; thereafter, use the 2<sup>nd</sup> form.

#### This Boy (Ringo's Theme) (John Lennon & Paul McCartney) (D) This Boy by The Beatles (1963) (D)

Intro (three strums): D<sup>1</sup> Asus4 D<sup>1</sup> | D<sup>2</sup> Bm | Em7 A7 | (2x)

Bm Em7 D - Bm A7 D That boy took my love a-way. Em7 A7 D - Bm Though he'll regret it some-day, Em7 D Bm | Em7 A | Α But this boy, wants you back a-gain.

Bm Em7 A7 D D - Bm That boy \_\_\_\_\_ isn't good for you. Em7 A7 D - Bm Though he may want you, too, Em7 Α D | D7 This boy, wants you back a-gain.

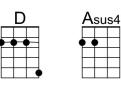
#### **Bridge**

F# G Oh, and this boy would be happy **D7** Bm Just to love you, but oh my-y-y-y G E That boy won't be happy Α 'Til he's seen you cry-y-y.

Bm Em7 A7 D - Bm D This boy \_\_\_\_ wouldn't mind the pain, Em7 A7 D - Bm Would always feel the same, **A**7 G D Bm | Em7 A7 | If this boy, gets you back a-gain.

- Bm | Em A | D - Bm | Em A | D This boy. This boy. - Bm | G A | D D This boy.

6/8 or 12/8 – 110 BPM









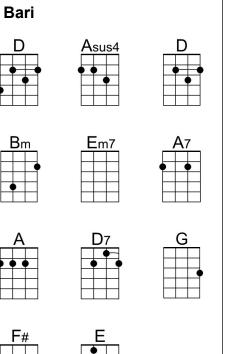


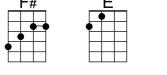






Em7





The 1<sup>st</sup> form of the D listed is only played in the Introduction; thereafter, use the 2<sup>nd</sup> form.

# This Boy (Ringo's Theme) (John Lennon & Paul McCartney) (G) This Boy by The Beatles (1963) (D)

Intro (three strums): G<sup>1</sup> Dsus4 G<sup>1</sup> | G<sup>2</sup> Em | Am7 D7 | (<mark>2x</mark>)

G Em Am7 D7 G - Em That boy took my love a-way. Am7 D7 G - Em Though he'll regret it some-day, G Em | Am7 D | Am7 D But this boy, wants you back a-gain.

G Em Am7 D7 G - Em That boy \_\_\_\_ isn't good for you. Am7 D7 G - Em Though he may want you, too, Am7 D G | G7 This boy, wants you back a-gain.

#### **Bridge**

С В Oh, and this boy would be happy Em **G7** Just to love you, but oh my-y-y-y С That boy won't be happy D 'Til he's seen you cry-y-y.

G - Em G Em Am7 D7 This boy \_\_\_\_ wouldn't mind the pain, **D7** G - Em Am7 Would always feel the same, D7 С G Em | Am7 D7 | If this boy, gets you back a-gain. - Em | Am D | G - Em | Am D | G

This boy. This boy. - Em | C D | G G This boy.



Am7

G7



4/4 – 110 BPM





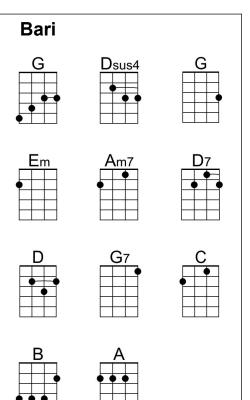












The 1<sup>st</sup> form of the G listed is only played in the Introduction; thereafter, use the 2<sup>nd</sup> form.

Till There Was You (Meredith Willson, 1950) (C) – GCEA From the 1957 Broadway musical & 1962 movie, "The Music Man" <u>Till There Was You</u> by The Beatles (1963) (F @ 122)

Intro C | Ebdim7 | Dm7 | G7

CGdim7DmDm7F- FmThere were bells on a hill,but I never heard them ringingCEbdim7Dm7G7CDm7G7No I never saw them at all,'til there was you.

CGdim7DmDm7F- FmThere were birds in the sky,<br/>Cbut I never saw them winging<br/>Cbut I never saw them winging<br/>CDm7G7CDm7C7No I never<br/>No I never saw<br/>them at all,'til there was you.'til there was you.'til there was you.

# **Bridge**


FFmCA7Then there was music and wonderful roses, they tell me,DmD7GGaugIn sweet fragrant meadows of dawn, . . . and dew.

CGdim7DmDm7F- FmThere was love all a-round,<br/>Cbut I never heard it singing<br/>G7CCEbdim7Dm7G7CNo I never heard it at all'til there was you.

# Instrumental Verse. Repeat from Bridge.

# <mark>Outro</mark>

G7 C Ab | C Cmaj7 ↓ 'Til there was you.



Till There Was You (Meredith Willson, 1950) (C) – DGBE From the 1957 Broadway musical & 1962 movie, "The Music Man" <u>Till There Was You</u> by The Beatles (1963) (F @ 122)

Intro C | Ebdim7 | Dm7 | G7

CGdim7DmDm7F- FmThere were bells on a hill,but I never heard them ringingCEbdim7Dm7G7CDm7G7No I never saw them at all,'til there was you.

CGdim7DmDm7F- FmThere were birds in the sky,<br/>Cbut I never saw them winging<br/>G7CDm7 | C7No I never<br/>No I never<br/>saw<br/>them at all,'til there was you.

#### **Bridge**

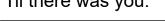
FFmCA7Then there was music and wonderful roses, they tell me,DmD7GGaugIn sweet fragrant meadows of dawn, . . . and dew.


CGdim7DmDm7F-FmThere was love all a-round,<br/>Cbut I never heard it singing<br/>Cbut I never heard it singingCCEbdim7Dm7G7CNo I never heard it at all'til there was you.

# Instrumental Verse. Repeat from Bridge.

#### <mark>Outro</mark>

G7 C Ab | C Cmaj7 ↓ 'Til there was you.





Till There Was You (Meredith Willson, 1950) (F) – GCEA From the 1957 Broadway musical & 1962 movie, "The Music Man" <u>Till There Was You</u> by The Beatles (1963) (F @ 122)

Intro F | Abdim7 | Gm7 | C7

FCdim7GmGm7Bb-BbmThere were bells on a hill,but I never heard them ringingFAbdim7Gm7C7FGm7C7No I neversawthem at all,'til there was you.

FCdim7GmGm7Bb-BbmThere were birds in the sky,<br/>Fbut I never saw them winging<br/>Gm7C7FGm7F7No I never saw them at all,<br/>No I never saw them at all,'til there was you.'til there was you.

#### **Bridge**

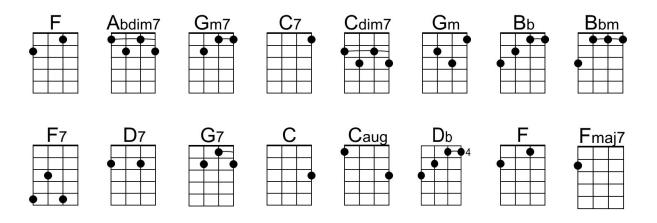
BbBbmFD7Then there was music and wonderful roses, they tell me,GmG7CCaugIn sweet fragrant meadows of dawn, . . . and dew.

FCdim7GmGm7Bb-BbmThere was love all a-round,<br/>Fbut I never heard it singingFAbdim7Gm7C7FNo I never heard it at all'til there was you.

#### Instrumental Verse. Repeat from Bridge.

#### <mark>Outro</mark>

**C7 F Db** | **F Fmaj7** ↓ 'Til there was you.



Till There Was You (Meredith Willson, 1950) (F) – DGBE From the 1957 Broadway musical & 1962 movie, "The Music Man" <u>Till There Was You</u> by The Beatles (1963) (F @ 122)

# Intro F | Abdim7 | Gm7 | C7

FCdim7GmGm7Bb-BbmThere were bells on a hill,but I never heard them ringingFAbdim7Gm7C7FGm7C7No I never saw them at all,'til there was you.

FCdim7GmGm7Bb-BbmThere were birds in the sky,<br/>Fbut I never saw them winging<br/>C7but I never saw them winging<br/>FFGm7FFNo I never<br/>No I never saw<br/>them at all,'til there was you.'til there was you.'til there was you.

#### **Bridge**

BbBbmFD7Then there was music and wonderful roses, they tell me,GmG7CCaugIn sweet fragrant meadows of dawn, . . . and dew.

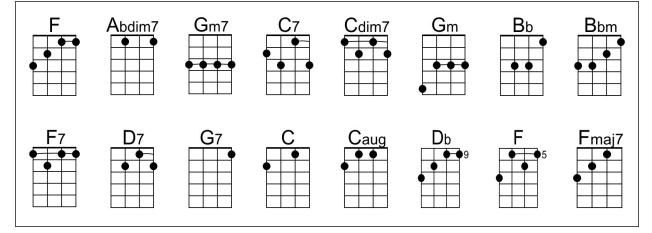
FCdim7GmGm7Bb-BbmThere was love all a-round,<br/>Fbut I never heard it singingFAbdim7Gm7C7FNo I never heard it at all'til there was you.

# Instrumental Verse. Repeat from Bridge.

# <mark>Outro</mark>

C7 F Db | F Fmaj7 ↓

'Til there was you.



Till There Was You (Meredith Willson, 1950) (G) – GCEA From the 1957 Broadway musical & 1962 movie, "The Music Man" <u>Till There Was You</u> by The Beatles (F @ 122)

Intro G | Bbdim7 | Am7 | D7

GDdim7AmAm7C- CmThere were bells on a hill,but I never heard them ringingGBbdim7Am7D7GAm7 | D7No I never saw them at all,'til there was you.

GDdim7Am Am7C- CmThere were birds in the sky,but I never saw them wingingGBbdim7Am7D7GAm7 | G7No I never saw them at all,'til there was you.

# **Bridge**

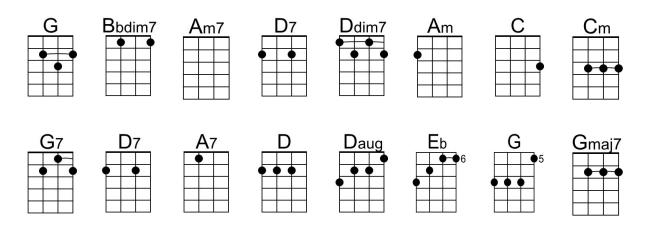
CCmGE7Then there was music and wonderful roses, they tell me,AmA7DDaugIn sweet fragrant meadows of dawn, . . . and dew.

GDdim7AmAm7C-CmThere was love all a-round,<br/>Gbut I never heard it singingGBbdim7Am7D7GNo I never heard it at all'til there was you.

Instrumental Verse. Repeat from Bridge.

# <mark>Outro</mark>

**D7 G Eb** | **G Gmaj7** ↓ 'Til there was you.



Till There Was You (Meredith Willson, 1950) (G) – DGBE From the 1957 Broadway musical & 1962 movie, "The Music Man" <u>Till There Was You</u> by The Beatles (F @ 122)

Intro G | Bbdim7 | Am7 | D7

GDdim7AmAm7C- CmThere were bells on a hill,but I never heard them ringingGBbdim7Am7D7GAm7D7No I never saw them at all,'til there was you.

GDdim7Am Am7C- CmThere were birds in the sky,but I never saw them wingingGBbdim7Am7D7GAm7 | G7No I never saw them at all,'til there was you.

# **Bridge**

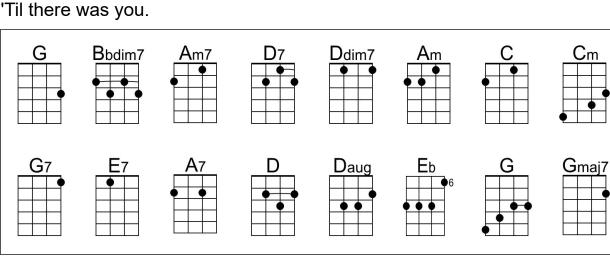
CCmGE7Then there was music and wonderful roses, they tell me,AmA7DDaugIn sweet fragrant meadows of dawn, . . . and dew.

GDdim7AmAm7C-CmThere was love all a-round,<br/>Gbut I never heard it singingGBbdim7Am7D7GNo I never heard it at all'til there was you.

Instrumental Verse. Repeat from Bridge.

# <mark>Outro</mark>

D7 G Eb | G Gmaj7 ↓



# Twist and Shout (Phil Medley and Bert Berns, 1961) (C) <u>Twist and Shout</u> by The Beatles (1963) (D @ 125) <u>Twist & Shout</u> by The Beatles (The Ed Sullivan Show Feb. 23, 1964)

Page 41

Intro G7↓ | C C F G7 | G7 | C C F G7 | G7

CFG7Well shake it up baby now ( shake it up baby )CFG7CFG7G7Twist and shout ( twist and shout )CFG7C'mon c'mon, c'mon, c'mon baby now ( c'mon baby )CFG7C'mon and work it on out ( work it on out oooo)CFG7

CFG7CFG7Well work it on out ( work it on out ). You know you look so good ( look so good )CFG7CFG7You know you got me goin' now ( got me goin' )

CFG7Just like you knew you would ( *like I knew you would oooo* )Refrain One

#### Verse Two

CFG7You know you twist it little girl ( *twist little girl* )CFCFG7You know you twist so fine ( *twist so fine* )CFCFG7C'mon and twist a little closer now ( *twist a little closer* )CCFG7And let me know that you're mine ( *let me know you're mine - oooo* )

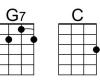
#### Instrumental (4x)

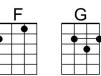
| C \_ C F F G7 \_ G7 G7 F |

CFG7CFG7Well shake it up baby now ( shake it up baby ). Twist and shout (twist and shout)CFG7C'mon c'mon, c'mon, c'mon baby now ( c'mon baby )CFG7C'mon and work it on out ( work it on out oooo). Verse Two

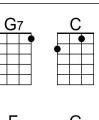
#### Outro (3x)

CFG7Well shake it, shake it, shake it, baby now ( shake it up baby )

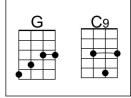












#### Twist and Shout (Phil Medley and Bert Berns, 1961) (D) <u>Twist and Shout</u> by The Beatles (1963) (D @ 125) <u>Twist & Shout</u> by The Beatles (The Ed Sullivan Show Feb. 23, 1964)

Page 42

Intro A7↓ | D D G A7 | A7 | D D G A7 | A7

DGA7DGA7Well work it on out ( work it on out ). You know you look so good ( look so good )DGA7You know you got me goin' now ( got me goin' )

D G A7 Just like you knew you would ( *like I knew you would oooo* ) Refrain One

#### Verse Two

#### Instrumental (4x)

| D \_ D G G A7 \_ A7 A7 G |

A A A A A7 Ahh | ahh | ahh | Oh! Yeah! |

DGA7DGA7Well shake it up baby now ( shake it up baby ). Twist and shout (twist and shout)DGA7C'mon c'mon, c'mon, c'mon baby now ( c'mon baby )DGA7C'mon and work it on out ( work it on out oooo). Verse Two

#### Outro (3x)

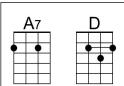
DGA7Well shake it, shake it, shake it, baby now ( shake it up baby )

A A A A7 $\downarrow$  A Bb B C C# D – D9 Ahh ahh ahh | ahh  $\downarrow$   $\downarrow$   $\downarrow$   $\downarrow$   $\downarrow$   $\downarrow$  |  $\downarrow\downarrow\downarrow\downarrow$  (Hold)

<b>A</b> 7	D
•	
+ + + - + + + + + + + + + + + + + + +	











#### Page 43 Twist and Shout (Phil Medley and Bert Berns, 1961) (G) Twist and Shout by The Beatles (1963) (D @ 125) Twist & Shout by The Beatles (The Ed Sullivan Show Feb. 23, 1964) Intro D7 | G G C D7 | D7 | G G C D7 | D7 **Refrain One D7** G С Well shake it up baby now ( shake it up baby ) D7 G Twist and shout (*twist and shout*) **D7** C'mon c'mon, c'mon, c'mon baby now (*c'mon baby*) D7 G С C'mon and work it on out (*work it on out oooo*) D9 G G D7 С **D7** С Well work it on out ( work it on out ). You know you look so good ( look so good ) **D7** G You know you got me goin' now ( got me goin') С **D7** D7 G Just like you knew you would (like I knew you would oooo) Refrain One Verse Two С **D7** G You know you twist it little girl (*twist little girl*) G С **D7** You know you twist so fine (*twist so fine*) **D7** G С C'mon and twist a little closer now (*twist a little closer*) С **D7** And let me know that you're mine ( let me know you're mine - oooo ) Instrumental (4x) | G G C C D7 D7 D7 C | D D D D **D7** | Ahh | ahh | ahh | ahh | Oh! Yeah! | G С **D7** G С **D7** Well shake it up baby now ( shake it up baby ). Twist and shout (twist and shout) **D7** G C'mon c'mon, c'mon, c'mon baby now (*c'mon baby*) С **D7** C'mon and work it on out (work it on out oooo). Verse Two

#### Outro (3x)

G C D7 Well shake it, shake it, shake it, baby now (*shake it up baby*)

**D D D D**7 $\downarrow$  **D D# E F F# G** – **G9** Ahh ahh ahh | ahh  $\downarrow \downarrow \downarrow \downarrow \downarrow \downarrow \downarrow \downarrow$  (Hold)