

 \rightarrow Beta Version 0.40 \leftarrow

Print Edition as of September 8, 2022

73 Songs – 213 Pages

These are songs from both the Tennessee Valley Ukulele Club and the UkeQuestors (including the Zoom sessions) of Huntsville, Ala., the greatest number created by our friend and former leader, Keith Fukumitsu.

A Hard Days Night (C & G)	5	Do You Want To Know A Secret (A D	
A World Without Love (C F G)	7	G)	
Act Naturally (C F G)	10	Don't Pass Me By (C F G)	46
All My Loving (Am Em Dm)	11	Drive My Car (C D G)	49
All Together Now (C)	16	Eight Days a Week (C D G)	52
	17	End of the Line (G) (<i>Two Pages</i>)	56
And I Love Her (Am)	17	Everybody's Trying To Be My Baby (A	60
Bad Boy (C F G)	20	& E)	
Birthday (C F G)	23	For You Blue (C F G)	62
Boys (C F G) (<i>Two Pages</i>)	26	From Me To You (C F G)	65
Can't Buy Me Love (C & G)	32	Golden Slumbers-Carry That Weight-	68
Chains (C F G)	34	The End (Am & Em) (<i>Two Pages</i>)	
Day Tripper (C F G)	37	Good Day Sunshine (F)	72
Dizzy Miss Lizzie (C F G)	40	Hello Goodbye (C G)	74
		Here Comes the Sun (D G)	76

Here There and Everywhere (C)	78	Sgt. Pepper's LHC Band-With A Little	144
l Feel Fine (G)	79	Help (G & E) (<i>Two Pages</i>)	
I Saw Her Standing There (C F G)	80	Sgt. Pepper's Lonely Hearts Club Band (C F G)	
l Wanna Be Your Man (C F G)	83	She Loves You (C F G)	149
I Want To Hold Your Hand (C F G)	86	She's A Woman (A E)	152
l Will (C)	89	Silly Love Songs (C & G)	154
I'll Follow the Sun (C G)	90	Slow Down (C F G)	156
l'm Down (C F G)	92	Something (C & G)	159
In My Life (C G)	95	Tell Me Why (C D G)	161
Let It Be (C)	97	Thank You Girl (C G)	164
Little Child (A E)	98	The Ballad Of John And Yoko (A E)	166
Long Tall Sally (C F G)	100	(Two Pages)	
Love Me Do (C & G)	103	The Long And Winding Road (Am Em)	170
Martha My Dear (C)	105	There's A Place (C & G) – Ver. 1	172
Maxwell's Silver Hammer (C D G)	106	There's A Place (C & G) – Ver. 2	174
No, No Song, The (A C G NN)	109	This Boy (C D G)	176
Nowhere Man (C)	113	Ticket to Ride (C A G) (Two Pages)	180
Ob-La-Di, Ob-La-Da (C F G)	114	Till There Was You (C F G) (Two	188
Octopus' Garden (C D E G)	117	Pages)	
One After 909 (A D) (<i>Two Pages</i>)	122	Twist and Shout (C D G)	194
Penny Lane (D G) (<i>Two Pages</i>)	126	When I'm Sixty-Four (C F G)	197
Please Mr. Postman (A C G)	130	While My Guitar Gently Weeps (Am & Dm)	1200
Please Please Me (C F G)	133	With A Little Help from My Friends (C	204
Rain (C & G)	136	E F G)	
Rock And Roll Music (A E)	138	Yellow Submarine (G & C)	208
Roll Over Beethoven (C D G)	140	Yer Blues (A & E)	210
		You Can't Do That (C & G)	212

"The guitar's all right as a hobby, John, but you'll never make a living at it." – John Lennon's Aunt Mimi (Mary Elizabeth (*nee* Stanley) Smith

February 9, 1964 – The Ed Sullivan Show

T was one of the biggest events in TV history when television host Ed Sullivan welcomed the Beatles on his Sunday evening variety show for their first appearance on American television. It is estimated that 73.7 million people in over 23 million homes tuned in to watch the show – more than 45% of American households. The appearance set a new record for television viewing figures capturing a 60% share, meaning that 60% of the television's turned on were tuned in to Ed Sullivan and The Beatles. The Beatles sang two sets.

<u>Set 1</u>

- "All My Loving"
- "Till There Was You"
- "She Loves You" (this song would become their 2nd Billboard Hot 100 #1 song, March 21 through March 28.)

<u>Set 2</u>

- "I Saw Her Standing There"
- "I Want To Hold Your Hand" (on February 1st this became their first Billboard Hot 100 #1 song. It held that spot for seven consecutive weeks.)

They sang both of their first two Billboard Hot 100 #1 hits on their first appearance. They would make two more appearances on the Ed Sullivan Show in the month of February, the 16th and the 23rd. They would also perform their first live concerts, the first at the Washington Coliseum on Feb. 11, and the second at New York's Carnegie Hall on Feb. 12 (2 shows).

The Beatles & the Hot 100 on April 4, 1964

On this date, songs recorded by the Beatles occupied the top five spots on the Billboard Hot 100, the first time this has ever happened (a record that would stand for xxx years). The top five were:

- 1. Can't Buy Me Love (their 3rd #1 hit)
- 2. Twist And Shout
- 3. She Loves You (their 2nd #1 hit)
- 4. I Want To Hold Your Hand (their 1st #1 hit)
- 5. Please, Please Me

They had seven other songs on the Hot 100 that day, giving them a one week total of 12 songs. The week before, March 28, 1964, the group had 10 songs on the Hot 100. In subsequent weeks, the group would continue their remarkable run of popular music on Billboard's Hot 100:

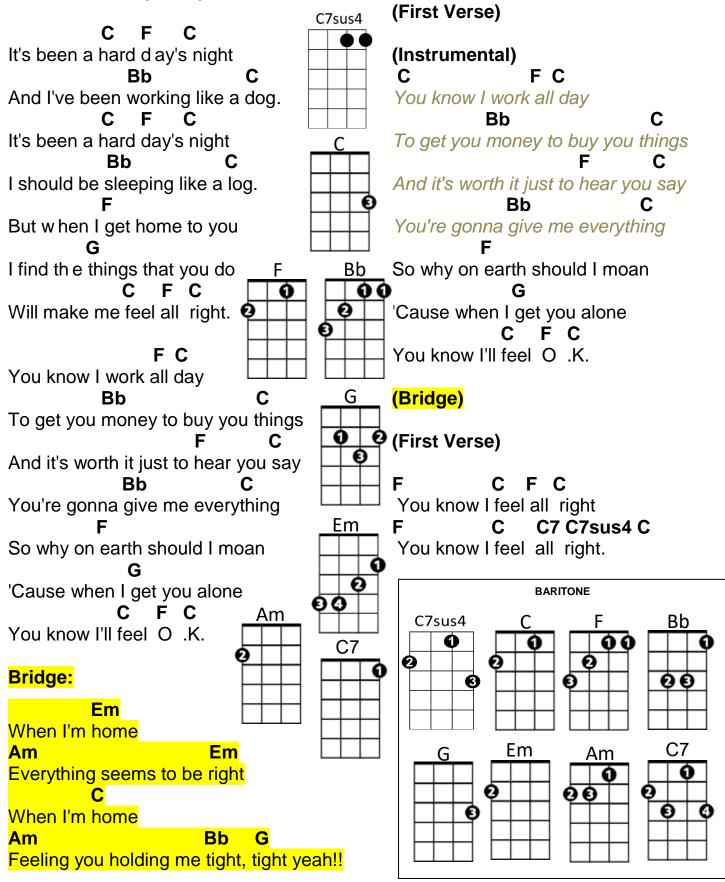
- Week of April 11, 1964: 14 songs, their highest number of songs on the Hot 100 in one week.
- Week of April 18, 1964: 12 songs
- Week of April 25, 1964: 10 songs

In 1964, the Beatles held the #1 slot on the Billboard Hot 100 for 14 consecutive weeks with three #1 hits: "I Want To Hold Your Hand" (7 weeks, February 1 - March 14), "She Loves You" (2 weeks, March 21 & March 28), and "Can't Buy Me Love" (5 weeks, April 4 - May 2). They had three other #1 hits in 1964:

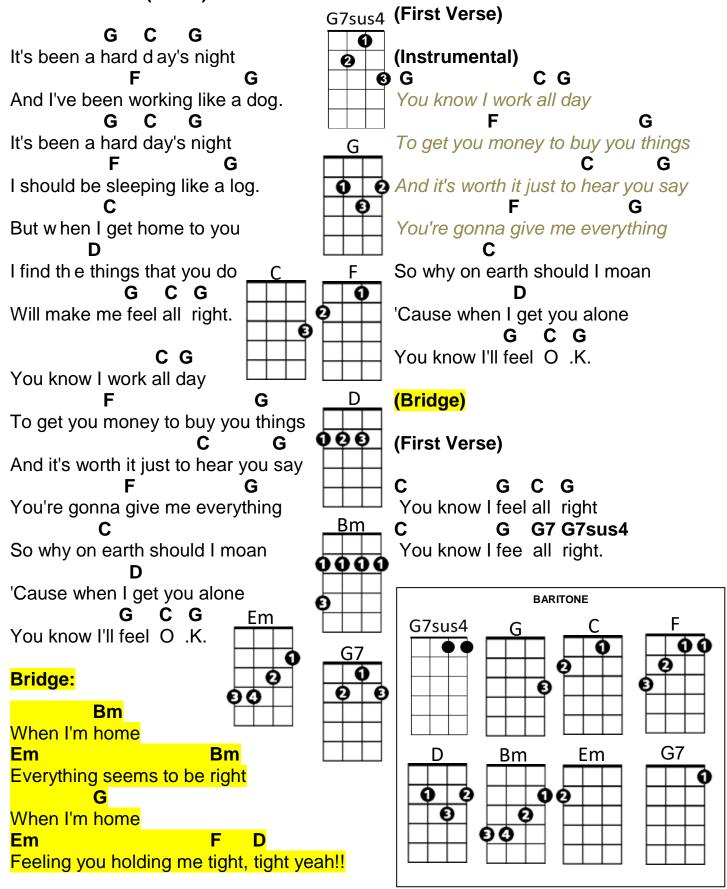
- "Love Me Do" (May 30)
- "A Hard Day's Night" (2 weeks, August 1 & August 8)
- "I Feel Fine" (December 26)

This page is intentionally blank.

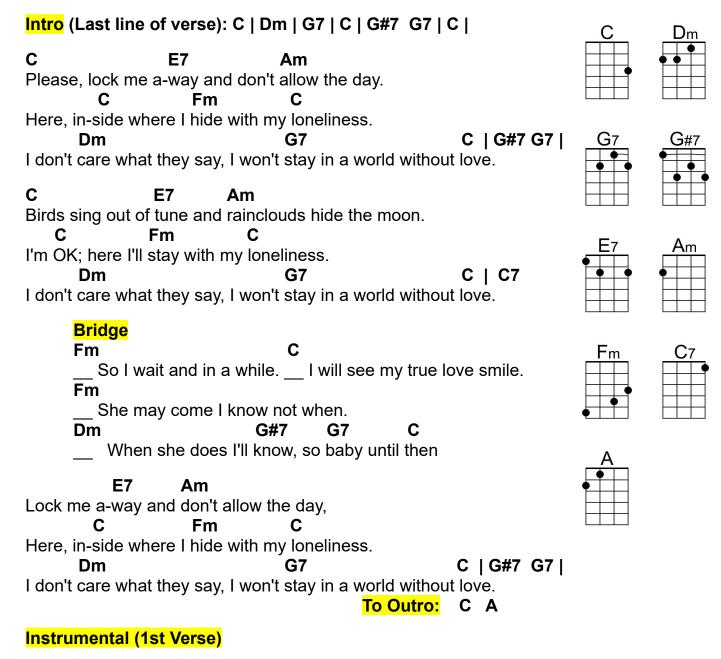
A Hard Day's Night (Lennon/McCartney) Key C Intro: C7sus4 (break)



A Hard Day's Night (Lennon/McCartney) Key G Intro: G7sus4 (break)



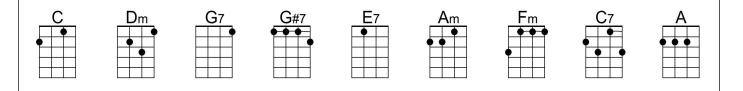
A World Without Love (Paul McCartney, ca. 1958) (C) <u>A World Without Love</u> by Peter And Gordon (1964) (E @ 130)



Repeat From Bridge.

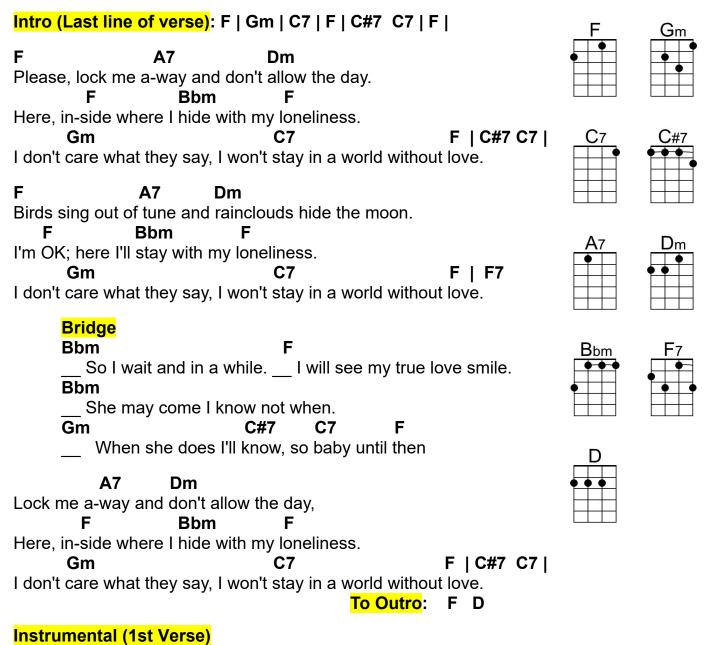
<mark>Outro</mark>

Dm G7 I don't care what they say, I won't stay C A | Dm | G7 | C In a world without love.



A World Without Love (Paul McCartney, ca. 1958) (F)

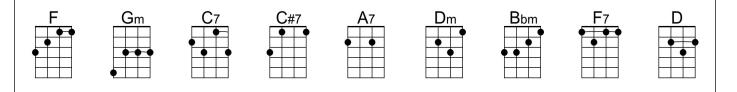
A World Without Love by Peter And Gordon (1964) (E @ 130)



Repeat From Bridge.

<mark>Outro</mark>

GmC7I don't care what they say, I won't stayFD | Gm | C7 | FIn a world without love.

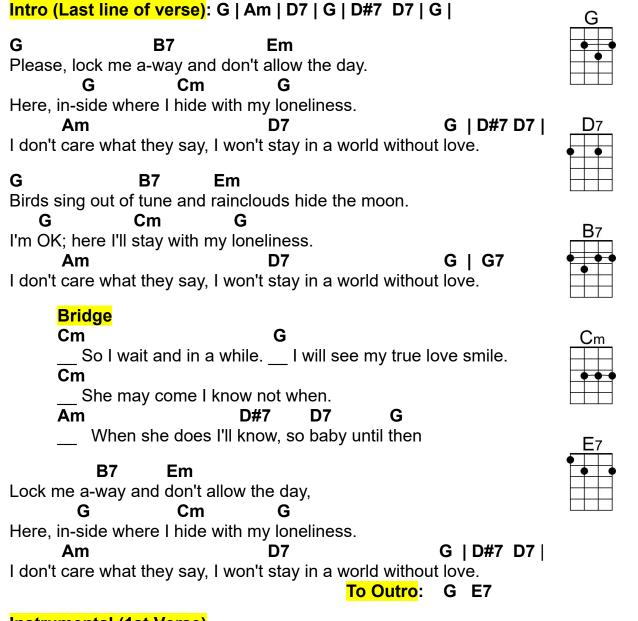


A World Without Love (Paul McCartney, ca. 1958) (G)

D#7

Em

<u>A World Without Love</u> by Peter And Gordon (1964) (E @ 130)

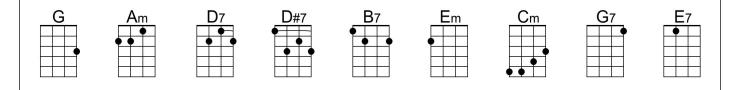


Instrumental (1st Verse)

Repeat From Bridge.

<mark>Outro</mark>

Am D7 I don't care what they say, I won't stay G E | Am | D7 | G In a world without love.



Act Naturally (Johnny Russell & Voni Morrison, 1961) (C) Act Naturally by <u>The Beatles</u> (G)

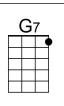
Intro (4 Measures) G7 | G7 | C | _ C ↓ ↓ ↓ | С They're gonna put me in the movies G7 (G7sus2) G7 (G7sus2) They're gonna make a big star out of me We'll make a film about a man that's sad and lonely **G7** C | C ↓ (Tacet) And all I gotta do is act natural-ly. Chorus **G7** С Well, I'll bet you I'm gonna be a big star. **G7** Might win an Oscar you can never tell **G7** The movies gonna make me a big star **D7** G7 | G7 'Cause I can play the part so well F С Well I hope you'll come and see me in the movies G7 (G7sus2) G7 (G7sus2) Then I know that you will plainly see. С The biggest fool that ever hit the big time C | C ↓ (<mark>Tacet</mark>) **G7** And all I gotta do is act natural-ly. Instrumental G7 | G7 | C | C | G7 | G7 | C | C С We'll make the scene about a man that's sad and lonely G7 (G7sus2) G7 (G7sus2) С And begging down upon his bended knee I'll play the part and I won't need re-hearsing **G7** $C \mid C \downarrow (Tacet)$ And all I have to do is act natural-ly. Chorus F С Well I hope you'll come and see me in the movies G7 (G7sus2) G7 (G7sus2) Then I know that you will plainly see С The biggest fool that ever hit the big time $C \mid C \downarrow (Tacet)$ **G7** And all I gotta do is act natural-ly.







(G	7si	us	2
1				
1				
1				









<mark>Outro</mark> G7 | G7 | C | C ↓ ↓

Act Naturally (Johnny Russell & Voni Morrison, 1961) (F) Act Naturally by <u>The Beatles</u> (G)

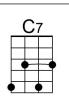
Intro (4 Measures) C7 | C7 | F | _ F ↓ ↓ ↓ F Bb They're gonna put me in the movies C7 (C7sus4) C7 (C7sus4) They're gonna make a big star out of me Bb We'll make a film about a man that's sad and lonely **F** | **F** ↓ (**Tacet**) **C7** And all I gotta do is act natural-ly. Chorus **C7** F Well, I'll bet you I'm gonna be a big star. **C7** Might win an Oscar you can never tell C7 The movies gonna make me a big star **G7** C7 | C7 'Cause I can play the part so well F Bb Well I hope you'll come and see me in the movies C7 (C7sus4) C7 (C7sus4) Then I know that you will plainly see. F Bb The biggest fool that ever hit the big time **C7** $F \mid F \downarrow (Tacet)$ And all I gotta do is act natural-ly. Instrumental C7 | C7 | F | F | C7 | C7 | F | F

F Bb We'll make the scene about a man that's sad and lonely C7 (C7sus4) C7 (C7sus4) And begging down upon his bended knee Bb I'll play the part and I won't need re-hearsing **C7** $F \mid F \downarrow (Tacet)$ And all I have to do is act natural-ly. Chorus F Bb Well I hope you'll come and see me in the movies C7 (C7sus4) C7 (C7sus4) Then I know that you will plainly see Bb The biggest fool that ever hit the big time $F \mid F \downarrow (Tacet)$ **C7** And all I gotta do is act natural-ly.



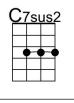


(27	่ รเ	JS	4
		-	Ţ	
2				









<mark>Outro</mark> C7 | C7 | F | F ↓ ↓

Act Naturally (Johnny Russell & Voni Morrison, 1961) (G) Act Naturally by <u>The Beatles</u> (G)

Intro (4 Measures) D7 | D7 | G | $_$ G $\downarrow \downarrow \downarrow$ |

 $\begin{array}{ccc} G & C \\ \mbox{They're gonna put me in the movies} \\ G & D7 \ (D7sus2) \ D7 \ (D7sus2) \\ \mbox{They're gonna make a big star out of me} \\ G & C \\ \mbox{We'll make a film about a man that's sad and lonely} \\ D7 & G \mid G \downarrow \ (\mbox{Tacet}\) \\ \mbox{And all I gotta do is act natural-ly.} \end{array}$

<mark>Chorus</mark>

D7GWell, I'll bet you I'm gonna be a big star.D7GMight win an Oscar you can never tellD7GThe movies gonna make me a big starA7D7 | D7'Cause I can play the part so well

Instrumental D7 | D7 | G | G | D7 | D7 | G | G

G С Well I hope you'll come and see me in the movies D7 (D7sus2) D7 (D7sus2) G Then I know that you will plainly see. G The biggest fool that ever hit the big time **D7** $\mathbf{G} \mid \mathbf{G} \perp (\mathbf{Tacet})$ And all I gotta do is act natural-ly. G С We'll make the scene about a man that's sad and lonely D7 (D7sus2) D7 (D7sus2) And begging down upon his bended knee G I'll play the part and I won't need re-hearsing **D7** $G \mid G \downarrow (Tacet)$ And all I have to do is act natural-ly. Chorus С G

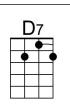
GCWell I hope you'll come and see me in the moviesGD7 (D7sus2) D7 (D7sus2)Then I know that you will plainly seeGCThe biggest fool that ever hit the big timeD7G | G \downarrow (Tacet)And all I gotta do is act natural-ly.

D7



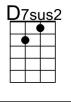


2	us	7si	D	I
				(
				1
				1
				•









<mark>Outro</mark> D7 | D7 | G | G ↓ ↓

All My Loving (Paul McCartney & John Lennon, 1963) (C) All My Loving by The Beatles (1963) (E @ 156)

Intro (Single Strum) C

(F) (C) Dm **G7** С Am 1. Close your eyes and I'll kiss you, to-morrow I'll miss you F Dm **Bb** | **G**7 Remember I'll always be true. Dm **G7** Am С And then while I'm a-way, I'll write home every day F **G7** С | C And I'll send all my loving to you.

Dm **G7** С Am 2. I'll pre-tend that I'm kissing, the lips I am missing, F Dm Bb **G7** And hope that my dreams will come true. Dm **G7** С Am And then while I'm a-way, I'll write home every day **G7** С And I'll send all my loving to you.

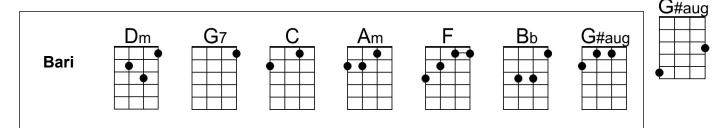
Bridge

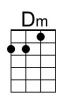
Am G#augC | CAll my loving, I will send to you.Am G#augC | CAll my loving, darling I'll be true.

Repeat Verse 1. Repeat Bridge.

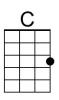
Outro

AmCAll my loving . . . All my loving, OoooooAmCAll my loving, I will send to you.













Bb				
		Τ	•	

All My Loving (Paul McCartney & John Lennon, 1963) (F) All My Loving by The Beatles (1963) (E @ 156)

Intro (Single Strum) F

(Bb) (F) Gm **C7** F Dm 1. Close your eyes and I'll kiss you, to-morrow I'll miss you Bb Gm Eb | C7 Remember I'll always be true. Gm **C7** Dm F And then while I'm a-way, I'll write home every day Bb **C7** FIF And I'll send all my loving to you.

Gm **C7** F Dm 2. I'll pre-tend that I'm kissing, the lips I am missing, Gm | C7 Bb Eb And hope that my dreams will come true. Gm **C7** F Dm And then while I'm a-way, I'll write home every day Bb **C7** F | F And I'll send all my loving to you.

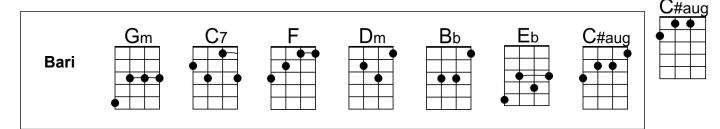
Bridge

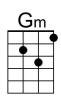
Dm C#augF | FAll my loving, I will send to you.Dm C#augF | FAll my loving, darling I'll be true.

Repeat Verse 1. Repeat Bridge.

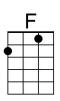
Outro

DmFAll my loving . . . All my loving, OoooooDmFAll my loving, I will send to you.













	Eb				
1)	
2					

All My Loving (Paul McCartney & John Lennon, 1963) (G) All My Loving by The Beatles (1963) (E @ 156)

Intro (Single Strum) G

(C) (G) Am **D7** G Em 1. Close your eyes and I'll kiss you, to-morrow I'll miss you С Am F | D7 Remember I'll always be true. Am **D7** Em G And then while I'm a-way, I'll write home every day С **D7** G | G And I'll send all my loving to you.

Am **D7** G Em 2. I'll pre-tend that I'm kissing, the lips I am missing, Am С F | D7 And hope that my dreams will come true. Am **D7** G Em And then while I'm a-way, I'll write home every day С **D7** | G G And I'll send all my loving to you.

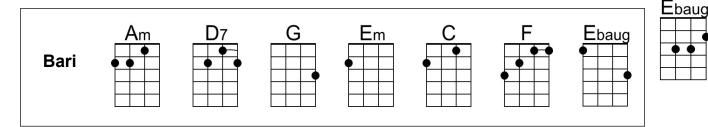
Bridge

Em EbaugG | GAll my loving, I will send to you.Em EbaugG | GAll my loving, darling I'll be true.

Repeat Verse 1. Repeat Bridge.

Outro

EmGAll my loving . . . All my loving, OoooooEmGAll my loving, I will send to you.













F			

All Together Now (John Lennon / Paul McCartney)CGOne, two, three, four- Can I have a little more?CGCGFive, six, seven, eight, nine, - Ten, I love youCGA, B, C, D- Can I bring my friend to tea?CGCGCGCGCGCJ, I love you

PRE-CHORUS:

CFBom - bom - bom - Bompa bom - Sail the shipCFBompa bom - Jump the tree- Bompa bom - Skip the ropeGBompa bom - Look at me - - all together now-

CHORUS:

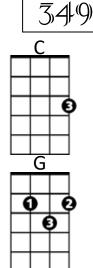
C (All together now) All together now C (All together now) All together now G (All together now) All together now C (All together now) All together now

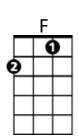
CGBlack, white, green, redCan I take my friend to bed?CGCPink, brown, yellow, orange,blue, I love you

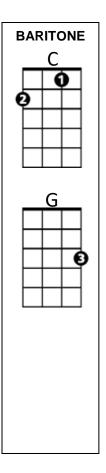
[Chorus] [Pre-Chorus] [Chorus X3 FASTER EACH TIME]

END LAST LINE	G	F	С
	ALL TO	GETHER	NOW









And I Love Her (Lennon-McCartney, 1964) (Am)

Intro (moderate strum): Dm | C | Dm | C |

DmAmDmAmI give her all my love, that's all I do.DmAmFG7And if you saw my love, you'd love her, too.CAnd I love her.

DmAmDmAmShe gives me everything, and tender-ly.DmAmFG7The kiss my lover brings, she brings to me.CAnd I love her.

Bridge

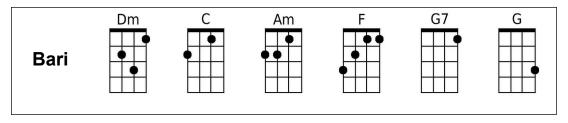
AmGAmEm______A love like ours______ could never dieAmEmG7______As long as I have you near me

DmAmDmAmBright are the stars that shine, dark is the sky.DmAmFG7I know this love of mine could never die.CAnd I love her.

Instrumental Verse. Repeat Last Verse.

Outro:

Dm | C | Dm | C (Ring Out)















And I Love Her (Lennon-McCartney, 1964) (Dm)

Intro (moderate strum): Gm | F | Gm | F |

GmDmGmDmI give her all my love, that's all Ido.GmDmBbC7FAnd if you saw my love, you'd love her, too. And I love her.

GmDmGmDmShe gives me everything, and tender-ly.GmDmBbC7FThe kiss my lover brings, she brings to me. And I love her.

Bridge

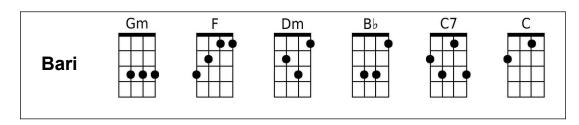
DmCDmAm______A love like ours______ could never dieDmAmC7______As long as I have you near me

GmDmGmDmBright are the stars that shine, dark is the sky.GmDmBbC7FI know this love of mine could never die. And I love her.

Instrumental Verse. Repeat Last Verse.

Outro:

Gm F	⁼ Gm	F (Ring	<mark>Out</mark>)
--------	-------------------	-----	-------------	--------------------















And I Love Her (Lennon-McCartney, 1964) (Em)

Intro(moderate strum): Am | G | Am | G |

AmEmI give her all my love, that's all I do.AmEmCD7GAnd if you saw my love, you'd love her, too. And I love her.

AmEmShe gives me everything, and tender-ly.AmEmCD7GThe kiss my lover brings, she brings to me. And I love her.

Bridge

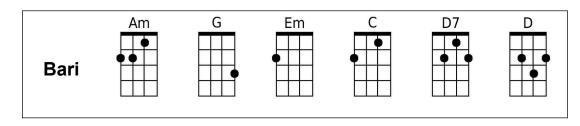
EmDEmBm______ A love like ours______ could never dieEmBmD7_____ As long as I have you near me

AmEmBright are the stars that shine, dark is the sky.AmEmCD7GI know this love of mine could never die. And I love her.

Instrumental Verse. Repeat Last Verse.

Outro:

Am G	Am	G (<mark>Ring</mark>	Out)
--------	----	-----------------------	------















Bad Boy (Larry Williams, 1958) (C) Bad Boy by The Beatles (1965) – Bad Boy by Larry Williams (1958)

Intro (4 Measures) C7

C7

A bad little kid moved into my neighborhood

He won't do nothing right, just a sitting got to look so good

F7

He don't wanna go to school and learn to read and write

C7

Just sits around the house and plays that rock and roll music all night

F7

Well he put thumb tacks on teacher's chair, puts chewing gum in li'l girl's hair [G7] [G7]

___Now Junior behave yourself

G7

C7

Buys every rock and roll book on the magazine stand

Every dime that he gets oh he's off to the jukebox man

F7 Well he worries that teacher till at night she's aready to poop C7

From rocking and a rolling spinning in a hula-hoop

F7

Well this rock and roll has gotta stop, Junior's head is hard as rock **C7** | **G**

___Now Junior behave yourself, ow

Instrumental verse

G7

G7

Gonna tell ya mamma you'd better do what she said Get to the barber shop and get that hair cut off your head F7 Threw the canary and you fed it to the neighbor's cat C7 You gave the cocker spaniel a bathing mother's laundromat G7 F7 Well ya mama said it's gotta stop, Junior's head is hard as a rock C7 Now, Junior be have yourself, Ooo

Bad Boy (Larry Williams, 1958) (F) Bad Boy by The Beatles (1965) – Bad Boy by Larry Williams (1958)

<mark>Intro</mark> (4 Measures) F7

F7

A bad little kid moved into my neighborhood

He won't do nothing right, just a sitting got to look so good

Bb7

He don't wanna go to school and learn to read and write

F7

Just sits around the house and plays that rock and roll music all night

Bb7

Well he put thumb tacks on teacher's chair, puts chewing gum in li'l girl's hair

__Now Junior behave yourself

C7

F7

Buys every rock and roll book on the magazine stand

Every dime that he gets oh he's off to the jukebox man

Bb7

Well he worries that teacher till at night she's aready to poop F7

From rocking and a rolling spinning in a hula-hoop

Bb7

Well this rock and roll has gotta stop, Junior's head is hard as rock **F7 I C**

___Now Junior behave yourself, ow

Instrumental verse

C7

C7

Gonna tell ya mamma you'd better do what she said Get to the barber shop and get that hair cut off your head **Bb7** Threw the canary and you fed it to the neighbor's cat **F7** You gave the cocker spaniel a bathing mother's laundromat **C7** Well ya mama said it's gotta stop, Junior's head is hard as a rock **F7** Now, Junior be have yourself, Ooo

Bad Boy (Larry Williams, 1958) (G) Bad Boy by The Beatles (1965) – Bad Boy by Larry Williams (1958)

Intro (4 Measures) G7

G7

A bad little kid moved into my neighborhood

He won't do nothing right, just a sitting got to look so good

C7

He don't wanna go to school and learn to read and write

G7

Just sits around the house and plays that rock and roll music all night

C7

Well he put thumb tacks on teacher's chair, puts chewing gum in li'l girl's hair **G7** | **D7**

___Now Junior behave yourself

D7

G7

Buys every rock and roll book on the magazine stand

Every dime that he gets oh he's off to the jukebox man

C7 Well he worries that teacher till at night she's aready to poop G7

From rocking and a rolling spinning in a hula-hoop

C7

Well this rock and roll has gotta stop, Junior's head is hard as rock **G7 I D**

___Now Junior behave yourself, ow

Instrumental verse

D7

D7

Gonna tell ya mamma you'd better do what she said Get to the barber shop and get that hair cut off your head C7 Threw the canary and you fed it to the neighbor's cat G7 You gave the cocker spaniel a bathing mother's laundromat D7 Well ya mama said it's gotta stop, Junior's head is hard as a rock G7 Now, Junior be have yourself, Ooo

Birthday (John Lennon & Paul McCartney, 1968) (C) Birthday by The Beatles (1968) (A)

Intro (Chords to Verse)

C7 ___They say it's your birthday, it's my birthday too, yeah F7 G7 ___They say it's you birthday, ___ we're gonna have a good time G7 C7 | C7 ___I'm glad it's your birthday. ___ Happy birthday to you!

Bridge

G Yes we're going to a party, party. Yes we're going to a party, party. Yes we're going to a party, party.

Chorus

EbBbEb_____ I would like you to dance (birthday),
Bb______ Bb_____ BbEbTake a cha-cha-chance (birthday)
Bb______ Bb_____ BbEbBbEbI would like you to dance (birthday), ooo, dance, yeah

Instrumental Verse

<mark>Break</mark> C | Bb | C | Bb

Repeat Chorus

C7

Birthday (John Lennon & Paul McCartney, 1968) (F) Birthday by The Beatles (1968) (A)

Intro (Chords to Verse)

F7 ____They say it's your birthday, it's my birthday too, yeah Bb7 C7 ____They say it's you birthday, ____ we're gonna have a good time C7 F7 | F7 ____I'm glad it's your birthday. ____Happy birthday to you!

Bridge

C Yes we're going to a party, party. Yes we're going to a party, party. Yes we're going to a party, party.

<mark>Chorus</mark>

AbEbAb_____ I would like you to dance (birthday),_____ EbAbTake a cha-cha-chance (birthday)_____ EbAbEbAbEbAbEbAbEbAbYeah

Instrumental Verse

<mark>Break</mark> F | Eb | F | Eb

Repeat Chorus

F7

Birthday (John Lennon & Paul McCartney, 1968) (G) Birthday by The Beatles (1968) (A)

Intro (Chords to Verse)

G7 ___They say it's your birthday, it's my birthday too, yeah C7 D7 ___They say it's you birthday, ___ we're gonna have a good time D7 G7 | G7 ___I'm glad it's your birthday. ___Happy birthday to you!

Bridge

D Yes we're going to a party, party. Yes we're going to a party, party. Yes we're going to a party, party.

<mark>Chorus</mark>

BbFBb__ I would like you to dance (birthday),FBbTake a cha-cha-cha-chance (birthday)FBbFBbI would like you to dance (birthday), ooo, dance, yeah

Instrumental Verse

<mark>Break</mark> G | F | G | F

Repeat Chorus

G7

Boys (Luther Dixon & Wes Farrell, 1960) (C) Boys by The Beatles (1963) (E) – Boys by The Shirelles (1960) (G)

<mark>Intro</mark> GFCG7

С

I been told when a boy kiss a girl. Take a trip around the world **F** Hey, hey (bop shuop, m'bop bop shuop)

<mark>Chorus</mark>

C Hey, hey (bop shuop, m'bop bop shuop) G F C G7 Hey, hey (bop shuop), yeah, she say ya do (bop shuop)

С

My girl says when I kiss her lips. Gets a thrill through her fingertips. -

Hey, hey (bop shuop, m'bop bop shuop) Chorus

Bridge

C ____Well, I talk about boys (yeah, yeah, boys) C Don't ya know I mean boys (yeah, yeah, boys) G Well, I talk about boys, now (yeah, yeah, boys) Aah, boys (yeah, yeah, boys) Well, I talk about boys, now (yeah, yeah, boys) F ____What a bundle of joy! (yeah, yeah, boys) G7 (Alright, George!)

Instrumental Verse

С

My girl says when I kiss her lips. Gets a thrill through her fingertips. **F** Hey, hey (bop shuop, m'bop bop shuop) **Chorus**

CWell, I talk about boys (yeah, yeah, boys)Don't ya know I mean boys (yeah, yeah, boys)FWell, I talk about boys, now (yeah, yeah, boys)CAah boys (yeah, yeah,)GWell, I talk about boys, now (yeah, yeah, boys)FCG7CWhat a bundle of joy! Oh, oh, ah yeah boys (yeah, yeah, boys)

<mark>Outro</mark>

C Don't ya know I mean boys? (yeah, yeah, boys) F Ooh, boys (yeah, yeah, boys) C Ah ha (yeah, yeah, boys)

Boys (Luther Dixon & Wes Farrell, 1960) (F) Boys by The Beatles (1963) (E) – Boys by The Shirelles (1960) (G)

Intro C Bb F C7

F

I been told when a boy kiss a girl. Take a trip around the world **Bb**

Hey, hey (bop shuop, m'bop bop shuop)

<mark>Chorus</mark>

FHey, hey (bop shuop, m'bop bop shuop)CBbFC7Hey, hey (bop shuop), yeah, she say ya do (bop shuop)

F

My girl says when I kiss her lips. Gets a thrill through her fingertips.

Bb

Hey, hey (bop shuop, m'bop bop shuop) Chorus

Bridge

F ____Well, I talk about boys (yeah, yeah, boys) F Don't ya know I mean boys (yeah, yeah, boys) C Well, I talk about boys, now (yeah, yeah, boys) Aah, boys (yeah, yeah, boys) Well, I talk about boys, now (yeah, yeah, boys) Bb _____What a bundle of joy! (yeah, yeah, boys) C7 (Alright, George!)

Instrumental Verse

F

My girl says when I kiss her lips. Gets a thrill through her fingertips.

Bb

Hey, hey (bop shuop, m'bop bop shuop) Chorus

 F

 Well, I talk about boys (yeah, yeah, boys)

 Don't ya know I mean boys (yeah, yeah, boys)

 Bb

 Well, I talk about boys, now (yeah, yeah, boys)

 F

 Aah boys (yeah, yeah,)

 C

 Well, I talk about boys, now (yeah, yeah, boys)

 Bb

 F

 Aah boys (yeah, yeah,)

 C

 Well, I talk about boys, now (yeah, yeah, boys)

 Bb
 F

 C7

 What a bundle of joy! Oh, oh, ah yeah boys (yeah, yeah, boys)

<mark>Outro</mark>

F Don't ya know I mean boys? (yeah, yeah, boys) Bb Ooh, boys (yeah, yeah, boys) F Ah ha (yeah, yeah, boys)

Boys (Luther Dixon & Wes Farrell, 1960) (G) Boys by The Beatles (1963) (E) – Boys by The Shirelles (1960) (G)

<mark>Intro</mark> D C G D7

G

I been told when a boy kiss a girl. Take a trip around the world **C** Hey, hey (bop shuop, m'bop bop shuop)

<mark>Chorus</mark>

G Hey, hey (bop shuop, m'bop bop shuop) D C G D7 Hey, hey (bop shuop), yeah, she say ya do (bop shuop)

G

My girl says when I kiss her lips. Gets a thrill through her fingertips. **C**

Hey, hey (bop shuop, m'bop bop shuop) Chorus

Bridge

G Well, I talk about boys (yeah, yeah, boys) G Don't ya know I mean boys (yeah, yeah, boys) D Well, I talk about boys, now (yeah, yeah, boys) Aah, boys (yeah, yeah, boys) Well, I talk about boys, now (yeah, yeah, boys) C What a bundle of joy! (yeah, yeah, boys) D7 (Alright, George!)

Instrumental Verse

G

My girl says when I kiss her lips. Gets a thrill through her fingertips. C Hey, hey (bop shuop, m'bop bop shuop) Chorus

G Well, I talk about boys (yeah, yeah, boys) Don't ya know I mean boys (yeah, yeah, boys) C Well, I talk about boys, now (yeah, yeah, boys) G Aah boys (yeah, yeah,) D Well, I talk about boys, now (yeah, yeah, boys) C G Mhat a bundle of joy! Oh, oh, ah yeah boys (yeah, yeah, boys)

<mark>Outro</mark>

G Don't ya know I mean boys? (yeah, yeah, boys) C Ooh, boys (yeah, yeah, boys) G Ah ha (yeah, yeah, boys)

Can't Buy Me Love (Lennon-McCartney, 1964) (C) Can't Buy Me Love by The Beatles (C)

Intro (Single Strum) C Em Am Em Am Dm G7 Can't buy me lo - ove, lo - ove, can't buy me lo - ove. С I'll buy you a diamond ring, my friend, if it makes you feel alright. I'll get you anything, my friend, if it makes you feel alright. 'Cause I don't care too \downarrow much for money, money can't buy me love. С I'll give you all I've got to give, if you say you love me too. I may not have a lot to give, but what I got I'll give to you. G I don't care too \downarrow much for money, money can't buy me love. **Bridge** Em Am Can't buy me lo - ove, everybody tells me so. Em Am Dm Can't buy me lo - ove, no, no, no nooo! С Say you don't need no diamond rings, and I'll be satisfied. Tell me that you want the kind of things that money just can't buy. G I don't care too \downarrow much for money, money can't buy me love. **Repeat From Bridge** Outro Em Am Em Am Dm G7 C | C





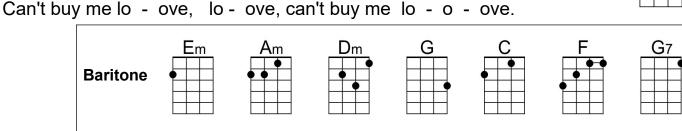












Can't Buy Me Love (Lennon-McCartney, 1964) (G) Can't Buy Me Love by The Beatles (C)

Intro (Single Strum) G Bm Em Bm Em Am D7 Can't buy me lo - ove, lo - ove, can't buy me lo - ove. G I'll buy you a diamond ring, my friend, if it makes you feel alright. I'll get you anything, my friend, if it makes you feel alright. G 'Cause I don't care too \downarrow much for money, money can't buy me love. G I'll give you all I've got to give, if you say you love me too. I may not have a lot to give, but what I got I'll give to you. Π I don't care too \downarrow much for money, money can't buy me love. **Bridge** Bm Em G Can't buy me lo - ove, everybody tells me so. Bm Em Am Can't buy me lo - ove, no, no, no nooo! G Say you don't need no diamond rings, and I'll be satisfied. Tell me that you want the kind of things that money just can't buy. I don't care too \downarrow much for money, money can't buy me love. **Repeat From Bridge** Outro Bm Em Bm Em Am D7 $G \mid G$ Can't buy me lo - ove, lo - ove, can't buy me lo - o - ove.





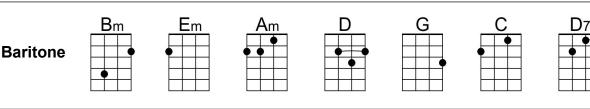












Chains (Gerry Goffin & Carole King, 1962) (C) Chains by The Beatles (1963) (Bb) – Chains by The Cookies (1962) (D)

Intro (4x with Harmonica) C

С

Chains, my baby's got me locked up in chains. F C And they ain't the kind that you can see. G F C - G7 Whoa, oh, these chains of love got a hold on me, Yeah .

С

Chains, well I can't break away from these chains. F C Can't run around, 'cause I'm not free. G F C - C7 Whoa, oh, these chains of love won't let me be, Yeah

FCC7I wanna tell you, pretty baby, I think you're fine.FGI'd like to love you, but, darlin', I'm imprisoned by these

С

Chains, my baby's got me locked up in chains, F C And they ain't the kind that you can see. G F C - C7 Whoa, oh, these chains of love got a hold on me, Yeah,

FCC7Please believe me when I tell you, your lips are sweet.FGI'd like to kiss them, but I can't break away from all of these

С

Chains, my baby's got me locked up in chains. F C And they ain't the kind that you can see. G F C - G7 Whoa, oh, these chains of love got a hold on me, yeah.

<mark>Outro</mark>

C F Fm C F C Chains, Chains of love, Chains of love. Chains of Love.

Chains (Gerry Goffin & Carole King, 1962) (F) Chains by The Beatles (1963) (Bb) – Chains by The Cookies (1962) (D)

Intro (4x with Harmonica) F

F

Chains, my baby's got me locked up in chains. Bb And they ain't the kind that you can see. F - C7 Bb С Whoa, oh, these chains of love got a hold on me, Yeah .

F

Chains, well I can't break away from these chains. Bb F Can't run around, 'cause I'm not free. - F7 С Bb F Whoa, oh, these chains of love won't let me be, Yeah

> Bb **F7** I wanna tell you, pretty baby, I think you're fine. Bb С I'd like to love you, but, darlin', I'm imprisoned by these

F

Chains, my baby's got me locked up in chains, Bb And they ain't the kind that you can see. F - F7 Bb С Whoa, oh, these chains of love got a hold on me, Yeah,

Bb

F7 Please believe me when I tell you, your lips are sweet. Bb I'd like to kiss them, but I can't break away from all of these

F

F

Chains, my baby's got me locked up in chains. Bb F And they ain't the kind that you can see. F - C7 Bb С Whoa, oh, these chains of love got a hold on me, yeah.

Outro

Bb F Bbm F Bb F Chains, Chains of love, Chains of love. Chains of Love.

Chains (Gerry Goffin & Carole King, 1962) (G) Chains by The Beatles (1963) (Bb) – Chains by The Cookies (1962) (D)

Intro (4x with Harmonica) G

G

Chains, my baby's got me locked up in chains. C G And they ain't the kind that you can see. D C G - D7 Whoa, oh, these chains of love got a hold on me, Yeah .

G

Chains, well I can't break away from these chains. C G Can't run around, 'cause I'm not free. D C G - G7 Whoa, oh, these chains of love won't let me be, Yeah

CGG7I wanna tell you, pretty baby, I think you're fine.CDI'd like to love you, but, darlin', I'm imprisoned by these

G

Chains, my baby's got me locked up in chains, C G And they ain't the kind that you can see. D C G - G7 Whoa, oh, these chains of love got a hold on me, Yeah,

CGG7Please believe me when I tell you, your lips are sweet.CDI'd like to kiss them, but I can't break away from all of these

G

Chains, my baby's got me locked up in chains. C G And they ain't the kind that you can see. D C G - D7 Whoa, oh, these chains of love got a hold on me, yeah.

<mark>Outro</mark>

G C Cm G C G Cm G C G Chains, Chains of love, Chains of love. Chains of Love.

Day Tripper (John Lennon & Paul McCartney, 1965) (C) Day Tripper by The Beatles – Day Tripper by The Beatles (Beatles 1) (E)

<mark>Intro</mark> (<mark>4x</mark>) │ C │ C↓ C↓ Bb↓ Bb↓ │

С

Got a good reason, for taking the easy way out F CGot a good reason, for taking the easy way out, now DShe was a day – tripper, one way ticket, yeah F E A GIt took me so-oo long to find out, and I found out.

Instrumental Interlude (2x) | C | C↓ C↓ Bb↓ Bb↓ |

C She's a big teaser, she took me half – way there, F C She's a big teaser, she took me half – way there, now D She was a day – tripper, one way ticket, yeah F E A G It took me so-oo long to find out, and I found out.

Instrumental Interlude (6x) | C | C↓ C↓ Bb↓ Bb↓ |

Vocal Interlude (6x) | C | C↓ C↓ Bb↓ Bb↓ | Ah -----→ [Ascending] Instrumental Interlude (2x) | C | C↓ C↓ Bb↓ Bb↓ |

С

Tried to please her, she only played one-night stands F C Tried to please her, she only played one-night stands, now D She was a day – tripper, Sunday driver, yeah F E A G It took me so-oo long to find out, and I found out

<mark>Outro</mark>

Instrumental Interlude (<mark>6x</mark>) | C | C↓ C↓ Bb↓ Bb↓ |

<mark>Vocal</mark> (<mark>4x</mark>)

C|CBb|CBb|Day tripper.Day trip per, yeah.Day trip per, yeah.Image: CImage: C<

Day Tripper (John Lennon & Paul McCartney, 1965) (F) Day Tripper by The Beatles – Day Tripper by The Beatles (Beatles 1) (E)

Intro (4x) | F | F↓ F↓ Eb↓ Eb↓ | F Got a good reason, for taking the easy way out Bb Got a good reason, for taking the easy way out, now She was a day – tripper, one way ticket, yeah Bb С Α D It took me so-oo long to find out, and I found out. Instrumental Interlude (2x) | F | F↓ F↓ Eb↓ Eb↓ | F She's a big teaser, she took me half – way there, Bb She's a big teaser, she took me half – way there, now G She was a day – tripper, one way ticket, yeah Bb Α It took me so-oo long to find out, and I found out. Instrumental Interlude (6x) | F | F↓ F↓ Eb↓ Eb↓ | Vocal Interlude (6x) | F | F↓ F↓ Eb↓ Eb↓ | Ah -----→ [Ascending] Instrumental Interlude (2x) | F | F | F | Eb | Eb | | F Tried to please her, she only played one-night stands Bb Tried to please her, she only played one-night stands, now G She was a day – tripper, Sunday driver, yeah Bb Α D It took me so-oo long to find out, and I found out Outro Instrumental Interlude (6x) | F | F \downarrow F \downarrow Eb \downarrow Eb \downarrow |

Vocal (4x)

F|FEb|FEb|Day tripper.Day trip per, yeah.

Day Tripper (John Lennon & Paul McCartney, 1965) (G) Day Tripper by The Beatles – Day Tripper by The Beatles (Beatles 1) (E)

Intro (4x) | G | G↓ G↓ F↓ F↓ | G Got a good reason, for taking the easy way out С G Got a good reason, for taking the easy way out, now She was a day – tripper, one way ticket, yeah С B Ε D It took me so-oo long to find out, and I found out. Instrumental Interlude (2x) | G | G \downarrow G \downarrow F \downarrow F \downarrow | G She's a big teaser, she took me half – way there, С She's a big teaser, she took me half – way there, now She was a day – tripper, one way ticket, yeah It took me so-oo long to find out, and I found out. Instrumental Interlude (6x) | G | G↓ G↓ F↓ F↓ | Vocal Interlude (6x) | G | G↓ G↓ F↓ F↓ | Ah -----→ [Ascending] Instrumental Interlude (2x) | G | G G G F F F I G Tried to please her, she only played one-night stands Tried to please her, she only played one-night stands, now Α She was a day – tripper, Sunday driver, yeah Β Ε It took me so-oo long to find out, and I found out Outro Instrumental Interlude (6x) | G | G↓ G↓ F↓ F↓ | Vocal (4x)

G| G F | G| G F |Day tripper.Day trip per, yeah.

Dizzy Miss Lizzie (Larry Williams, 1958) (C) <u>Dizzy Miss Lizzie by The Beatles (1965) – Dizzy Miss Lizzie by Larry Williams (1958)</u>

C F C G C Intro Ooh, ah, ah, huu

C - C7 You make me dizzy Miss Lizzy, the way you rock and roll F C You make me dizzy Miss Lizzy, when you do the stroll G F C Come on Miss Lizzy, love me 'fore I grow too old

C - C7 Come on, give me fever, put your little hand in mine F C You make me dizzy, dizzy Lizzy, oh, girl you look so fine G C You're just a-rocking and a-rolling, I sure do wish you were mine, ah

Instrumental Verse

C- C7Ooh, ah, you make me dizzy Miss Lizzy, when you call my nameFCOoo, baby, say, you're driving me in-saneGCCome on, come on, baby, I want to be your lover man, Ah

Instrumental Verse

C- C7Run and tell your mama, I want you be my bride
FCRun and tell your brother, Baby don't run and hide
GCYou make me dizzy Miss Lizzy, Girl I want to marry you

C - C7 Come on, give me fever, put your little hand in mine. F C You make me dizzy, Miss Lizzy, girl you look so fine G F C You're just a-rockin' and a-rollin', ooo, I sure do wish you were mine.

Dizzy Miss Lizzie (Larry Williams, 1958) (F) <u>Dizzy Miss Lizzie</u> by The Beatles (1965) – <u>Dizzy Miss Lizzie</u> by Larry Williams (1958)

F Bb F C F Intro Ooh, ah, ah, huu

F- F7You make me dizzy Miss Lizzy, the way you rock and rollBbFYou make me dizzy Miss Lizzy, when you do the strollCBbFCome on Miss Lizzy, love me 'fore I grow too old

 F
 - F7

 Come on, give me fever, put your little hand in mine
 Bb
 F

 You make me dizzy, dizzy Lizzy, oh, girl you look so fine
 C
 F

 You're just a-rocking and a-rolling, I sure do wish you were mine, ah

Instrumental Verse

F- F7Ooh, ah, you make me dizzy Miss Lizzy, when you call my nameBbFOoo, baby, say, you're driving me in-saneCFCome on, come on, baby, I want to be your lover man, Ah

Instrumental Verse

F- F7Run and tell your mama, I want you be my bride
BbFRun and tell your brother, Baby don't run and hide
CFYou make me dizzy Miss Lizzy, Girl I want to marry you

F- F7Come on, give me fever, put your little hand in mine.BbFYou make me dizzy, Miss Lizzy, girl you look so fineCBbFYou're just a-rockin' and a-rollin', ooo, I sure do wish you were mine.

Dizzy Miss Lizzie (Larry Williams, 1958) (G) <u>Dizzy Miss Lizzie by The Beatles (1965) – Dizzy Miss Lizzie by Larry Williams (1958)</u>

G C G D G Intro Ooh, ah, ah, huu

G - G7 You make me dizzy Miss Lizzy, the way you rock and roll C G You make me dizzy Miss Lizzy, when you do the stroll D C G Come on Miss Lizzy, love me 'fore I grow too old

 G
 - G7

 Come on, give me fever, put your little hand in mine
 C

 C
 G

 You make me dizzy, dizzy Lizzy, oh, girl you look so fine
 D

 D
 G

 You're just a-rocking and a-rolling, I sure do wish you were mine, ah

Instrumental Verse

G - G7 Ooh, ah, you make me dizzy Miss Lizzy, when you call my name C G Ooo, baby, say, you're driving me in-sane D G Come on, come on, come on, baby, I want to be your lover man, Ah

Instrumental Verse

G- G7Run and tell your mama, I want you be my bride
CGRun and tell your brother, Baby don't run and hide
DGYou make me dizzy Miss Lizzy, Girl I want to marry you

G - G7 Come on, give me fever, put your little hand in mine. C G You make me dizzy, Miss Lizzy, girl you look so fine D C G You're just a-rockin' and a-rollin', ooo, I sure do wish you were mine.

Do You Want To Know A Secret? (Lennon-McCartney, 1962) (A) Do You Want To Know A Secret? By The Beatles (1963) (E@124)

First Note: C

Intro (Flexible in tempo) Am \downarrow Dm Am You'll never know how much I really love you Bb E7 | E7 You'll never know how much I really care Α C#m Cm | Bm **1.** Listen C#m Cm | Bm **E7** Α Do you want to know a secret? A C#m Cm Bm Bb E7 Do you promise not to tell? ____ whoa -oh -oh Α C#m Cm | Bm Closer A C#m Cm | Bm E7 Let me whisper in your ear **E7** E7 D Say the words you long to hea-ea-ear F#m D E7 I'm in love with you, Oo-oo-oo oo oo C#m Cm | Bm Α 2. Listen do dah do E7 C#m Cm | Bm Α Do you want to know a secret? do dah do A C#m Cm Bm Bb **E7**

Do you promise not to tell? _____ whoa -oh -oh A C#m Cm | Bm Closer do dah do E7 A C#m Cm | Bm Let me whisper in your ear do dah do E7 D E7 Say the words you long to hea-ea-ea-ear F#m D E7 I'm in love with you, Oo-oo-oo oo oo

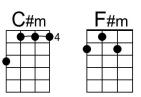
<mark>Bridge</mark>

DBmF#mEmI've known a secret for the week or twoDBmF#mEmBm | E7Nobody knows just we two-oo-ooRepeat Verse 2

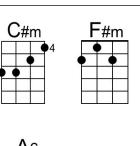
<mark>Outro</mark>

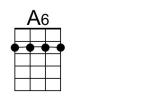
 F#m
 D
 E7
 F#m
 D
 E7
 |
 A6

 Oo-oo-oo
 oo
 <td









Do You Want To Know A Secret? (Lennon-McCartney, 1962) (D) Do You Want To Know A Secret? By The Beatles (1963) (E@124)

First Note: F

Intro (Flexible in tempo) Dm↓ Gm Dm ____You'll never know how much I really love you F Eb A7 | A7 ___You'll never know how much I really care

D F#m Fm | Em

1. Listen F#m Fm | Em D A7 Do you want to know a secret? D F#m Fm Em Eb A7 Do you promise not to tell? ____ whoa -oh -oh D F#m Fm | Em Closer D F#m Fm | Em A7 Let me whisper in your ear A7 G A7 Say the words you long to hea-ea-ear Bm **G** A7 I'm in love with you, Oo-oo-oo oo oo

D F#m Fm | Em

2. Listen do dah do A7 D F#m Fm | Em Do you want to know a secret? do dah do D F#m Fm Em Eb A7 Do you promise not to tell? ____ whoa -oh -oh D F#m Fm | Em Closer do dah do **A7** D F#m Fm | Em Let me whisper in your ear do dah do **A**7 **A7** G Say the words you long to hea-ea-ear Bm **G** A7 I'm in love with you, Oo-oo-oo oo oo

<mark>Bridge</mark>

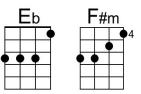
GEmBmAmI've known a secret for the week or twoGEmBmAmEm | A7Nobody knows just we two-oo-oo oooRepeat Verse 2

<mark>Outro</mark>

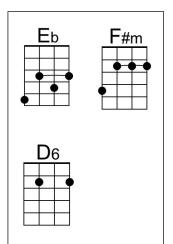
 Bm
 G
 A7 Bm
 G
 A7
 |
 D6

 Oo-oo-oo
 oo oo

 Oo-oo-oo
 oo oo







Do You Want To Know A Secret? (Lennon-McCartney, 1962) (G) Do You Want To Know A Secret? By The Beatles (1963) (E@124)

First Note: Bb

Intro(Flexible in tempo)Gm ↓Cm Gm_____You'll never know how much I really love youBbAb D7 | D7____You'll never know how much I really care

G Bm Bbm | Am **1.** Listen Bm Bbm | Am G **D7** Do you want to know a secret? G Bm Bbm Am Ab **D7** Do you promise not to tell? ____ whoa -oh -oh G Bm Bbm | Am Closer G Bm Bbm | Am **D7** Let me whisper in your ear **D7** D7 Say the words you long to hea-ea-ear Em **C D**7 I'm in love with you, Oo-oo-oo oo oo

G Bm Bbm | Am

2. Listen do dah do **D7** G Bm Bbm | Am Do you want to know a secret? do dah do G Bm Bbm Am Ab **D7** Do you promise not to tell? ___ whoa -oh -oh G Bm Bbm | Am Closer do dah do **D7** G Bm Bbm | Am Let me whisper in your ear do dah do **D7 D7** С Say the words you long to hea-ea-ear Em C D7 I'm in love with you, Oo-oo-oo oo oo

Bridge

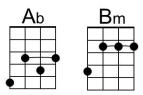
CAmEmDmI've known a secret for the week or twoCAmEmDmAm | D7Nobody knows just we two-oo-oo oooRepeat Verse 2

<mark>Outro</mark>

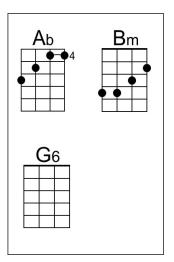
 Em
 C
 D7
 Em
 C
 D7
 |
 G6

 Oo-oo-oo
 oo oo

 Oo-oo-oo
 oo oo







Don't Pass Me By (Richard Starkey, ca. 1962) (C) Don't Pass Me By by Beatles (1968) (C @ 85)

<mark>Intro</mark> C | F | G | C

С I listen for your foot steps, coming up the drive Listen for you foot steps, but they don't arrive G Waiting for you knock, dear, on my old front door C | C | C | C I don't hear it. Does it mean you don't love me any-more? С I hear the clock a ticking on the mantel shelf See the hands a moving, but I'm by myself G I wonder where you are tonight, and why I'm by myself | C | C | C I don't see you. Does it mean you don't love me any-more? Chorus С Don't pass me by, don't make me cry, don't make me blue. 'Cause you know darling I love only you С You'll never know it hurt me so. How I hate to see you go F | F | F | F | C | C | C | C G | G | G | G Don't pass my by, don't make me cry. С I'm sorry that I doubted you. I was so unfair F You were in a car crash, and you lost you hair G You said that you would be late, about and hour or two C | C | C | C I said that's all right. I'm waiting here just waiting to hear from you. Chorus

Don't Pass Me By (Richard Starkey, ca. 1962) (F) Don't Pass Me By by Beatles (1968) (C @ 85)

<mark>Intro</mark> F | Bb | C | F

F I listen for your foot steps, coming up the drive Bb Listen for you foot steps, but they don't arrive С Waiting for you knock, dear, on my old front door F | F | F | F Bb I don't hear it. Does it mean you don't love me any-more? F I hear the clock a ticking on the mantel shelf Bb See the hands a moving, but I'm by myself С I wonder where you are tonight, and why I'm by myself Bb | F | F | F I don't see you. Does it mean you don't love me any-more? Chorus F Don't pass me by, don't make me cry, don't make me blue. Bb 'Cause you know darling I love only you F You'll never know it hurt me so. How I hate to see you go C | C | C | C Bb | Bb | Bb | Bb | F | F | F | F Don't pass my by, don't make me cry. F I'm sorry that I doubted you. I was so unfair Bb You were in a car crash, and you lost you hair С You said that you would be late, about and hour or two Bb F | F | F | F I said that's all right. I'm waiting here just waiting to hear from you. Chorus

Don't Pass Me By (Richard Starkey, ca. 1962) (G) Don't Pass Me By by Beatles (1968) (C @ 85)

<mark>Intro</mark> G | C | D | G

G I listen for your foot steps, coming up the drive С Listen for you foot steps, but they don't arrive Waiting for you knock, dear, on my old front door G | G | G | G I don't hear it. Does it mean you don't love me any-more? G I hear the clock a ticking on the mantel shelf See the hands a moving, but I'm by myself I wonder where you are tonight, and why I'm by myself | G | G | G I don't see you. Does it mean you don't love me any-more? Chorus Don't pass me by, don't make me cry, don't make me blue. 'Cause you know darling I love only you G You'll never know it hurt me so. How I hate to see you go C | C | C | C | G | G | G | G D | D | D | D don't make me cry. Don't pass my by, G I'm sorry that I doubted you. I was so unfair С You were in a car crash, and you lost you hair You said that you would be late, about and hour or two G | G | G | G I said that's all right. I'm waiting here just waiting to hear from you. Chorus

Drive My Car (Lennon / McCartney) Key C

C7 F7 Asked a girl what she wanted to be **C7 F7** She said baby, can't you see **C7 F7** I wanna be famous, a star on the screen **G7** But you can do something in between

Chorus:

Am **F7** Baby you can drive my car **F7** Am Yes I'm gonna be a star Am **D7** Baby you can drive my car G С G And maybe I love you

C7 F7 I told that girl that my prospects were good **C7 F7** And she said baby, it's understood **C7 F7** Working for peanuts is all very fine **G7** But I can show you a better time

(Chorus)

Instrumental Verse

(Chorus)

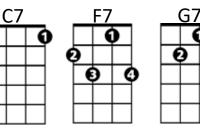
BARITONE С F7 G7 G C7 Am D7 ิด Ó 0000 ิด O ๏ 00 ହ G C

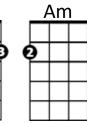
C7 F7 I told that girl I can start right away **C7** F7 And she said listen babe I got something to say **C7 F7** I got no car and it's breaking my heart **G7** But I've found a driver and that's a start

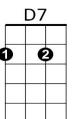
(Chorus)

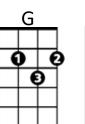
(Repeat to fade)

G **C7 F7** Beep beep'm beep beep yeah **C7 F7** Beep beep'm beep beep yeah

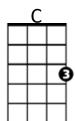








ิด



Drive My Car (Lennon / McCartney) Key D

D7G7Asked a girl what she wanted to beD7G7She said baby, can't you seeD7G7I wanna be famous, a star on the screenA7But you can do something in between

Chorus:

BmG7Baby you can drive my carBmG7Yes I'm gonna be a starBmE7Baby you can drive my carADADAnd maybe I love you

D7G7I told that girl that my prospects were goodD7G7And she said baby, it's understoodD7G7Working for peanuts is all very fineA7But I can show you a better time

<mark>(Chorus)</mark>

Instrumental Verse

<mark>(Chorus)</mark>

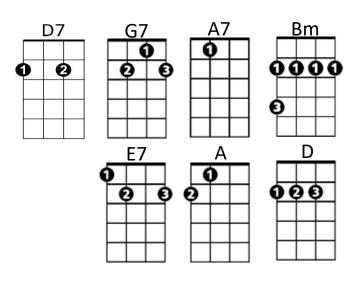
BARITONE D7 G7 A7 E7 D Bm А ิด ิด 0 F O 0 006 ื่อ ÐØ

D7G7I told a girl I can start right awayD7G7And she said listen babe I got something tosayD7G7I got no car and it's breaking my heartA7But I've found a driver and that's a start

<mark>(Chorus)</mark>

(Repeat to fade)

A D7 G7 Beep beep'm beep beep yeah D7 G7 Beep beep'm beep beep yeah



Drive My Car (Lennon / McCartney)

G7C7Asked a girl what she wanted to beG7C7She said baby, can't you seeG7C7I wanna be famous, a star on the screenD7But you can do something in between

Chorus:

EmC7Baby you can drive my carEmC7Yes I'm gonna be a starEmA7Baby you can drive my carDGDGAnd maybe I love you

G7C7I told that girl that my prospects were goodG7C7And she said baby, it's understoodG7C7Working for peanuts is all very fine
D7But I can show you a better time

<mark>(Chorus)</mark>

D G7 Beep beep'm beep beep yeah

Instrumental Verse

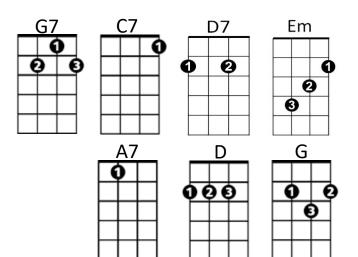
<mark>(Chorus)</mark>

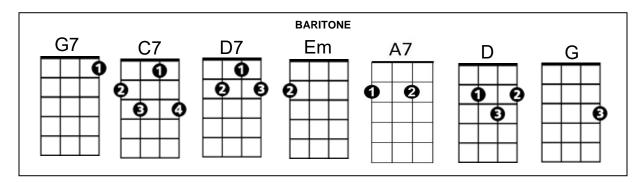
G7C7I told a girl I can start right awayG7C7And she said listen babe I got something tosayG7C7I got no car and it's breaking my heartD7But I've found a driver and that's a start

<mark>(Chorus)</mark>

(Repeat to fade)

D G7 C7 Beep beep'm beep beep yeah G7 C7 Beep beep'm beep beep yeah





Eight Days A Week (Lennon/McCartney, 1964) (C) Eight Days A Week by The Beatles (D @ 139)

Intro C | D7 | F | C

CD7FCOoh I need your love babe, guess you know it's true.CD7FCHope you need my love babe, just like I need you.

<mark>Chorus</mark>

AmFAmD7Hold me, love me, hold me, love me.D7FCCD7FCI ain't got nothin' but love babe, Eight days a week.

CD7FCLove you ev'ry day girl, always on my mind.CD7FCOne thing I can say girl, love you all the time.Chorus

Bridge

GAmEight days a week –I lo-o-ve you.D7FG7Eight days a week is not enough to show I care.

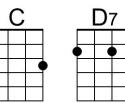
CD7FCOoh I need your love babe, guess you know it's true.CD7FCHope you need my love babe, just like I need you.Chorus

Repeat Bridge

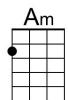
CD7FCLove you ev'ry day girl, always on my mind.CD7FCOne thing I can say girl, love you all the time.Chorus

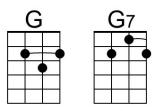
<mark>Outro</mark>

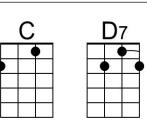
FCFC| C | D7 | F | CEight days a week,Eight days a week.(Hold)

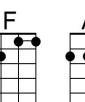


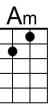


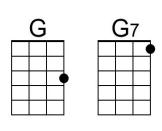












Eight Days A Week (Lennon/McCartney, 1964) (D) Eight Days A Week by The Beatles (D @ 139)

<mark>Intro</mark> D | E7 | G | D

DE7GDOoh I need your love babe, guess you know it's true.DE7GDHope you need my love babe, just like I need you.

<mark>Chorus</mark>

BmGBmE7Hold me, love me, hold me, love me.DE7GDI ain't got nothin' but love babe, Eight days a week.

DE7GDLove you ev'ry day girl, always on my mind.DE7GDOne thing I can say girl, love you all the time.Chorus

Bridge

ABmEight days a week – I lo-o-ve you.E7GA7Eight days a week is not enough to show I care.

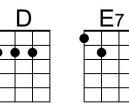
DE7GDOoh I need your love babe, guess you know it's true.DE7GDHope you need my love babe, just like I need you.Chorus

Repeat Bridge

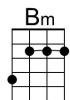
DE7GDLove you ev'ry day girl, always on my mind.DE7GDOne thing I can say girl, love you all the time.Chorus

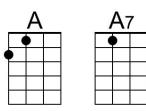
<mark>Outro</mark>

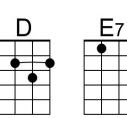
G	D	G	D	D	E7	G	D
Eight days a	week,	Eight	days a wee	k.	-	-	(<mark>Hold</mark>)

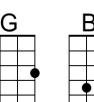




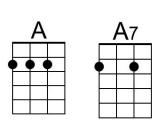












Eight Days A Week (Lennon/McCartney, 1964) (G) Eight Days A Week by The Beatles (D @ 139)

<mark>Intro</mark> G | A7 | C | G

GA7CGOoh I need your love babe, guess you know it's true.GA7CGHope you need my love babe, just like I need you.

<mark>Chorus</mark>

EmCEmA7Hold me, love me, hold me, love me.GA7CGI ain't got nothin' but love babe, Eight days a week.

GA7CGLove you ev'ry day girl, always on my mind.GA7CGCGOne thing I can say girl, love you all the time.Chorus

Bridge

DEmEight days a week -I lo-o-ve you.A7CD7Eight days a week is not enough to show I care.

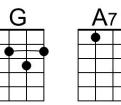
GA7CGOoh I need your love babe, guess you know it's true.GA7CGHope you need my love babe, just like I need you.Chorus

Repeat Bridge

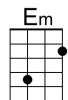
GA7CGLove you ev'ry day girl, always on my mind.GA7CGGOne thing I can say girl, love you all the time.Chorus

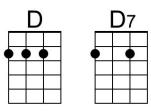
<mark>Outro</mark>

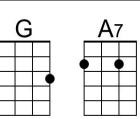
С	G	С	G	G	A7	C	G
Eight days a	a week,	Eight c		• •		•	(<mark>Hold</mark>)

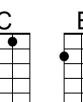




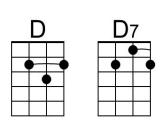




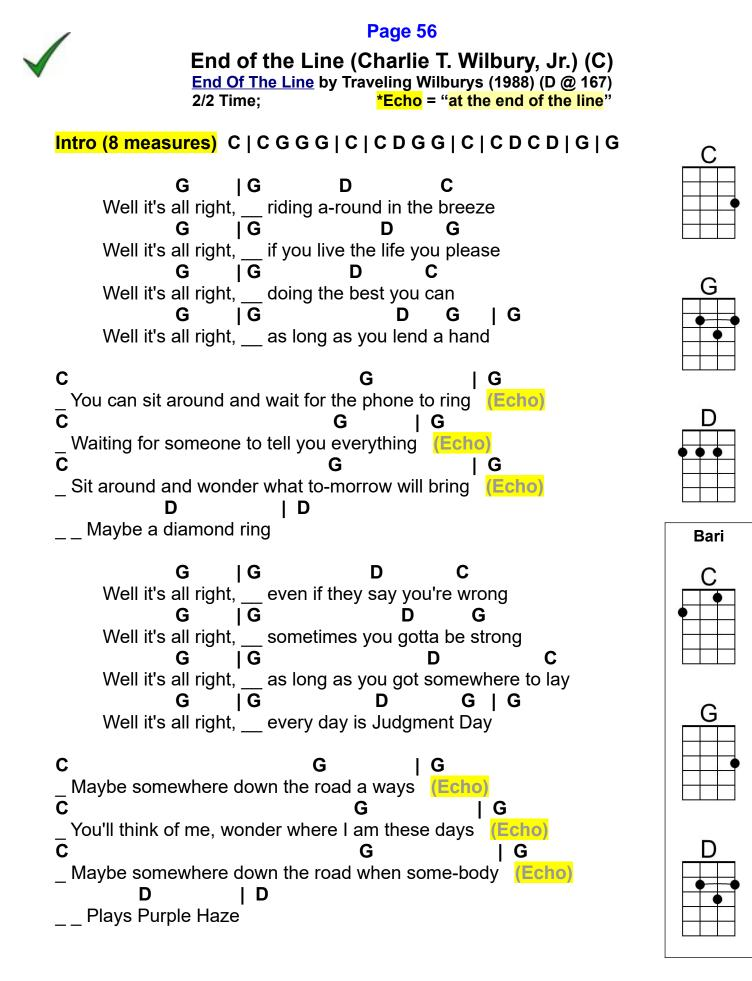








This page is intentionally blank

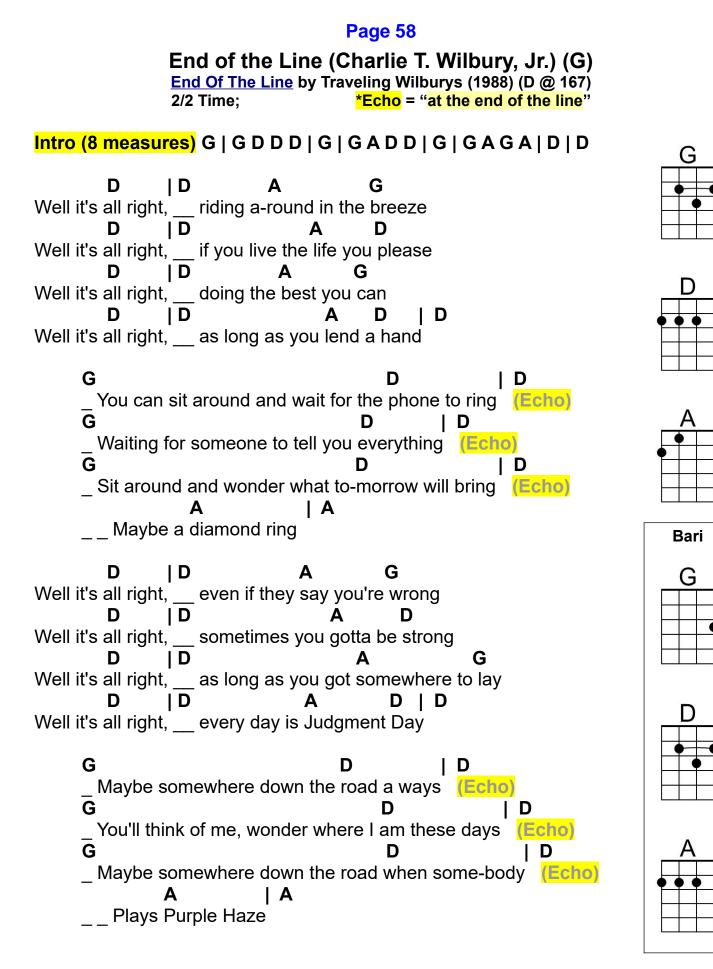


End of the Line (C) – Page 2

*Echo = "at the end of the line"

| G G D С __ even when push comes to shove Well it's all right, G I G D G Well it's all right, ___ if you've got someone to love | **G** D G ___ everything'll work out fine Well it's all right, | G GIG G Well it's all right, ____ we're going to the end of the line С G Don't have to be ashamed of the car I drive (Echo) С G I'm just glad to be here, happy to be alive (Echo) С G _ It don't matter if you're by my side (Echo) D I'm satisfied С G | **G** D Well it's all right, ____ even if you're old and gray | G G G D Well it's all right, ____ you still got something to say | G G D Well it's all right, remember to live and let live | G D G Well it's all right, ____ the best you can do is for-give С G | G D Well it's all right, ___ riding a-round in the breeze G | G D G _ if you live the life you please Well it's all right, | G G Well it's all right, ____ even if the sun don't shine I G **G** | **G** G D Well it's all right, we're going to the end of the line

<mark>Outro</mark> C|G|C|G|C|DC|G



End of the Line (G) – Page 2

*Echo = "at the end of the line"

I D G D Α even when push comes to shove Well it's all right, D I D D Well it's all right, ___ if you've got someone to love I D G D Α Well it's all right, ____ everything'll work out fine I D DID D Well it's all right, ____ we're going to the end of the line G D Don't have to be ashamed of the car I drive (Echo) G D I'm just glad to be here, happy to be alive (Echo) G D _ It don't matter if you're by my side (Echo) I'm satisfied G D Well it's all right, even if you're old and gray D | D D Α Well it's all right, you still got something to say | D D Α Well it's all right, ___ remember to live and let live | D D Well it's all right, ____ the best you can do is for-give G D | D Α Well it's all right, ___ riding a-round in the breeze D I D Α D Well it's all right, ___ if you live the life you please I D Α Well it's all right, ____ even if the sun don't shine D | D | D D Well it's all right, we're going to the end of the line

<mark>Outro</mark> G | D | G | D | G | A G | D

Everybody's Trying To Be My Baby (Attrib. To Carl Perkins, 1957) (A) Everybody's Trying To Be My Baby by The Beatles (1964) (E @ 170) Everybody's Trying To Be My Baby by Carl Perkins (1957) (E @ 180), based on Everybody's Trying To Be My Baby by Rex Griffin (1936) (F) **A7** Α Well they took some honey from a tree, dressed it up and they called it me **Chorus D7** Α Everybody's trying to be my baby, everybody's trying to be my baby. **E7 D7 A | A** Everybody's trying to be my baby, now Α **A7** Woke up last night, half past four, fifty women knocking on my door. **Chorus Optional Instrumental Chorus A7** Α Went out last night, I didn't stay late, 'fore I got home I had nineteen dates. **Chorus**

Optional Instrumental Chorus (2x)

A A7 Went out last night, I didn't stay late, 'fore I got home I had nineteen dates. Chorus A A7

Well they took some honey from a tree, dressed it up and they called it me. Chorus

Page 61 Everybody's Trying To Be My Baby (Attrib. To Carl Perkins, 1957) (E) Everybody's Trying To Be My Baby by The Beatles (1964) (E @ 170) Everybody's Trying To Be My Baby by Carl Perkins (1957) (E @ 180), based on Everybody's Trying To Be My Baby by Rex Griffin (1936) (F) Ε **E7** Well they took some honey from a tree, dressed it up and they called it me **Chorus A7** Ε Everybody's trying to be my baby, everybody's trying to be my baby. **B7 A7** EIE Everybody's trying to be my baby, now Ε **E7** Woke up last night, half past four, fifty women knocking on my door. **Chorus Optional Instrumental Chorus** Ε **E7** Went out last night, I didn't stay late, 'fore I got home I had nineteen dates. **Chorus Optional Instrumental Chorus (2x)** Ε **E7** Went out last night, I didn't stay late, 'fore I got home I had nineteen dates. **Chorus**

E E7 Well they took some honey from a tree, dressed it up and they called it me Chorus

For You Blue (George Harrison, 1968) (C) For You Blue by The Beatles (1970) (D) For You Blue by The Beatles (1970) ("Naked") Written for Patti Boyd – Flip side of "The Long and Winding Road," the last Beatles single released in the US by the Beatles, a "double-sided" hit record.

<mark>Intro</mark> C | F6/3 | D7 | G7 | G7

C7F7C7C7C7Be-cause you're sweet and lovely girl, I love you.F7C7C7Be-cause you're sweet and lovely girl, It's trueG7F7CFG7F7CFI love you more that ever girl, I do.

C7F7C7C7I want you in the morning girl, I love you.F7C7F7C7I want you at the moment, I feel blue.G7F7I m living every moment girl, for you.

Optional Instrumental Verses (2x)

 C7
 F7
 C7
 C7
 C7

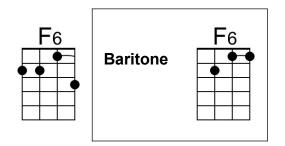
 I've loved you from the moment I saw you.
 F7
 C7
 C7
 C7

 F7
 C7
 C7
 C7
 C7

 You looked at me, that's all you had to do.
 G7
 F7
 I C F | G7

 I feel it now, I hope you feel it too.
 I c F | G7
 I content to content

C7F7C7C7Be-cause you're sweet and lovely girl, I love you.F7C7Be-cause you're sweet and lovely girl, It's trueG7F7I love you more that ever girl, I do.



For You Blue (George Harrison, 1968) (F) For You Blue by The Beatles (1970) (D) For You Blue by The Beatles (1970) ("Naked") Written for Patti Boyd – Flip side of "The Long and Winding Road," the last Beatles single released in the US by the Beatles, a "double-sided" hit record.

<mark>Intro</mark> F | Bb6/3 | G7 | C7 | C7

F7Bb7F7F7Be-cause you're sweet and lovely girl, I love you.Bb7F7F7Be-cause you're sweet and lovely girl, It's trueC7Bb7FBb7FBbC7I love you more that ever girl, I do.

F7Bb7F7F7I want you in the morning girl, I love you.Bb7F7F7F7I want you at the moment, I feel blue.C7Bb7I m living every moment girl, for you.

Optional Instrumental Verses (2x)

 F7
 Bb7
 F7
 F7
 F7

 I've loved you from the moment I saw you.
 Bb7
 F7
 F7

 Bb7
 F7
 F7
 F7

 You looked at me, that's all you had to do.
 F7
 F7

 C7
 Bb7
 F Bb
 C7

 I feel it now, I hope you feel it too.
 F7
 F7

F7Bb7F7F7Be-cause you're sweet and lovely girl, I love you.Bb7F7F7F7Be-cause you're sweet and lovely girl, It's trueC7Bb7Bb7FI love you more that ever girl, I do.



For You Blue (George Harrison, 1968) (G) For You Blue by The Beatles (1970) (D) For You Blue by The Beatles (1970) ("Naked") Written for Patti Boyd – Flip side of "The Long and Winding Road," the last Beatles single released in the US by the Beatles, a "double-sided" hit record.

<mark>Intro</mark> G | C6/3 | A7 | D7 | D7

G7G7G7G7Be-cause you're sweet and lovely girl, I love you.C7G7G7Be-cause you're sweet and lovely girl, It's trueD7C7G7I love you more that ever girl, I do.

G7C7G7G7G7I want you in the morning girl, I love you.C7G7G7I want you at the moment, I feel blue.D7C7I G C | D7I'm living every moment girl, for you.

Optional Instrumental Verses (2x)

 G7
 G7
 G7
 G7
 G7

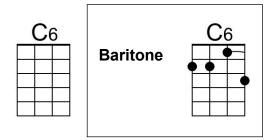
 I've loved you from the moment I saw you.
 C7
 G7
 G7
 G7

 C7
 G7
 G7
 G7
 G7

 You looked at me, that's all you had to do.
 D7
 C7
 I G C | D7

 I feel it now, I hope you feel it too.
 I feel it too.
 I feel it too.

G7G7G7G7Be-cause you're sweet and lovely girl, I love you.C7G7G7Be-cause you're sweet and lovely girl, It's trueD7C7G7I love you more that ever girl, I do.



From Me To You (Lennon & McCartney) (C)

Page 65

From Me To You by The Beatles (1963) (C @ 136)

From Me To You by The Beatles (Live at Washington Colosseum, Feb. 11, 1964)

Intro C (<mark>Single Strum</mark>)			
Č	Am	С	Am
Da-da da da-da dun	ı dun da.	Da-da da da-da	dun dun da.
C	Δm	С	G7

G7 1. If there's anything that you want. If there's anything I can do. **F7** Am **G7** С С Just call on me, and I'll send it along, with love from me to you.

С	Am	С		G7	
2. I got everything that you want, like a heart that's oh so true.					
F7	Am	С	G7	C (C7)	
Just call on me, and I'll send it along, with love from me to you.					

Bridge

Gm **C7** F (C7) **(F)** I got arms that long to hold you, and keep you by my side. **D7** Gaug G I got lips that long to kiss you, and keep you satis-fied, ooo.

Repeat Verse 1

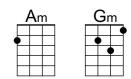
(Instrumental with echo)

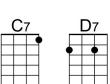
С Am If there's anything that you want (from me) С **G7** If there's anything I can do (to you) (Vocal) **F7** Am Just call on me, and I'll send it along С **G7** C (C7) With love from me to you

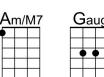
Bridge. Repeat Verse 1.

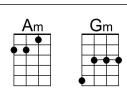
Outro

G7 Am С С If there's anything that you want. If there's anything I can do. Am **F7 G7** Am Just call on me, and I'll send it along, with love from me to you. Am/M7 С Am С Am To you! To you! To you! (Da-da daa da-da dun dun daa.)











	D	7	

Am/M7	Gaug
	•
	•

From Me To You (Lennon & McCartney) (F)

From Me To You by The Beatles (1963) (C @ 136)

From Me To You by The Beatles (Live at Washington Colosseum, Feb. 11, 1964)

Intro F (<mark>Single Strum</mark>)			
F	Dm	F	Dm
Da-da da da-da dun	dun da.	Da-da da da-da	dun dun da.

F Dm F **C7 1.** If there's anything that you want. If there's anything I can do. Bb7 F - C7 Dm F **C7** Just call on me, and I'll send it along, with love from me to you.

F	Dm	F	(C7	
2. I got everything that you want, like a heart that's oh so true.					
Bb7	Dm	F	C7	F (F7)	
				\ /	

Bridge

Cm **F7** Bb (F7) **(Bb)** I got arms that long to hold you, and keep you by my side. **G7** Caug I got lips that long to kiss you, and keep you satis-fied, ooo.

Repeat Verse 1

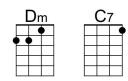
(Instrumental with echo)


F Dm If there's anything that you want (from me) F **C7** If there's anything I can do (to you) (Vocal) Bb7 Dm Just call on me, and I'll send it along F **C7** F (F7) With love from me to you.

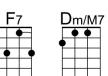
Bridge. Repeat Verse 1.

Outro

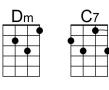
C7 Dm If there's anything that you want. If there's anything I can do. Dm **C7** Bb Dm Just call on me, and I'll send it along, with love from me to you. Dm/M7 Dm F Dm F To you! To you! To you! (Da-da daa da-da dun dun daa.)





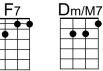


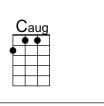












Page 66

From Me To You (Lennon & McCartney) (G) From Me To You by The Beatles (1963) (C @ 136)

From Me To You by The Beatles (Live at Washington Colosseum, Feb. 11, 1964)

Intro G (Single Strum)

GEmGEmDa-da da da-da dun dun da.Da-da da da-da dun dun da.

G Em G **D7 1.** If there's anything that you want. If there's anything I can do. **C7** Em **D7** G - D7 G Just call on me, and I'll send it along, with love from me to you. Em **D7** G **2.** I got everything that you want, like a heart that's oh so true. Em **D7** G (G7) G Just call on me, and I'll send it along, with love from me to you.

<mark>Bridge</mark>

DmG7C(G7)(C)I got arms that long to hold you, and keep you by my side.A7DDaugI got lips that long to kiss you, and keep you satis-fied, ooo.

Repeat Verse 1


(Instrumental with echo) G Em If there's anything that you want (from me) G D7 If there's anything I can do (to you) (Vocal) C7 Em Just call on me, and I'll send it along G D7 G (G7) With love from me to you.

Bridge. Repeat Verse 1.

<mark>Outro</mark>

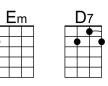
D7 Em G G If there's anything that you want. If there's anything I can do. С Em **D7** Em G Just call on me, and I'll send it along, with love from me to you. Em/M7 Em G Em G To you! To you! To you! (Da-da daa da-da dun dun daa.)

Em D7



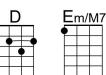


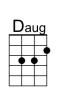




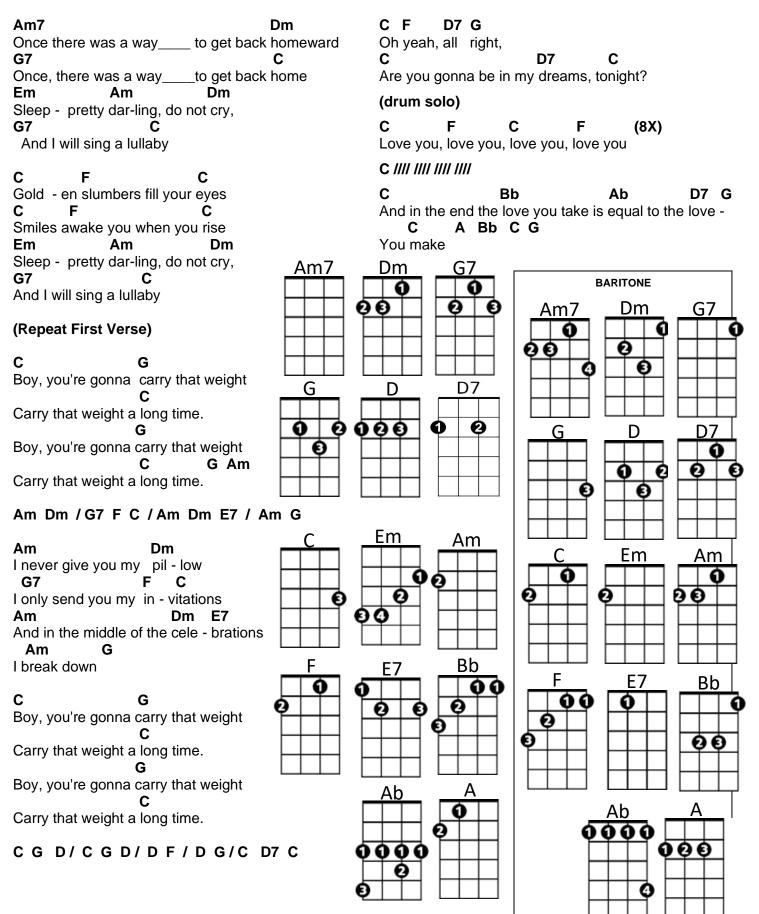






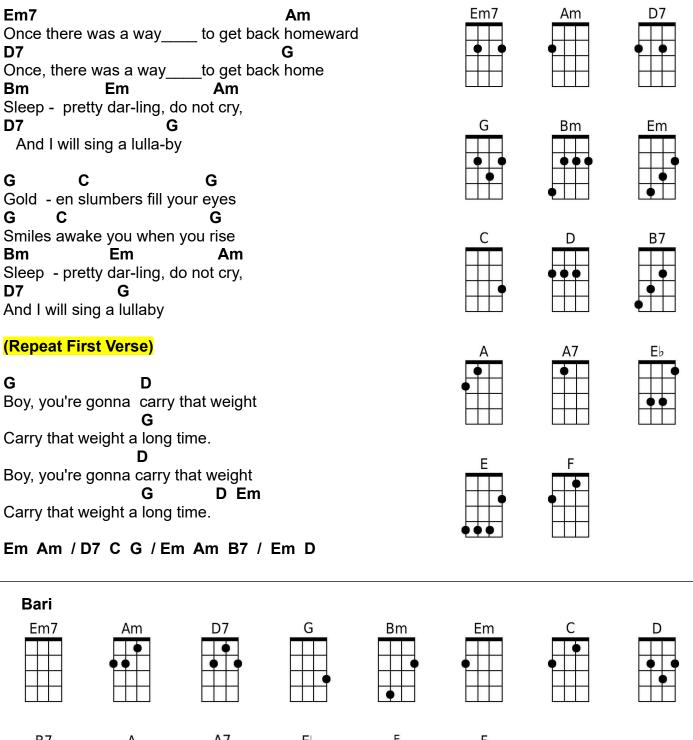


Golden Slumbers / Carry that Weight / The End (Lennon/McCartney)



This page is intentionally blank

Golden Slumbers / Carry that Weight / The End (Lennon/McCartney) (Em)



Golden Slumbers / Carry that Weight / The End – 2

EmAmI never give you mypil - lowD7CD7CI only send you myin - vitationsEmAmAnd in the middle of the cele - brationsEmDI break down

GDBoy, you're gonna carry that weightGCarry that weight a long time.DBoy, you're gonna carry that weightGCarry that weight a long time.

G D A/G D A/A C/A D/G A7 G

GCA7DGOh yeah, allright, are you gonna be in my dreams, tonight?

(drum solo)

CFCF(8X)Love you, love you, love you, love youlove youlove youlove you

G //// //// ////

GFEbA7DAnd in the end the love you take is equal to the love -GEFGDYou make

Good Day Sunshine (Lennon & McCartney) (C) Good Day Sunshine by the Beatles (A @ 117)

Intro (4 measures) G (2x last time) Chorus Α D Α **G7** D Good day sunshine, good day sunshine, good day sunshine. С **A7 D7** I need to laugh and when the sun is out G С I've got something I can laugh about A7 **D7** in a special way I feel good G С I'm in love, and it's a sunny day. Chorus C A7 **D7** We take a walk, the sun is shining down G С Burns my feet as they touch the ground (Instrumental last two lines of verse) A7 **D7** I feel good in a special way С G I'm in love, and it's a sunny day. Chorus **C** A7 **D7** beneath a shady tree And then we lie С G I love her and she's loving me **A7 D7** She feels good, she knows she's looking fine G С I'm so proud to know that she is mine. **Chorus (2x)**

Outro (2x) Ab7 Good day sunshine (*Good day sunshine*).

Good Day Sunshine (Lennon & McCartney) (G) Good Day Sunshine by the Beatles (A @ 117)

Intro (4 measures) D (2x last time) Chorus Ε Ε Α **D7** Α Good day sunshine, good day sunshine, good day sunshine. G **E7 A7** I need to laugh and when the sun is out D G I've got something I can laugh about **E7 A7** in a special way I feel good D G I'm in love, and it's a sunny day. Chorus G E7 **A7** We take a walk, the sun is shining down D G Burns my feet as they touch the ground (Instrumental last two lines of verse) E7 **A7** I feel good in a special way D G I'm in love, and it's a sunny day. Chorus **G E7 A7** beneath a shady tree And then we lie D G I love her and she's loving me **A7 E7** She feels good, she knows she's looking fine D G I'm so proud to know that she is mine. **Chorus (2x)**

Outro (2x) Eb7 Good day sunshine (*Good day sunshine*).

Hello, Goodbye (Lennon & McCartney, 1967) (C) Hello, Goodbye by The Beatles from "Magical Mystery Tour" (1967) (C @ 99)

First Note: B

DmCGAmGAmYou say yes, I say no. You say stop and I say go, go, go.GFCGFCOh, no - You say good-bye and I say hel-lo.

Chorus

Am -Am7FAbCHello, hel-lo.I don't know why you say good-bye I say hel-lo.Am -Am7FAbCHello, hel-lo.I don't know why you say good-bye I say hel-lo.

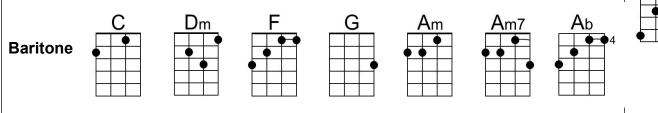
DmCGAmGAmI say high, _ you say low.You say why, and I say I don't know.GGFCGGFCCCCOh, no - You say good-bye and I say hel-lo.ChorusCC

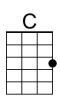
Dm CG_____ Why, why, why, why, why, why, why, whyAmGAmGDo you say good bye good-bye, bye, bye, bye, byeGGFCOh, no - You say good-bye and I say hel-lo.

DmCGAmGAmYou say yes, I say no.You say stop and I say go, go, go.GFCGFCCCCOh, no - You say good-bye and I say hel-lo.ChorusCC

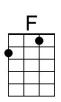
<mark>Outro</mark>

Am -Am7FAbCHello, hel-lo.I don't know why you say good-bye I say hel-lo.Ab $C \mid Ab \mid Ab \mid F \mid C \mid C$ Oo-ooh oh-ohh oh – ohh, helll-loooo.C $\mid C$ Hey, la, hey a-loh-a.(3x)









		G	
	_		
-	_		

	ŀ	٩n	n	
(
8				
8				
ļ				

Α	١m	7	



Hello, Goodbye (Lennon & McCartney, 1967) (G) Hello, Goodbye by The Beatles from "Magical Mystery Tour" (1967) (C @ 99)

First Note: F#

AmGDEmDEmYou say yes, I say no. You say stop and I say go, go, go.DCGDDCGOh, no - You say good-bye and I say hel-lo.Say say hel-lo.

<mark>Chorus</mark>

Em -Em7CEbGHello, hel-lo.I don't know why you say good-bye I say hel-lo.Em -Em7CEbGHello, hel-lo.I don't know why you say good-bye I say hel-lo.

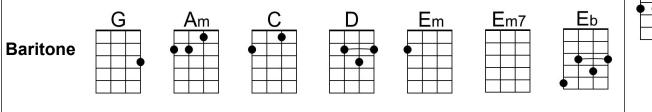
AmGDEmDEmI say high, _ you say low.You say why, and I say I don't know.DDCGOh, no - You say good-bye and I say hel-lo.Chorus

Am GD____Why, why, why, why, why, whyEmDD you say good bye good-bye, bye, bye, byeDDCGOh, no - You say good-bye and I say hel-lo.

AmGDEmDEmYou say yes, I say no.You say stop and I say go, go, go.DCGDCGOh, no - You say good-bye and I say hel-lo.Chorus

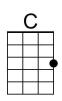
<mark>Outro</mark>

Em -Em7CEbGHello, hel-lo.I don't know why you say good-bye I say hel-lo.Eb $G \mid Eb \mid Eb \mid C \mid G \mid G$ Oo-ooh oh-ohh oh – ohh, helll-loooo.G| GHey, Ia, hey a-loh-a.(3x)



G





	C)		
_			2	
				l

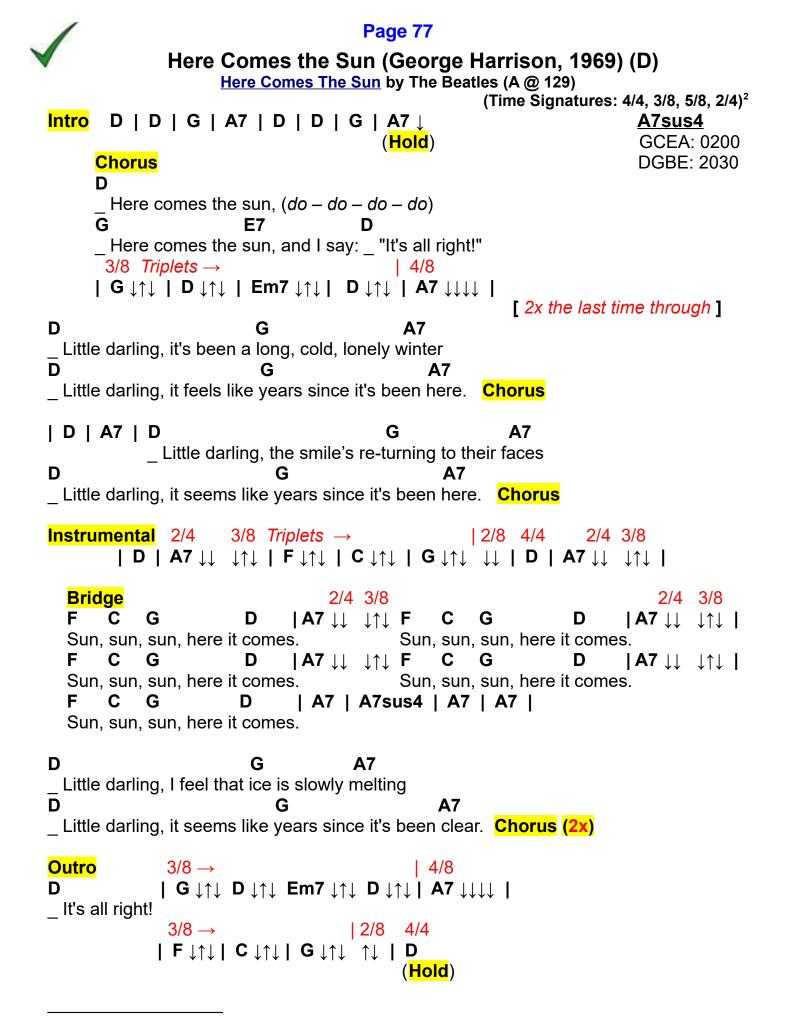


E	m	זי	
)

	E۱	C	
		•)
•			
2			

Page 76 Here Comes the Sun (George Harrison, 1969) (A) Here Comes The Sun by The Beatles (A @ 129) (Time Signatures: 4/4, 3/8, 5/8, 2/4)¹ Intro A | A | D | E7 | A | A | D | E7 ↓ E7sus4 (Hold) GCEA: 4200 Chorus DGBE: 0200 Α Here comes the sun, (do - do - do - do)**B7** D _ Here comes the sun, and I say: _ "It's all right!" 3/8 Triplets \rightarrow | 4/8 $| \mathbf{D} \downarrow \uparrow \downarrow | \mathbf{A} \downarrow \uparrow \downarrow | \mathbf{Bm7} \downarrow \uparrow \downarrow | \mathbf{A} \downarrow \uparrow \downarrow | \mathbf{E7} \downarrow \downarrow \downarrow \downarrow |$ [2x the last time through] Α E7 Little darling, it's been a long, cold, lonely winter Α D **E7** Little darling, it feels like years since it's been here. Chorus D **E7** | A | E7 | A _ Little darling, the smile's re-turning to their faces Α П E7 Little darling, it seems like years since it's been here. Chorus Instrumental 2/4 3/8 Triplets \rightarrow | 2/8 4/4 2/4 3/8 $| \mathbf{A} | \mathbf{E7} \downarrow \downarrow \downarrow \uparrow \downarrow | \mathbf{C} \downarrow \uparrow \downarrow | \mathbf{G} \downarrow \uparrow \downarrow | \mathbf{D} \downarrow \uparrow \downarrow \downarrow | \mathbf{A} | \mathbf{E7} \downarrow \downarrow \downarrow \uparrow \downarrow |$ 2/4 3/8 **Bridge** 2/4 3/8 IE7 ↓↓ ↓↑↓ C С G G D I E7 ↓↓ D Α Α ↓↑↓ I Sun, sun, sun, here it comes. Sun, sun, sun, here it comes. С G D Α | E7 ↓↓ ↓↑↓ C G D Α | E7 ↓↓ ↓↑↓ | Sun, sun, sun, here it comes. Sun, sun, sun, here it comes. С G | E7 | E7sus4 | E7 | E7 | D Α Sun, sun, sun, here it comes. **E7** D Α Little darling, I feel that ice is slowly melting **E7** Α Π Little darling, it seems like years since it's been clear. Chorus (2x) Outro $3/8 \rightarrow$ | 4/8 $| D \downarrow \uparrow \downarrow A \downarrow \uparrow \downarrow Bm7 \downarrow \uparrow \downarrow A \downarrow \uparrow \downarrow | E7 \downarrow \downarrow \downarrow \downarrow |$ Α It's all right! 3/8 → | 2/8 4/4 $| C \downarrow \uparrow \downarrow | G \downarrow \uparrow \downarrow | D \downarrow \uparrow \downarrow | \uparrow \downarrow | A$ (Hold)

¹ This is one of many interpretations of the time signatures used by Mr. Harrison in this song.



² This is one of many interpretations of the time signatures used by Mr. Harrison in this song.

Here, There and Everywhere (John Lennon / Paul McCartney)

С Em Eb Dm G7 To lead a better life ~ I need my love to be here

F С Dm Em С Dm Here, making each day of the year Em7 F Bm7 **E7** Changing my life with a wave of her hand Bm7 E7 Am Dm **G7** Nobody can deny that there's something there

С Dm Em С Dm F running my hands through her hair There. Em7 Bm7 F **E7** Both of us thinking how good it can be Bm7 E7 Am Dm **G7** Someone is speaking but she doesn't know he's there

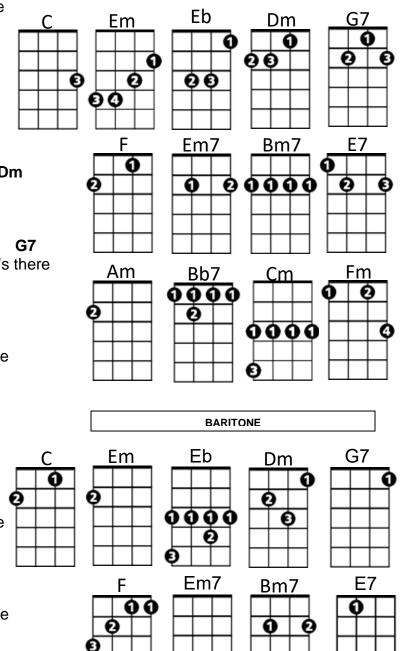
Bb7 Eb Cm I want her everywhere Fm **G7** Cm And if she's beside me I know I need never care Fm **G7** But to love her is to need her

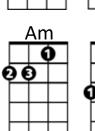
С Dm Em F Dm С Everywhere, knowing that love is to share Em7 F Bm7 **E7** Each one believing that love never dies Bm7 **E7** Am Dm **G7** Watching her eyes and hoping I'm always there

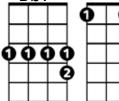
Bb7 Eb Cm

I want her everywhere **G7** Fm Cm And if she's beside me I know I need never care Fm **G7** But to love her is to need her

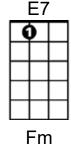
F С С Dm Em Dm Everywhere, knowing that love is to share Em7 F Bm7 **E7** Each one believing that love never dies Am Dm **G7** Bm7 **E7** Watching her eyes and hoping I'm always there Em F С Dm I will be there. and everywhere С Em F Dm С Here, there and everywhere

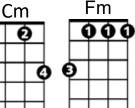






Bb7





Page 79 I Feel Fine (Lennon / McCartney)

n

Intro: C Bb G

G

Baby's good to me, you know,

She's happy as can be, you know, she said so. **C7 G** I'm in love with her and I feel fine.

G

Baby says she's mine, you know,

D She tells me all the time, you know, she said so. C7 G I'm in love with her and I feel fine.

GBmCD7I'm so glad that she's my little girl.GBmAmD7She's so glad, she's telling all the world.

G

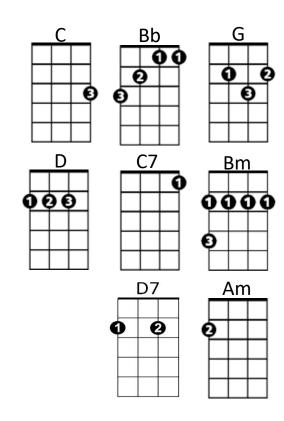
That her ba by buys her things, you know,

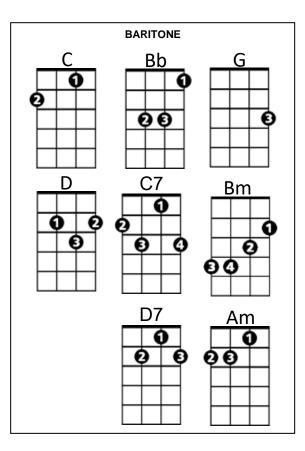
D He buys her diamond rings, you know, she said so. D7 C7 G She's in love with me and I feel fine.

Instrumental verse

Repeat from 2d verse

D7 C7 G She's in love with me and I feel fine.





I Saw Her Standing There (John Lennon & Paul McCartney, 1963) (C) <u>I Saw Her Standing There</u> by The Beatles (E @ 160) <u>I Saw Her Standing There</u> by The Beatles (The Ed Sullivan Show, Feb. 9, 1964)

Toaw her Standing mere by the Beatles (the Ed Sullivan Show, res.

Intro (Spoken) "1 2 3 4" (Then) C (4 measures)

CF71. Well she was just seventeen, you know what I mean,
CG | G7And the way she looked was way beyond com-pare.
CC C7CC7FAbSo how could I dance with an-other, ooooh
CG7CG7CVhen I saw her standing there.

F7 С 2. Well she looked at me, and I, I could see, G | G7 С That be-fore too long, I'd fall in love with her. F Ab С **C7** She wouldn't dance with an-other, ooooh **G7** С С When I saw her standing there.

Bridge

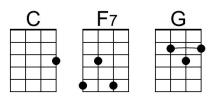
F7 Well my heart went boom when I crossed that room G7 | G7 | F7 And I held her hand in mine.


С

3. Whoa we danced through the night **F7** And we held each other tight G | G7 С And be-fore too long I fell in love with her. F Ab С **C7** Now I'll never dance with an-other, ooooh С **G7** С | C7 When I saw her standing there. Repeat from Bridge

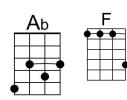
<mark>Outro</mark>

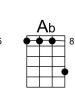
CG7COh, since I saw her standing there.CG7F7F7C ↓Yeah well, since I saw her standing there.(Hold)

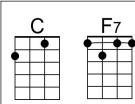


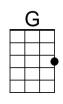




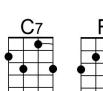


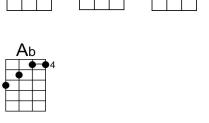












I Saw Her Standing There (John Lennon & Paul McCartney, 1963) (F) <u>I Saw Her Standing There</u> by The Beatles (E @ 160)

I Saw Her Standing There by The Beatles (The Ed Sullivan Show, Feb. 9, 1964)

Intro (Spoken) "1 2 3 4" (Then) F (4 measures)

FBb71. Well she was just seventeen, you know what I mean,
FFCAnd the way she looked was way beyond com-pare.
FFF7BbDbSo how could I dance with an-other, ooooh
FFC7FFKFFFFFFKFFFFFBKSo how could I dance with an-other, ooooh
FFFFKKK<

FBb72. Well she looked at me, and I, I could see,
FFC | C7That be-fore too long, I'd fall in love with her.FF7BbDbShe wouldn't dance with an-other, ooooh
FFC7FFWhen I saw her standing there.

Bridge

Bb7

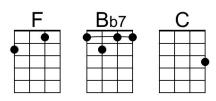
Well my heart went boom when I crossed that room **C7** | **C7** | **Bb7** And I held her hand in mine.

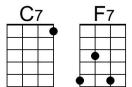
F

3. Whoa we danced through the night Bb7 And we held each other tight C | C7 F And be-fore too long I fell in love with her. F **F7** Bb Db Now I'll never dance with an-other, oooh F F | F7 **C7** When I saw her standing there. **Repeat from Bridge**

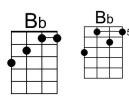
<mark>Outro</mark>

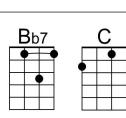
FC7FOh, since I saw her standing there.FC7FC7Bb7 | Bb7 | F↓Yeah well, since I saw her standing there.(Hold)





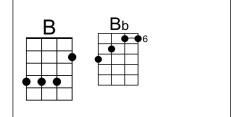












I Saw Her Standing There (John Lennon & Paul McCartney, 1963) (G) <u>I Saw Her Standing There</u> by The Beatles (E @ 160)

I Saw Her Standing There by The Beatles (The Ed Sullivan Show, Feb. 9, 1964)

Intro (Spoken) "1 2 3 4" (Then) G (4 measures)

GC71. Well she was just seventeen, you know what I mean,
GD | D7And the way she looked was way beyond com-pare.
GG7CGG7CEbSo how could I dance with an-other, ooooh
GD7GGWhen I saw her standing there.G7C

C7 G 2. Well she looked at me, and I, I could see, D | D7 G That be-fore too long, I'd fall in love with her. **G7** G С Eb She wouldn't dance with an-other, ooooh G **D7** G | G When I saw her standing there.

Bridge

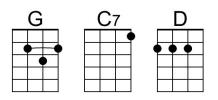
C7 Well my heart went boom when I crossed that room D7 | D7 | C7 And I held her hand in mine.


G

3. Whoa we danced through the night **C7** And we held each other tight D | D7 G And be-fore too long I fell in love with her. **G7** Eb G С Now I'll never dance with an-other, oooh G **D7** G | G7 When I saw her standing there. Repeat from Bridge

<mark>Outro</mark>

GD7GOh, since I saw her standing there.GD7C7 | C7 | G ↓Yeah well, since I saw her standing there.(Hold)



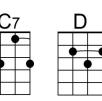






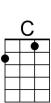
G

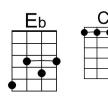












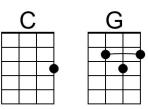


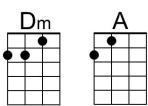


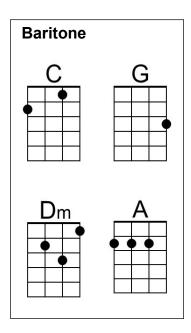
I Wanna Be Your Man (Paul McCartney & John Lennon) (C) <u>I Wanna Be Your Man</u> by The Beatles (E)

Intro (Single Strum) C

C I wanna be your lover, baby, I wanna be your man. C I wanna be your lover, baby, I wanna be your man. C Love you like no other, baby, like no other can. C Love you like no other, baby, like no other can.







Chorus

NC Dm – G ___ I wanna be your man ___ I wanna be your man Dm – G ___ I wanna be your man, ___ C __ I wanna be your man.

C

Tell me that you love me, baby, let me understand. C G C Tell me that you love me, baby, I wanna be your man. C I wanna be your lover, baby, I wanna be your man. C G C I wanna be your lover, baby, I wanna be your man. Chorus

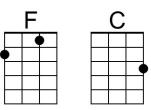
Repeat Verse 1 and Chorus

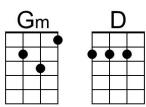
Outro C I wanna be your man. I wanna be your man. C I wanna be your man. I wanna be your man.

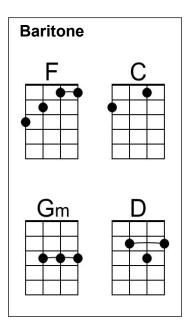
I Wanna Be Your Man (Paul McCartney & John Lennon) (F) I Wanna Be Your Man by The Beatles (E)

Intro (Single Strum) F

FI wanna be your lover, baby, I wanna be your man.FI wanna be your lover, baby, I wanna be your man.FLove you like no other, baby, like no other can.FLove you like no other, baby, like no other can.FLove you like no other, baby, like no other can.







Chorus NC Gm – C I wanna be your man F – D I wanna be your man Gm – C I wanna be your man, F I wanna be your man.

F

Tell me that you love me, baby, let me understand. F C F Tell me that you love me, baby, I wanna be your man. F I wanna be your lover, baby, I wanna be your man. F C F I wanna be your lover, baby, I wanna be your man. Chorus

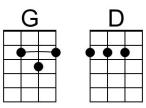
Repeat Verse 1 and Chorus

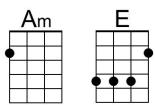
Outro F I wanna be your man. I wanna be your man. F I wanna be your man. I wanna be your man.

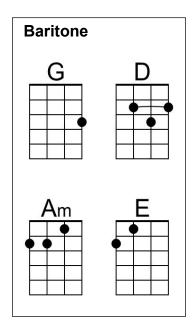
I Wanna Be Your Man (Paul McCartney & John Lennon) (G) I Wanna Be Your Man by The Beatles (E)

Intro (Single Strum) G

G I wanna be your lover, baby, I wanna be your man. G I wanna be your lover, baby, I wanna be your man. G Love you like no other, baby, like no other can. G Love you like no other, baby, like no other can.







Chorus NC Am – D I wanna be your man G – E I wanna be your man Am – D I wanna be your man, G I wanna be your man.

G

Tell me that you love me, baby, let me understand. **G D G**Tell me that you love me, baby, I wanna be your man. **G**I wanna be your lover, baby, I wanna be your man. **G D G**I wanna be your lover, baby, I wanna be your man. **Chorus**

Repeat Verse 1 and Chorus

Outro G I wanna be your man. I wanna be your man. G I wanna be your man. I wanna be your man.

I Want To Hold Your Hand (C)

Lennon-McCartney, 1963 – <u>I Want To Hold Your Hand</u> by The Beatles (G @ 131) <u>I Want To Hold Your Hand</u> by The Beatles, The Ed Sullivan Show, Feb. 9, 1964

<mark>Intro</mark> F↓ F↓ G | . F↓ F↓ G | . F↓ F↓ G | G | G7

G7 **E7 G7** С Am Oh yeah I'll . tell you something, I think you'll under-stand. С **G7** Am **E7** When I. say that something, I want to hold your hand. F **G7** С Am I want to hold your ha-a-a-a-a-and, **G7** С I want to hold your hand.

CG7 AmE7Oh please . say to me, ____ you'll let me be your man.CG7 AmAnd please . say to me, ____ you'll let me hold your hand.FG7CAmFG7Oh let me hold your hand, ___ I want to hold your hand.

Bridge


GmCFDm_____And when I touch you I feel happy in-side.GmCF_____It's such a feeling that my love,GFGGI can't hide, I can't hide, I can't hide.

CG7AmE7Yeah you . got that something, ___ I think you'll under-stand.CG7AmE7When I . say that something, ___ I want to hold your hand.

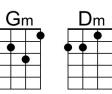
F	G7	С	Am	F	G7	С
1. _Iwar	it to hold yo	our ha-	a-a-and.	_lwa	ant to hold yo	our hand.
					Repeat from	m Bridge
•						

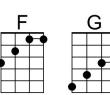
FG7CAmFG7E72. _ I want to hold your ha-a-a-and. _ I want to hold your hand.I want to hold your hand.I want to hold your hand.CG7FC_ I want to hold your ha↓-ha↓-ha↓ha↓-ha↓-ha↓ hand↓

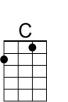
F G



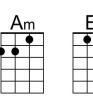
Am	E7	
	•	
+		

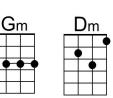












I Want To Hold Your Hand (F)

Lennon-McCartney, 1963 – <u>I Want To Hold Your Hand</u> by The Beatles (G @ 131) <u>I Want To Hold Your Hand</u> by The Beatles, The Ed Sullivan Show, Feb. 9, 1964

Intro $Bb\downarrow Bb\downarrow C | ... Bb\downarrow Bb\downarrow C | ... Bb\downarrow Bb\downarrow C | C | C7$

C7 F **C7 A7** Dm Oh yeah I'll . tell you something, ___ I think you'll under-stand. Dm Α7 F **C7** When I. say that something, I want to hold your hand. Bb **C7** F Dm I want to hold your ha-a-a-a-a-and, **C7** Bb F I want to hold your hand.

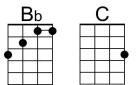
Bridge

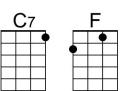
Cm F Bb Gm And when I touch you I feel happy in-side. Cm F Bb It's such a feeling that my love, С Bb С Bb С | C7 I can't hide, I can't hide, I can't hide.

FC7DmA7Yeah you . got that something, ___ I think you'll under-stand.FC7DmA7When I . say that something, ___ I want to hold your hand.

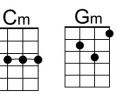
Bb	C7	F	Dm	Bb	C7	F
1. I wan	t to hold yo	our ha-	a-a-ar	nd I wa	ant to hold y	our hand.
					Repeat fro	m Bridge

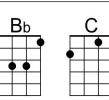
Bb	C7	F	Dm	Bb	C7	A7
2 I wan	t to hold y	our ha	-a-a-a	nd I wa	nt to hold yo	our hand.
С_	C7	Bb		_	F	
_ I want to	hold you	ır ha↓-h	la↓-ha	↓ ha↓-ha	↓-ha↓ hanc	l↓





Dn	n	A7			
•					











Cm



I Want To Hold Your Hand (G)

Lennon-McCartney, 1963 – <u>I Want To Hold Your Hand</u> by The Beatles (G @ 131) <u>I Want To Hold Your Hand</u> by The Beatles, The Ed Sullivan Show, Feb. 9, 1964

D7 B7 D7 G Em Oh yeah I'll . tell you something, ___ I think you'll under-stand. **D7** Em **B7** G When I. say that something, I want to hold your hand. С **D7** G Em I want to hold your ha-a-a-a-a-and, **D7** G I want to hold your hand.

GD7EmB7Oh please . say to me,______you'll let me be your man.GD7EmB7And please . say to me,______you'll let me hold your hand.CD7G - EmOh let me hold your hand,______ I want to hold your hand.

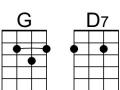
Bridge

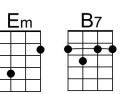
Dm G С Am And when I touch you I feel happy in-side. Dm G С It's such a feeling that my love, D С D С D | D7 I can't hide, I can't hide, I can't hide.

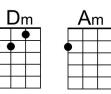
GD7EmB7Yeah you . got that something, ___ I think you'll under-stand.GD7EmB7When I . say that something, ___ I want to hold your hand.

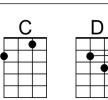
C	D7	G	Em	С	D7	G
1. war	nt to hold yo	our ha-a	a-a-ano	d I wa	ant to hold ye	our hand.
					Repeat fro	<mark>m Bridge</mark>
•						
C	D7	G	Em	С	D7	B7

C D7 C G I want to hold your ha↓-ha↓-ha↓ ha↓-ha↓ hand↓



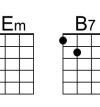


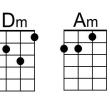












I Will (Lennon / McCartney)

Intro: F G7 Am Em Dm G7 C G7

С Am F **G7** Who knows how long I've loved you Am Em C7 С You know I love you still F **G7** C C7 Will I wait a lonely lifetime G7 C F If you want me to, I will

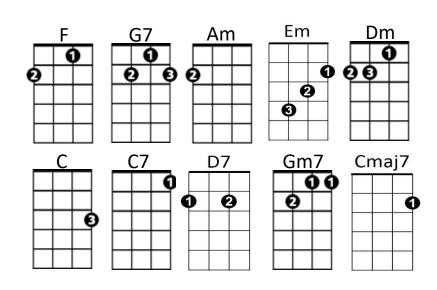
C Am F G7 For if I ever saw you С Am Em C7 I didn't catch your name F **G7** C C7 But it never really mattered F **G7** С **C7** I will always feel the same

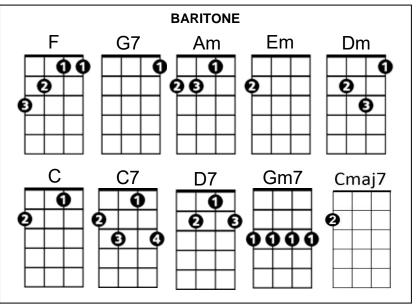
Reprise:

FEm AmLove you forever and foreverFG7CC7Love you with all my heartFEm AmLove you whenever we're togetherD7Dm G7Love you when we're apart

С Am F **G7** And when at last I find you Am Em C7 С Your song will fill the air F G7 C Em Am Sing it loud so I can hear you F G7 C Em Am Make it easy to be near you G7 Am F Em For the things you do endear you to me Dm **G7** Gm7 C C7 Oh, you know I will - I will

F G7 Am Em Dm G7 Cmaj7 Mm mm mm mm mm mm mm





I'll Follow the Sun (John Lennon & Paul McCartney, ca. 1958) (C) I'll Follow the Sun by The Beatles (1964) (C @ 134)

Page 90

Intro CG|FC|

G **F7** С D One day you'll look to see I've gone Em D G7 CG|FC С For to-morrow may rain so I'll follow the Sun **F7** G С D Some day you'll know I was the one С Em **G7** C | C7 D But to-morrow may rain so I'll follow the sun.

Bridge

DmFmC | C7And now the time has come.And so my love I must go.DmFmCDmFmCAnd though I lose a friend, in the end you will know, Oh,

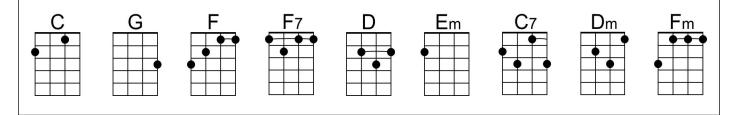
GF7CDOne day you'll find _ that I have goneCEmDG7CBut to-morrow may rain so _ I'll follow the sun.

Instrumental 1st Line

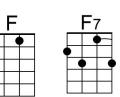
GF7CDOne day you'll look _ to see I've goneCEmDG7C | C7Yes, to-morrow may rain so _ I'll follow the sun.Bridge

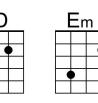
<mark>Outro</mark>

GF7CDOne day you'll find _ that I have goneCEmDG7CBut to-morrow may rain so _ I'll follow the sun.



C G





		Dr	n
•		(•

Fm				
•	•			

I'll Follow the Sun (John Lennon & Paul McCartney, ca. 1958) (G) I'll Follow the Sun by The Beatles (1964) (C @ 134)

Intro GD|CG

D **C7** G Α One day you'll look to see I've gone Bm **D**7 G D | C G G Α For to-morrow may rain so I'll follow the Sun **C7** D G Α Some day you'll know _ I was the one Bm **D7** G | G7 G Α But to-morrow may rain so I'll follow the sun.

Bridge

AmCmG |G7And now the time has come. And so my love I must go.AmCmG AmAnd though I lose a friend, in the end you will know, Oh,

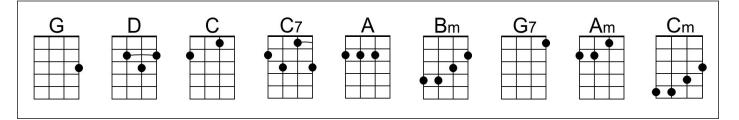
DC7GAOne day you'll find _ that I have goneGBmAD7GDCGBut to-morrow may rain so _ I'll follow the sun.

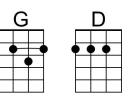
Instrumental 1st Line


DC7GAOne day you'll look _ to see I've goneGBmAD7G | G7Yes, to-morrow may rain so _ I'll follow the sun.Bridge

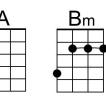
<mark>Outro</mark>

DC7GAOne day you'll find _ that I have gone
GBmAD7GDCGBut to-morrow may rain so _ I'll follow the sun.









G	7		۹r
	Ξ	F	
T	Ť	T	
			1

Cm			
-	ľ)

I'm Down (John Lennon & Paul McCartney, ca. 1963) (C) I'm Down by The Beatles (1965) (G @ 82), I'm Down by The Beatles (Live, the Ed Sullivan Show, 1965) an attempt to emulate the style of Little Richard.

С

You tell lies thinking I can't see, you can't cry 'cause you're laughing at me.

<mark>Chorus</mark>

```
F
I'm down (I'm really down),
C
I'm down (Down on the ground),
F
I'm down (I'm really down).
G7 C
How can you laugh when you know I'm down? (How can you laugh?)
G7 C
When you know I'm down?
```

С

Man buys ring, woman throws it away, same old thing happen every day. Chorus

Optional Instrumental Verse (4 measures) G

С

We're all alone and there's nobody else, she'll still moan "Keep your hands to yourself". Chorus

Optional Instrumental Verse (4 measures) G

Outro (Simplified from the 60-second Original Outro) C I said you know I'm down (*I'm really down*), I guess I'm down (*I'm really down*), F _____ I'm down on the ground (*I'm really down*), C _____ Oh baby I'm down (*I'm really down*). G7 F7 C Oo, Oo. Yeah, yeah, yeah, yeah. (*I'm really down*).

I'm Down (John Lennon & Paul McCartney, ca. 1963) (F) <u>I'm Down</u> by The Beatles (1965) (G @ 82), <u>I'm Down</u> by The Beatles (Live, the Ed Sullivan Show, 1965) an attempt to emulate the style of Little Richard.

F

You tell lies thinking I can't see, you can't cry 'cause you're laughing at me.

Chorus Bb I'm down (I'm really down), F I'm down (Down on the ground), Bb I'm down (I'm really down). C7 F How can you laugh when you know I'm down? (How can you laugh?) C7 F When you know I'm down?

F

Man buys ring, woman throws it away, same old thing happen every day. Chorus

Optional Instrumental Verse (4 measures) G

F

We're all alone and there's nobody else, she'll still moan "Keep your hands to yourself". Chorus

Optional Instrumental Verse (4 measures) G

Outro (Simplified from the 60-second Original Outro)
F
I said you know I'm down (I'm really down),
I guess I'm down (I'm really down),
Bb
____ I'm down on the ground (I'm really down),
F
___ Oh baby I'm down (I'm really down).
C7 Bb7 F
Oo, Oo. Yeah, yeah, yeah, yeah. (I'm really down).

I'm Down (John Lennon & Paul McCartney, ca. 1963) (G) I'm Down by The Beatles (1965) (G @ 82), I'm Down by The Beatles (Live, the Ed Sullivan Show, 1965) an attempt to emulate the style of Little Richard.

G

You tell lies thinking I can't see, you can't cry 'cause you're laughing at me.

Chorus C I'm down (I'm really down), G I'm down (Down on the ground), C I'm down (I'm really down). D7 G How can you laugh when you know I'm down? (How can you laugh?) D7 G When you know I'm down?

G

Man buys ring, woman throws it away, same old thing happen every day. Chorus

Optional Instrumental Verse (4 measures) G

G

We're all alone and there's nobody else, she'll still moan "Keep your hands to yourself". Chorus

Optional Instrumental Verse (4 measures) G

Outro (Simplified from the 60-second Original Outro)
G
I said you know I'm down (I'm really down),
I guess I'm down (I'm really down),
C
I'm down on the ground (I'm really down),
G
Oh baby I'm down (I'm really down).
D7 C7 G
Oo, Oo. Yeah, yeah, yeah, yeah. (I'm really down).

In My Life (Lennon & McCartney, 1965) (C) In My Life by The Beatles (1965) (A @ 103)


Intro C | G | C | G

G Am - C7 F - Fm С С There are places I re-member all my life, though some have changed, F - Fm G Am - C7 С С Some for-ever not for better; some have gone and some remain. Am F Bb All these places have their moments, with lovers and friends I still can recall; Am **D7** Fm С Some are dead and some are living; in my life, I've loved them all.

С G Am - C7 F Fm С But of all these friends and lovers, there is no one com-pares with you. Am - C7 F Fm С G С And these memories lose their meaning, when I think of love as something new. F Bb Am Though I know I'll never lose af-fection, for people and things that went before. Fm **D7** Am С I know I'll often stop and think a-bout them; in my life I love you more.

Optional Solo C G | Am C7 | F Fm | C G C G | Am C7 | F Fm | C G | C

AmFBbCThough I know I'll never lose af-fection, for people and things that went before.AmD7| C | G FmC| G | CI know I'll often stop and think a-bout them;in my life I love you more.



In My Life (Lennon & McCartney, 1965) (G) In My Life by The Beatles (1965) (A @ 103)

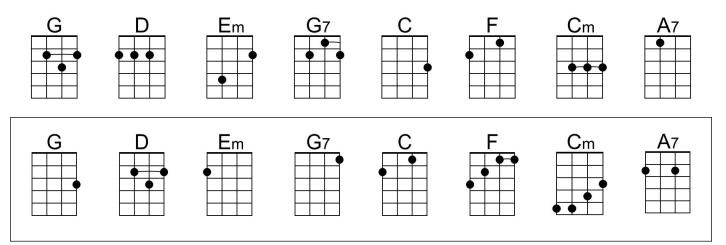
Intro G | D | G | D

Em - G7 C - Cm G D G There are places I re-member all my life, though some have changed, D Em - G7 C - Cm G G Some for-ever not for better; some have gone and some remain. Em С F G All these places have their moments, with lovers and friends I still can recall; Em **A7** Cm G Some are dead and some are living; in my life, I've loved them all.

G D Em - G7 C Cm G But of all these friends and lovers, there is no one com-pares with you. Em - G7 G D С Cm G And these memories lose their meaning, when I think of love as something new. Em С F Though I know I'll never lose af-fection, for people and things that went before. **A7** Cm Em G I know I'll often stop and think a-bout them; in my life I love you more.

Optional Solo G D | Em G7 | C Cm | G D G D | Em G7 | C Cm | G D | G

EmCFGThough I know I'll never lose af-fection, for people and things that went before.EmA7| G | D CmG| D | GI know I'll often stop and think a-bout them;in my life I love you more.



CGWhen I find myself in times of troubleAmFMother Mary comes to meCGFSpeaking words of wisdom. let it be

CGAnd in my hour of darknessAmFShe is standing right in front of meCGFCSpeaking words of wisdom. let it be

AmGFCLet it be, let it be, let it be, let it be, let it be,FCCGFCWhisper words of wisdom, let it be

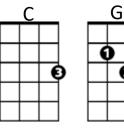
CGAnd when the broken-hearted peopleAmFLiving in the world agreeCGFCGFCCGFCCCCCCGFCC<t

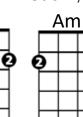
CGFor though they may be parted there isAmFStill a chance that they will seeCGFCGFCCFCCCFCCFCCFCStill be an answer, let it be

G С Am F Let it be, let it be, let it be, let it be F C G Yeah, there will be an answer, let it be Am G F С Let it be, let it be, let it be, let it be С G Whisper words of wisdom, let it be

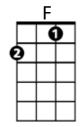
Let It Be (Paul McCartney) 437 Am G F С Let it be, let it be, let it be, let it be С С G Whisper words of wisdom, let it be С And when the night is cloudy Am There is still a light that shines on me G Shine until tomorrow, let it be С G I wake up to the sound of music Am Mother Mary comes to me FC С G Speaking words of wisdom. let it be

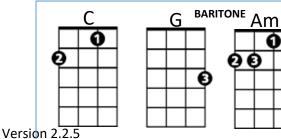
F С Am Let it be, let it be, let it be, let it be F C С G There will be an answer, let it be Am С G Let it be, let it be, let it be, let it be F C С G There will be an answer, let it be Am F С G Let it be, let it be, let it be, let it be С F C G Whisper words of wisdom, let it be





ً€





Little Child (John Lennon & Paul McCartney, 1963) (A)

Little Child by The Beatles (1963) (E @ 152 in 4/4 Time)

(Verses in 8-bar blues; solo in 12-bar pattern)

Α п **A7** Little child, little child, little child won't you dance with me? **E7 B7** D **E7** I'm so sad and lonely, baby take a chance with me Α **A7** Little child, little child, little child won't you dance with me? **E7** D **B7 E7** Α I'm so sad and lonely, baby take a chance with me

AE7If you want someone to make you feel so fineAThen we'll have some fun when you're mine all mineBE7So come on, come on, come on

ADA7Little child, little child, little child won't you dance with me?E7DB7E7AI'm so sad and lonely, baby take a chance with me

Optional Instrumental (12 bar) A A A A | D D A A | E7 E7 E7 E7 |

AE7When you're by my side you're the only oneADon't you run and hide just come on, come onBE7So come on, come on, come on

Α n **A7** Little child, little child, little child won't you dance with me? **E7** D **B7 E7** Α I'm so sad and lonely, baby take a chance with me. **B7 E7** Α Oh yeah, baby take a chance with me. **B7 E7** Α Oh yeah, baby take a chance with me. **E7 B7** $A \downarrow _ \downarrow \uparrow \downarrow \downarrow$ Oh yeah, baby take a chance with me. (Hold last strum)

Little Child (John Lennon & Paul McCartney, 1963) (E)

Little Child by The Beatles (1963) (E @ 152 in 4/4 Time)

(Verses in 8-bar blues; solo in 12-bar pattern)

Ε **E7** Little child, little child, little child won't you dance with me? **B7** F#7 **B7** Α I'm so sad and lonely, baby take a chance with me **E7** Ε Α Little child, little child, little child won't you dance with me? **B7** F#7 Α **B7** Ε I'm so sad and lonely, baby take a chance with me

EB7If you want someone to make you feel so fineEThen we'll have some fun when you're mine all mineF#B7So come on, come on, come on

EAE7Little child, little child, little child won't you dance with me?B7AF#7B7EI'm so sad and lonely, baby take a chance with me

Optional Instrumental (12 bar) E E E E | A A E E | B7 B7 B7 B7 |

EB7When you're by my side you're the only oneEDon't you run and hide just come on, come onF#B7So come on, come on, come on

Ε **E7** Little child, little child, little child won't you dance with me? **B7** F#7 Α **B7** Ε I'm so sad and lonely, baby take a chance with me. F#7 **B7** E Oh yeah, baby take a chance with me. F#7 **B7** Ε Oh yeah, baby take a chance with me. F#7 **B7** $E \downarrow _ \downarrow \uparrow \downarrow \downarrow$ Oh yeah, baby take a chance with me. (Hold last strum)

Long Tall Sally (R. Blackwell, E. Johnson & Little Richard, 1956) (C) Long Tall Sally by The Beatles (1964) (C @ 172)

<mark>Intro</mark> C ↓

CCI'm gonna tell Aunt Mary 'bout Uncle JohnCCCHe said he had the misery but he got a lot of fun!FCOh, baby, yeah now babyG7F7CWoo-oo-oo baby, some fun tonight, _ yeah

CCI saw Uncle John with Long Tall SallyCCCHe saw Aunt Mary comin' and he ducked back in the alleyFCOh, baby, yeah now babyG7F7CG7Woo-oo-oo baby, some fun tonig- aahhhh, woo!!!!

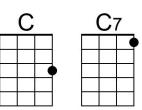
Instrumental Verse

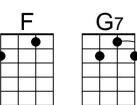
CCWell Long Tall Sally, shes a pretty sweetC7She got everything that Uncle John needFCOh, baby, yeah now babyG7F7CG7F7CWoo-oo-oo baby, some fun tonight, aahhhh- yeah-ah-ah!!!!

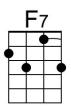
Instrumental Verse

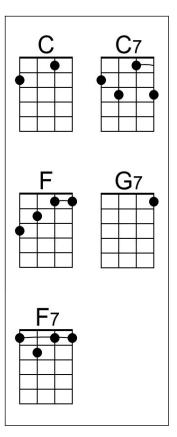
CCC7Well, we'll have some fun tonight. Have some fun tonight, woo!FCFCCEverything's all right! Have some fun tonightG7F7C - G7Have some fun, yeah, yeah, yeah, ahhhhhCCC

 $\begin{array}{ccc} & & & C7\\ \mbox{We're gonna have some fun tonight, have some fun to-night,}\\ F & C\\ \mbox{Everything's all right, have some fun tonight, well}\\ & G7 & Fm & C & -G7 \downarrow\\ \mbox{We'll have some fun, some fun to-night!} \end{array}$









Long Tall Sally (R. Blackwell, E. Johnson & Little Richard, 1956) (F) Long Tall Sally by The Beatles (1964) (C @ 172)

<mark>Intro</mark> F ↓

FFI'm gonna tell Aunt Mary 'bout Uncle JohnFF7He said he had the misery but he got a lot of fun!BbFOh, baby, yeah now babyC7Bb7FC7Woo-oo-oo baby, some fun tonight, yeah

FFI saw Uncle John with Long Tall SallyFFFHe saw Aunt Mary comin' and he ducked back in the alleyBbBbFOh, baby, yeah now babyC7Bb7FC7Woo-oo-oo baby, some fun tonig- aahhhh, woo!!!!

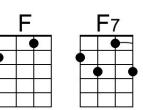
Instrumental Verse

FFWell Long Tall Sally, shes a pretty sweetF7She got everything that Uncle John needBbFOh, baby, yeah now babyC7Bb7FC7Woo-oo-oo baby, some fun tonight, aahhhh- yeah-ah-ah!!!!

Instrumental Verse

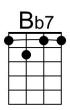
FF7Well, we'll have some fun tonight. Have some fun tonight, woo!BbFEverything's all right! Have some fun tonightC7Bb7Have some fun, yeah, yeah, ahhhhh

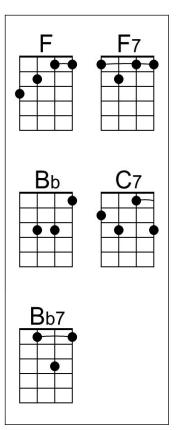
 $\begin{array}{cccc} F & F7 \\ \mbox{We're gonna have some fun tonight, have some fun to-night,} \\ \mbox{Bb} & F \\ \mbox{Everything's all right, have some fun tonight, well} \\ \mbox{C7} & \mbox{Bbm} & \mbox{F} & \mbox{-} \mbox{C7} \downarrow \\ \mbox{We'll have some fun, some fun to-night!} \end{array}$











Long Tall Sally (R. Blackwell, E. Johnson & Little Richard, 1956) (G) Long Tall Sally by The Beatles (1964) (C @ 172)

<mark>Intro</mark> G ↓

GGI'm gonna tell Aunt Mary 'bout Uncle JohnGG7He said he had the misery but he got a lot of fun!CGOh, baby, yeah now babyD7C7GD7Woo-oo-oo baby, some fun tonight, _ yeah

GGI saw Uncle John with Long Tall SallyGGGHe saw Aunt Mary comin' and he ducked back in the alleyCGOh, baby, yeah now babyD7C7GD7Woo-oo-oo baby, some fun tonig- aahhhh, woo!!!!

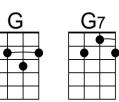
Instrumental Verse

GGWell Long Tall Sally, shes a pretty sweetG7She got everything that Uncle John needCGOh, baby, yeah now babyD7C7GD7Woo-oo-oo baby, some fun tonight, aahhhh- yeah-ah-ah!!!!

Instrumental Verse

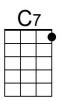
GGG7Well, we'll have some fun tonight. Have some fun tonight, woo!GCGEverything's all right! Have some fun tonightD7C7G - D7Have some fun, yeah, yeah, ahhhhh

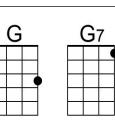
 $\begin{array}{cccc} G & G7 \\ \mbox{We're gonna have some fun tonight, have some fun to-night, } \\ C & G \\ \mbox{Everything's all right, have some fun tonight, well} \\ D7 & Cm & G & - D7 \downarrow \\ \mbox{We'll have some fun, some fun to-night!} \end{array}$

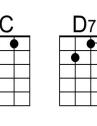


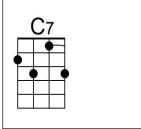












Love Me Do (Lennon & McCartney, 1962) (C) Love Me Do by The Beatles (C @ 148)

Intro C | F | C | F | C | F | C | C |

CFCFCFLove, love me do. You know I love you. I'll always be true.FFCFFSo ple-e-ease [Stop] love me do, whoa, love me do.

CFCFFLove, love me do. You know I love you. I'll always be true.F | FC | F | CSo ple-e-ease [Stop] love me do, whoa, love me do.

Bridge

CFCFCFLove, love me do. You know I love you. I'll always be true.F | FC | F | C| FSo ple-e-ease [Stop] love me do, whoa, love me do.

Optional Harmonica Instrumental

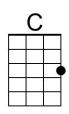
G | G | F | C | G | G | F | C | C | C | C | C |

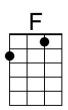
CFCFFLove, love me do. You know I love you. I'll always be true.FFCFFFICFSo ple-e-ease [Stop] love me do, whoa, love me do.

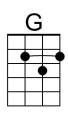
<mark>Outro</mark>

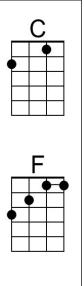
C F C F C

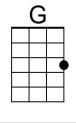
Oh, love me do, yeah, love me do, yeah, love me do.











Love Me Do (Lennon & McCartney, 1962) (G) Love Me Do by The Beatles (C @ 148)

Intro G | C | G | C | G | C | G | G |

GCGCGCLove, love me do. You know I love you. I'll always be true.CCGCCSo ple-e-ease [Stop] love me do, whoa, love me do.

GCGCGCLove, love me do. You know I love you. I'll always be true.CCGCSo ple-e-ease [Stop] love me do, whoa, love me do.

Bridge

GCGCGCLove, love me do. You know I love you. I'll always be true.CCGCCCCGCCSo ple-e-ease [Stop] love me do, whoa, love me do.

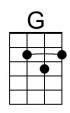
Optional Harmonica Instrumental

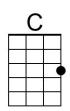
D | D | C | G | D | D | C | G | G | G | G | G | G |

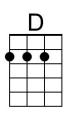
GCGCCLove, love me do. You know I love you. I'll always be true.CCGCCCIGISo ple-e-ease [Stop] love me do, whoa, love me do.

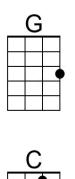
<mark>Outro</mark>

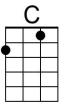
G C G C G Oh, love me do, yeah, love me do, yeah, love me do.

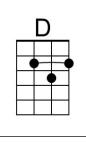






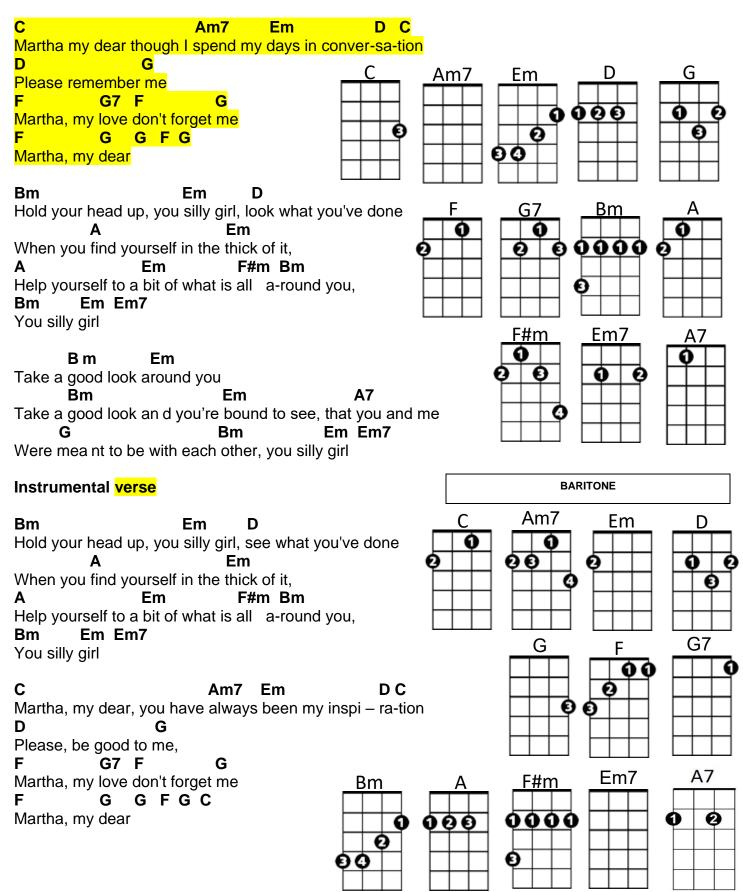






Martha My Dear (Lennon / McCartney)

Intro: verse melody



Maxwell's Silver Hammer (Lennon & McCartney, 1969) (C) Maxwell's Silver Hammer by The Beatles (D)

Intro (single strum to get the pitch) C

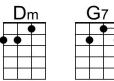
С	A7	Dm	
Joan was quizzica	I studied pataphysical	science in the home.	
G7	С	G7	
Late nights all alor	ne with a test tube, oh	, oh-oh-oh.	
C A	7 D	m	
Maxwell Edison m	ajoring in medicine ca	lls her on the phone.	
G7	C	G7	
Can I take you out	t to the pictures Jo-o-c	-oan?	
D7	G7		
But, as she's getting ready to go, a knock comes on the door.			

<mark>Chorus</mark>

CD7Bang! Bang! Maxwell's silver hammer came down upon her head.G7DmClang! Clang! Maxwell's silver hammer made sure that she was dead.Instrumental| C E | Am C | F | C |

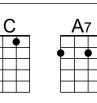
С A7 Dm Back in school again, Maxwell plays the fool again, Teacher gets annoved. **G7** С **G7** Wishing to avoid an unpleasant sce-e-ene. С A7 Dm She tells Max to stay when the class has gone away, so, he waits behind. **G7** С **G7** Writing fifty times "I must not be so-o-o." **D7 G7** But, when she turns her back on the boy, he creeps up from behind. Chorus С **A7** Dm P.C. Thirty-one said "we caught a dirty one," Maxwell stands alone. **G7 G7** Painting testimonial pictures oh, oh-oh-oh. С Δ7 Dm Rose and Valerie, screaming from the gallery, say he must go free! **G7 G7** С The judge does not agree, and he tells them so-o-o-o. **D7 G7** But, as the words are leaving his lips, a noise comes from behind. **D7** Bang! Bang! Maxwell's silver hammer came down upon his head. **G7** Dm **G7** С Clang! Clang! Maxwell's silver hammer made sure that he was dead. | C E | Am C | F | C | C E | Am C | F | C Sil - ver Ham - mer.







F			

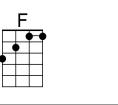






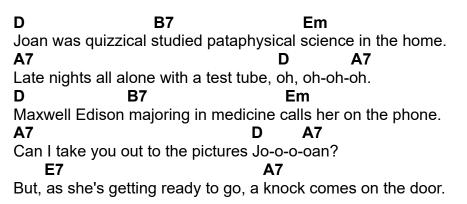






Maxwell's Silver Hammer (Lennon & McCartney, 1969) (D) Maxwell's Silver Hammer by The Beatles (D)

Intro (single strum to get the pitch) D



Chorus

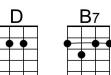
 D
 E7

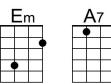
 Bang! Bang! Maxwell's silver hammer came down upon her head.

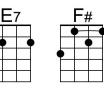
 A7
 Em
 A7
 D
 A7
 D

 Clang! Clang! Maxwell's silver hammer made sure that she was dead.
 Instrumental
 I
 D
 F#
 I
 Bm
 D
 I
 G
 I
 D
 I

D **B7** Em Back in school again, Maxwell plays the fool again, Teacher gets annoved. A7 n A7 Wishing to avoid an unpleasant sce-e-ene. D Em She tells Max to stay when the class has gone away, so, he waits behind. **A7** A7 Writing fifty times "I must not be so-o-o." E7 Α7 But, when she turns her back on the boy, he creeps up from behind. **Chorus** D **B7** Em P.C. Thirty-one said "we caught a dirty one," Maxwell stands alone. A7 A7 n Painting testimonial pictures oh, oh-oh-oh. Em D **B7** Rose and Valerie, screaming from the gallery, say he must go free! A7 A7 The judge does not agree, and he tells them so-o-o-o. **E7** A7 But, as the words are leaving his lips, a noise comes from behind. E7 Bang! Bang! Maxwell's silver hammer came down upon his head. A7 Em A7 D Clang! Clang! Maxwell's silver hammer made sure that he was dead. | D F# | Bm D | G | D | D F# | Bm D | G | D Sil - ver Ham - mer.

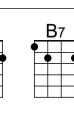






_	G	6
_	•	
	1	•
Ľ		

D

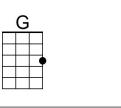












Maxwell's Silver Hammer (Lennon & McCartney, 1969) (G) Maxwell's Silver Hammer by The Beatles (D)

Intro (single strum to get the pitch) G

G E7 Am Joan was guizzical studied pataphysical science in the home. **D7 D7** Late nights all alone with a test tube, oh, oh-oh-oh. G E7 Am Maxwell Edison majoring in medicine calls her on the phone. **D7 D7** Can I take you out to the pictures Jo-o-o-oan? Δ7 **D7** But, as she's getting ready to go, a knock comes on the door.

Chorus

 G
 A7

 Bang! Bang! Maxwell's silver hammer came down upon her head.

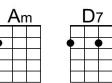
 D7
 Am
 D7
 G
 D7
 G

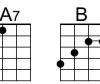
 Clang! Clang! Maxwell's silver hammer made sure that she was dead.
 Instrumental
 | G B | Em G | C | G |

G **E7** Am Back in school again, Maxwell plays the fool again, Teacher gets annoved. **D7** G **D7** Wishing to avoid an unpleasant sce-e-ene. G Am She tells Max to stay when the class has gone away, so, he waits behind. **D7** G **D7** Writing fifty times "I must not be so-o-o." **D7** A7 But, when she turns her back on the boy, he creeps up from behind. Chorus G **E7** Am P.C. Thirty-one said "we caught a dirty one," Maxwell stands alone.

D7 G D7 Painting testimonial pictures oh, oh-oh-oh. G E7 Am Rose and Valerie, screaming from the gallery, say he must go free! **D7 D7** The judge does not agree, and he tells them so-o-o-o. A7 **D7** But, as the words are leaving his lips, a noise comes from behind. A7 G Bang! Bang! Maxwell's silver hammer came down upon his head. **D7** Am **D7** G Clang! Clang! Maxwell's silver hammer made sure that he was dead. | G B | Em G | C | G | G B | Em G | C | G Sil - ver Ham – mer.

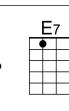
G E7





	С				
1					
Ĵ					
į					
8					

G

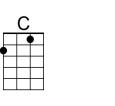








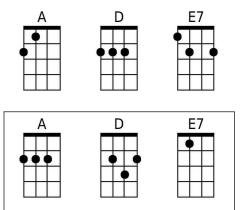




No, No Song (Hoyt Axton and David Jackson, ca. 1974) No, No Song by Ringo Starr (1974)

A Intro (four measures): (Ah, ah, ah, ah . . . Aye, yi, yi, yi)

A A lady that I know just came from Columbia, D A she smiled because I did not under-stand. D Then she held out some mari-juana, ha ha! E7 A She said it was the best in all the land. And I said,

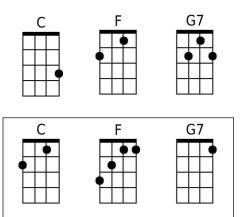


Chorus 1 **E7** Δ No, no, no, no, I don't smoke it no more. I'm tired of waking up on the floor. Α No, thank you, please, it only makes me sneeze, and then it makes it hard to find the door. (Softly: Ah, ah, ah, ah) Α D A woman that I know just came from Majorca, Spain. She smiled because I did not under-stand. E7 Then she held out a ten pound bag of cocaine, she said it was the finest in the land. And I said, Chorus 2 E7 Α No, no, no, no, I don't -*sniff*- it no more. I'm tired of waking up on the floor. No, thank you, please, it only makes me sneeze, then it makes it hard to find the door. (Softly: Aye, yi, yi, yi) (4x) Α A man I know just came from Nashville, Tennessee, oh. He smiled because I did not under-stand. **E7** Then he held out some moonshine whiskey, oh ho, he said it was the best in all the land. And he wasn't joking Chorus 3 **E7** And I said, No, no, no, no, I don't drink it no more. I'm tired of waking up on the floor. No, thank you, please, it only makes me sneeze, and then it makes it hard to find the door. Chorus 4 E7) Well, I said, No, no, no, no, I can't take it no more. I'm tired of waking up on the floor. ↓ | ↓ No, thank you, please, it only makes me sneeze, and then it makes it hard to find the door.

No, No Song (Hoyt Axton and David Jackson, ca. 1974) (C) No, No Song by Ringo Starr (1974)

C Intro (four measures): (Ah, ah, ah, ah . . . Aye, yi, yi, yi)

C A lady that I know just came from Columbia, F C she smiled because I did not under-stand. F Then she held out some mari-juana, ha ha! G7 C She said it was the best in all the land. And I said,



Chorus 1 G7 С No, no, no, no, I don't smoke it no more. I'm tired of waking up on the floor. С No, thank you, please, it only makes me sneeze, and then it makes it hard to find the door. (Softly: Ah, ah, ah, ah) С A woman that I know just came from Majorca, Spain. She smiled because I did not under-stand. **G7** Then she held out a ten pound bag of cocaine, she said it was the finest in the land. And I said, Chorus 2 G7 С No, no, no, no, I don't -sniff- it no more. I'm tired of waking up on the floor. С No, thank you, please, it only makes me sneeze, then it makes it hard to find the door. (Softly: Aye, yi, yi, yi) (4x) С F A man I know just came from Nashville, Tennessee, oh. He smiled because I did not under-stand. **G7** Then he held out some moonshine whiskey, oh ho, he said it was the best in all the land. And he wasn't joking Chorus 3 **G7** С And I said, No, no, no, no, I don't drink it no more. I'm tired of waking up on the floor. No, thank you, please, it only makes me sneeze, and then it makes it hard to find the door.

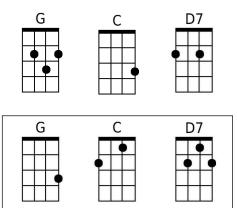
Chorus 4

C Well, I said, No, no, no, no, I can't take it no more. I'm tired of waking up on the floor. C \downarrow | \downarrow No, thank you, please, it only makes me sneeze, and then it makes it hard to find the door.

No, No Song (Hoyt Axton and David Jackson, ca. 1974) (G) No, No Song by Ringo Starr (1974)

G Intro (four measures): (Ah, ah, ah, ah . . . Aye, yi, yi, yi)

G A lady that I know just came from Columbia, C She smiled because I did not under-stand. C Then she held out some mari-juana, ha ha! D7 G She said it was the best in all the land. And I said,



Chorus 1 G **D7** No, no, no, no, I don't smoke it no more. I'm tired of waking up on the floor. G No, thank you, please, it only makes me sneeze, and then it makes it hard to find the door. (Softly: Ah, ah, ah, ah) G С G A woman that I know just came from Majorca, Spain. She smiled because I did not under-stand. D7 Then she held out a ten pound bag of cocaine, she said it was the finest in the land. And I said, Chorus 2 D7 G No, no, no, no, I don't -sniff- it no more. I'm tired of waking up on the floor. G No, thank you, please, it only makes me sneeze, then it makes it hard to find the door. (Softly: Aye, yi, yi, yi) (4x) G С G A man I know just came from Nashville, Tennessee, oh. He smiled because I did not under-stand. **D7** Then he held out some moonshine whiskey, oh ho, he said it was the best in all the land. And he wasn't joking Chorus 3 D7) G And I said, No, no, no, no, I don't drink it no more. I'm tired of waking up on the floor. G No, thank you, please, it only makes me sneeze, and then it makes it hard to find the door.

Chorus 4

 $\begin{array}{c} \textbf{G} & \textbf{D7} \\ \text{Well, I said, No, no, no, no, I can't take it no more. I'm tired of waking up on the floor.} \\ \textbf{G} \downarrow \mid \downarrow \\ \text{No, thank you, please, it only makes me sneeze, and then it makes it hard to find the door.} \end{array}$

No, No Song (Hoyt Axton and David Jackson, ca. 1974) No, No Song by Ringo Starr (1974)

Intro (four measures): (Ah, ah, ah, ah . . . Aye, yi, yi, yi)

 1

 A lady that I know just came from Columbia,

 4
 1

 she smiled because I did not under-stand.

 4

 Then she held out some mari-juana, ha ha!

 5(7)
 1

 She said it was the best in all the land. And I said,

1	4	5(7)
А	D	E7
С	F	G7
D	G	A7
F	Bb	C7
G	С	D7

Chorus 1 1 5(7) No, no, no, no, I don't smoke it no more. I'm tired of waking up on the floor. 1 No, thank you, please, it only makes me sneeze, and then it makes it hard to find the door. (Softly: Ah, ah, ah, ah) 1 A woman that I know just came from Majorca, Spain. She smiled because I did not under-stand. 5(7) Then she held out a ten pound bag of cocaine, she said it was the finest in the land. And I said, Chorus 2 5(7) No, no, no, no, I don't -*sniff*- it no more. I'm tired of waking up on the floor. No, thank you, please, it only makes me sneeze, then it makes it hard to find the door. (Softly: Aye, yi, yi, yi) (4x) 1 1 A man I know just came from Nashville, Tennessee, oh. He smiled because I did not under-stand. 5(7) Then he held out some moonshine whiskey, oh ho, he said it was the best in all the land. And he wasn't joking Chorus 3 5(7)

And I said, No, no, no, no, I don't drink it no more. I'm tired of waking up on the floor. **1** No, thank you, please, it only makes me sneeze, and then it makes it hard to find the door.

Chorus 4

15(7)Well, I said, No, no, no, no, I can't take it no more. I'm tired of waking up on the floor. $1 \downarrow | \downarrow |$ No, thank you, please, it only makes me sneeze, and then it makes it hard to find the door.

Nowhere Man (John Lennon / Paul McCartney)

CGHe's a real nowhere manFCSitting in his nowhere landDmAmGCMaking all his nowhere plans for nobody

CGDoesn't have a p oint of viewFCKnows not where he's going toDmAmGCIsn't he a bit like you and me

EmFNowhere man, please listen
EmFYou don't know what you're missing
EmGNowhere man, the world is at your command

С

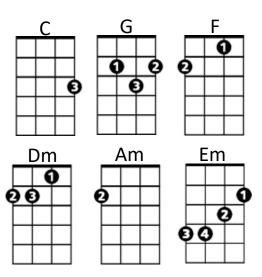
He's as blind as he can be F C Just sees what he wants to see Dm Am G C Nowhere man can you see me at all?

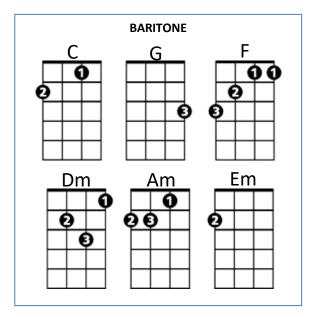
F

G

Em

Nowhere man, don't worry Em F Take your time, don't hurry Em Dm E G Leave it all till somebody else lends you a hand С G He's a real nowhere man F С Sitting in his nowhere land Dm Am G С Making all his nowhere plans for nobody Dm Am G С Making all his nowhere plans for nobody Dm F С Making all his nowhere plans for nobody





Ob-La-Di, Ob-La-Da (Paul McCartney & John Lennon, 1968) (C) Ob-La-Di, Ob-La-Da by The Beatles (Bb @ 113)

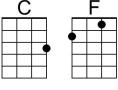
Intro G | C | C | C | C | G С **G7** G Desmond has a barrow in the market place. Molly is the singer in a band. **C7** Desmond says to Molly, "Girl, I like your face" **G7** С And Molly says this as she takes him by the hand. Chorus С G С Em Am C Ob-la-di, ob-la-da, life goes on, bra, La la how that life goes on. Em Am С G С Em Ob-la-di, ob-la-da, life goes on, bra, La la how that life goes on. С Desmond takes a trolley to the jeweller's store **G7** Buys a twenty carat golden ring **C7** Am Csus2 Takes it back to Molly waiting at the door, And as he gives it to her she begins to sing. Chorus Bridge C | (Csus2 C C7) F Bari In a couple of years they have built a home sweet home G With a couple of kids running in the yard of Desmond and Molly Jones. С G Happy ever after in the market place, **G7** Desmond lets the children lend a hand. G7 **C7** Molly stays at home and does her pretty face G7 And in the evening she still sings it with the band. Yeah! **Chorus** Bridge С G **G7** С Em Happy ever after in the market place, Molly lets the children lend a hand **C7** Desmond stays at home and does his pretty face **G7** And in the evening she's a singer with the band. Yeah! Chorus Csus2 ۱m Outro Am G С

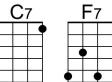
And if you want some fun, sing ob-la-di-bla-da!

Ob-La-Di, Ob-La-Da (Paul McCartney & John Lennon, 1968) (F) Ob-La-Di, Ob-La-Da by The Beatles (Bb @ 113)

Intro C | F | F | F | F | F С **C7** Desmond has a barrow in the market place. Molly is the singer in a band. **F7** Bb Desmond says to Molly, "Girl, I like your face" **C7** And Molly says this as she takes him by the hand. Chorus Bb Bb Dm Gm Bb F bra, La la how that life goes on. Ob-la-di, ob-la-da, life goes on, Bb Dm Gm Bb Bb Ob-la-di, ob-la-da, life goes on, bra, La la how that life goes on. F Desmond takes a trolley to the jeweller's store **C7** Buys a twenty carat golden ring **F7** Bb Gı Takes it back to Molly waiting at the door, And as he gives it to her she begins to sing. Chorus Bridge F (Fsus2 F F7) Bb In a couple of years they have built a home sweet home, Bb With a couple of kids running in the yard of Desmond and Molly Jones. F С Happy ever after in the market place, **C7** Desmond lets the children lend a hand **F7** Bb Molly stays at home and does her pretty face **C7** And in the evening she still sings it with the band. Yeah! **Chorus** Bridge F С **C7** Happy ever after in the market place, Molly lets the children lend a hand **F7** Bb Desmond stays at home and does his pretty face **C7** And in the evening she's a singer with the band. Yeah! Chorus Outro F Dm С

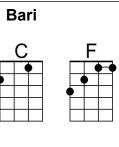
____And if you want some fun, sing ob-la-di-bla-da!



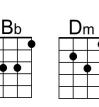


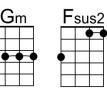


m	Fsus2		
	_		
Ť			

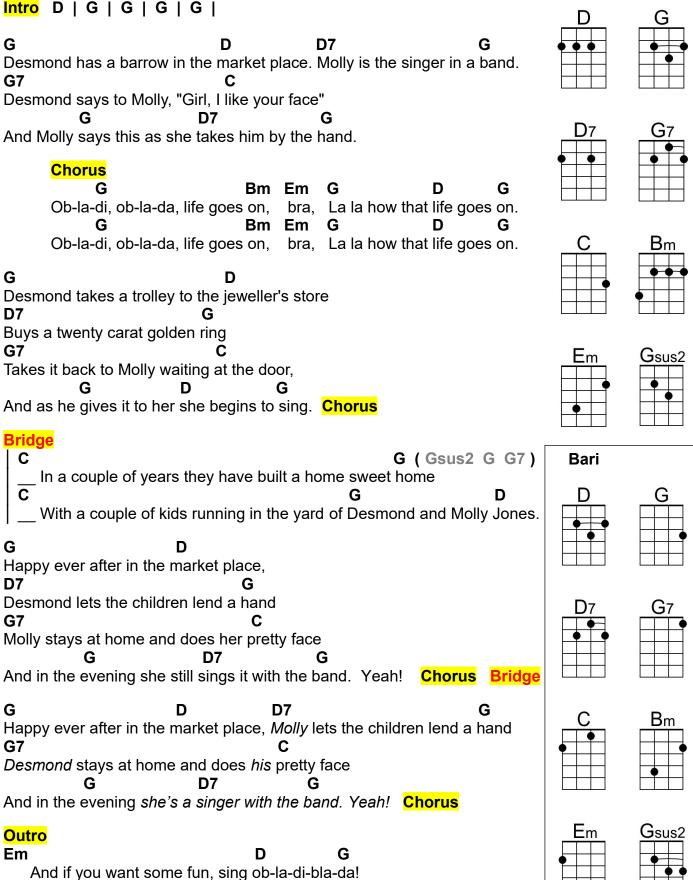








Ob-La-Di, Ob-La-Da (Paul McCartney & John Lennon, 1968) (G) Ob-La-Di, Ob-La-Da by The Beatles (Bb @ 113)





Octopus's Garden (Ringo Starr, 1968-69) (C)

Octopus' Garden by The Beatles (E)

4/4 – 92 BPM

<mark>Intro</mark>C|Am|F|G|(<mark>2x</mark>)

С F G | G7 | Am I'd like to be under the sea, in an octopus's garden in the shade. С G | G7 | Am _ He'd let us in, __ knows where we've been in his octopus's garden in the shade. Am7 | F G Am I'd ask my friends to come and see an octopus's garden with me. С F Am C | C | _ I'd like to be ___ under the sea in an octopus's garden in the shade С F G | G7 | Am We would be warm below the storm in our little hideaway beneath the waves. С Am F G | G7 | _ Resting our head ___ on the sea bed in an octopus's garden near a cave. Am7 | F G Am $| \downarrow \downarrow \downarrow \downarrow \downarrow$ We would sing and dance around because we know we can't be found. С Am F **G7** C | C | I'd like to be under the sea in an octopus's garden in the shade С Am F G | G7 | We would shout and swim about the coral that lies beneath the waves. (Lies beneath the ocean waves) С F G | G7 | Am Oh, what joy, for every girl and boy, knowing they're happy and they're safe. (Happy and they're safe) Am7 | F $G \mid \downarrow \downarrow \downarrow \downarrow \downarrow$ Am We would be so happy you and me; _____ no one there to tell us what to do. G7 С Am Am I'd like to be under the sea in an octopus's garden with you, (Hold) F G Am F G C | G7 | C In an octopus's garden with you, in an octopus's garden with you. B7 Am Am7 Gaug Gaug Am7 G7 F6 G B7 Am

Octopus's Garden (Ringo Starr, 1968-69) (D)

Octopus' Garden by The Beatles (E)

Intro D | Bm | G | A | (2x)

D

D

D

D

D

D

D

D

D

Bm

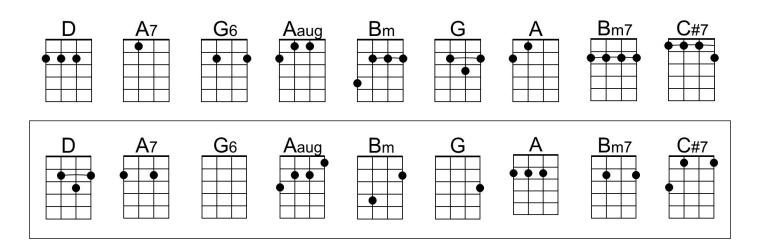
Bm

Bm

Bm G A | A7 | I'd like to be under the sea, in an octopus's garden in the shade. Bm A | A7 | G _ He'd let us in, __ knows where we've been in his octopus's garden in the shade. Bm7 | G Δ $\downarrow \downarrow \downarrow \downarrow \downarrow$ I'd ask my friends to come and see _____ an octopus's garden with me. Bm G D | D | _ I'd like to be ____ under the sea in an octopus's garden in the shade G A | A7 | Bm We would be warm below the storm in our little hideaway beneath the waves. Bm G A | A7 | _ Resting our head ___ on the sea bed in an octopus's garden near a cave. Bm7 | G Α $\downarrow \downarrow \downarrow \downarrow \downarrow$ We would sing and dance around because we know we can't be found. Bm G A7 DIDI I'd like to be under the sea in an octopus's garden in the shade Bm G A | A7 | We would shout and swim about the coral that lies beneath the waves. (Lies beneath the ocean waves) Bm G A | A7 | Oh, what joy, for every girl and boy, knowing they're happy and they're safe. (Happy and they're safe) Bm7 | G $\mathsf{A} \mid \downarrow \downarrow \downarrow \downarrow \downarrow$ We would be so happy you and me; _____ no one there to tell us what to do. Α7 G Bm Bm

4/4 – 92 BPM

I'd like to be under the sea in an octopus's garden with you, (Hold) Bm G Α D | A7 | D G Α In an octopus's garden with you, in an octopus's garden with you.



Octopus's Garden (Ringo Starr, 1968-69) (E)

Octopus' Garden by The Beatles (E)

4/4 – 92 BPM

<mark>Intro</mark> E | C#m | A | B | (<mark>2x</mark>)

E C#m B | B7 | Α I'd like to be ____ under the sea, in an octopus's garden in the shade. E C#m B | B7 | Α _ He'd let us in, __ knows where we've been in his octopus's garden in the shade. C#m C#m7 | A B I'd ask my friends to come and see an octopus's garden with me. Ε C#m Α **B7** EIEI I'd like to be under the sea in an octopus's garden in the shade Ε C#m B | B7 | Α We would be warm below the storm in our little hideaway beneath the waves. F C#m Α B | B7 | _ Resting our head ___ on the sea bed in an octopus's garden near a cave. C#m7 | A C#m В $\downarrow \downarrow \downarrow \downarrow \downarrow$ We would sing and dance around because we know we can't be found. Ε C#m Α **B7** EIEI I'd like to be under the sea in an octopus's garden in the shade Ε C#m Α B | B7 | We would shout and swim about the coral that lies beneath the waves. (Lies beneath the ocean waves) Ε C#m B | B7 | Α Oh, what joy, for every girl and boy, knowing they're happy and they're safe. (Happy and they're safe) C#m C#m7 | A $\mathbf{B} \mid \downarrow \downarrow \downarrow \downarrow \downarrow$ We would be so happy you and me; no one there to tell us what to do. **B7** C#m Ε Α C#m I'd like to be under the sea in an octopus's garden with you, (Hold) В C#m Α В E | B7 | E Α In an octopus's garden with you, in an octopus's garden with you. B7 F **A**6 Baug C#m C#m7 D#7 Baug B7 C#m В **A**6 C#m7

Octopus's Garden (Ringo Starr, 1968-69) (G)

Octopus' Garden by The Beatles (E)

<mark>Intro</mark> G ∣ Em ∣ C ∣ D ∣ (<mark>2x</mark>)

4/4 – 92 BPM

G Em D | D7 | С I'd like to be ____ under the sea, in an octopus's garden in the shade. D | D7 | G Em С _ He'd let us in, __ knows where we've been in his octopus's garden in the shade. Em7 | C D Em I'd ask my friends to come and see an octopus's garden with me. G Em С G | G | _ I'd like to be ____ under the sea in an octopus's garden in the shade G D | D7 | Em С We would be warm below the storm in our little hideaway beneath the waves. G Em С D | D7 | _ Resting our head ___ on the sea bed in an octopus's garden near a cave. Em7 | C Em D We would sing and dance around because we know we can't be found. G Em С D7 G | G | I'd like to be under the sea in an octopus's garden in the shade G Em С D | D7 | We would shout and swim about the coral that lies beneath the waves. (Lies beneath the ocean waves) G Em С D | D7 | Oh, what joy, for every girl and boy, knowing they're happy and they're safe. (Happy and they're safe) Em7 | C Em $\mathsf{D} \mid \downarrow \downarrow \downarrow \downarrow \downarrow$ We would be so happy you and me; _____ no one there to tell us what to do. D7 G Em С Em I'd like to be under the sea in an octopus's garden with you, (Hold) С Em С D G | D7 | G D In an octopus's garden with you, in an octopus's garden with you. Em7 26 Em F#7 Dauq Em F#7 Em7 Daug

This page is intentionally blank

One After 909 (Lennon & McCartney, ca. 1957-1960) (A) One After 909 by The Beatles (1970) (B @ 145)

2/2 Time $| E \rightarrow | A \rightarrow$ **Pattern:** $| \downarrow \uparrow \uparrow \downarrow | \downarrow _ \downarrow \uparrow \downarrow \uparrow \downarrow$ E | A | E | A | E | A | Intro Α | A My baby says she's traveling on the One after 9-0-9. ΑΙΑ I said "Move over honey I'm traveling on that line." Chorus A I A I I said "Move over" once, "Move over" twice. D "Come on baby, don't be cold as ice." A | A I said I'm traveling on the One after 9 - 0 - 9. Α | A I begged her not to go and I begged her on my bended knees. A | A You're only fooling around, you're only fooling around with me. Chorus **Bridge** D | A I've got my bag, B run to the station, Ε Railman says, "You've got the wrong location." D ___ l've got my bag, run right home, Ε | B | E Then I find I've got the number wrong. | A Α Well, ___ I said I'm traveling on the One after 9-0-9. A | A I said "Move over honey I'm traveling on that line." Chorus

Instrumental Verse & Chorus.

Bridge D | D | A | A run to the station, l've got my bag, B Ε Railman says, "You've got the wrong location." D | D | A | A __ I've got my bag, run right home, В E | E В I've got the number wrong. Then I find | A Α Well, I said I'm traveling on the One after 9-0-9. A | A I said "Move over honey I'm traveling on that line." **A** ↓ **A** [] I said "Move over" once, "Move over" twice. D "Come on baby, don't be cold as ice." Α Ε I said we're traveling on the One after 9 - 0Α F I said we're traveling on the One after 9 – 0 A | E7 | A Α Ε I said we're traveling on the One after 9 - 0 - 9.

One After 909 (Lennon & McCartney, ca. 1957-1960) (D) One After 909 by The Beatles (1970) (B @ 145)

2/2 Time

 $| \mathbf{A} \rightarrow | \mathbf{D} \rightarrow$ A | D | A | D | A | D | **Pattern:** $| \downarrow \uparrow \uparrow \downarrow | \downarrow_{-} \downarrow \uparrow \downarrow \uparrow$ Intro D I D My baby says she's traveling on the One after 9-0-9. I said "Move over honey I'm traveling on that line." Chorus **D** | **D** 1 I said "Move over" once, "Move over" twice. G "Come on baby, don't be cold as ice." D | D I said I'm traveling on the One after 9 - 0 - 9. D I D I begged her not to go and I begged her on my bended knees. You're only fooling around, you're only fooling around with me. **Chorus Bridge** G I D | G | D ___ I've got my bag, run to the station, Α Railman says, "You've got the wrong location." G l've got my bag, run right home, Ε Α ΙE | A I've got the number wrong. Then I find D | D Well, I said I'm traveling on the One after 9-0-9. I said "Move over honey I'm traveling on that line." Chorus

Instrumental Verse & Chorus.

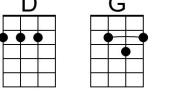
Bridge G | G | D | D run to the station, l've got my bag, Ε Α Railman says, "You've got the wrong location." G | D __ I've got my bag, run right home, Ε Α Ε | A I've got the number wrong. Then I find D I D Well, I said I'm traveling on the One after 9-0-9. D | D I said "Move over honey I'm traveling on that line." D **D** 1 I said "Move over" once, "Move over" twice. G "Come on baby, don't be cold as ice." D I said we're traveling on the One after 9 - 0D _I said we're traveling on the One after 9 - 0D | A7 | D D Α I said we're traveling on the One after 9 - 0 - 9.

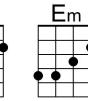
Penny Lane (Lennon & McCartney, 1966) (D)

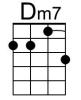
Penny Lane by the Beatles (1967) (B @ 113)

Starting Note: D

D G (-Em) Penny Lane there is a barber showing photographs Dm7 Of ev'ry head he's had the pleasure to know. Bbmaj7 Α | A7 And all the people that come and go, stop and say hello. (-Em) G D On the corner is a banker with a motor car, Dm7 D The little children laugh at him behind his back **A7** Bbmai7 **G7** And the banker never wears a mac in the pouring rain. Very strange. F F Penny Lane is in my ears and in my eyes. С E **A7** There beneath the blue suburban skies I sit and meanwhile back in D G (- Em) Penny Lane there is a fireman with an hour glass Dm7 D And in his pocket is a portrait of the queen Bbmai7 | A7 Α He likes to keep his fire engine clean, it's a clean machine. | F С F Penny Lane is in my ears and in my eyes. **A7** С Full of fish and finger pies in summer, meanwhile

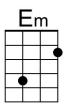


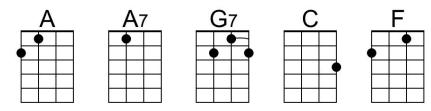


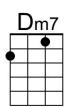




Simpler Versions:





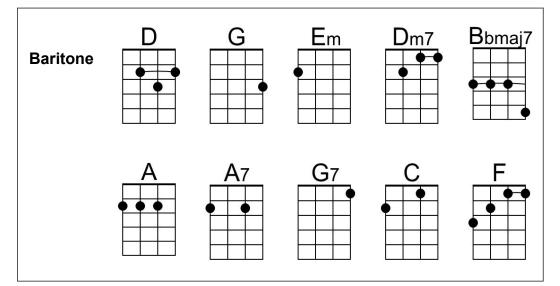


D G (-Em) Behind the shelter in the middle of a round about, Dm7 D The pretty nurse is selling poppies from a tray Bbmaj7 | A7 Α And though she feels as if she's in a play, she is anyway. D G (- Em) In Penny Lane the barber shaves another customer. Dm7 We see the banker sitting waiting for a trim. Bbmaj7 **G7 A7** And then the fireman rushes in from the pouring rain. Very strange F F С Penny Lane is in my ears and in my eyes. С F **A7** There beneath the blue suburban skies I sit and meanwhile D | G G Penny Lane is in my ears and in my eyes. D G | G

There beneath the blue suburban skies.

- D

Penny Lane. (Hold)



Penny Lane (Lennon & McCartney, 1966) (G)

Penny Lane by the Beatles (1967) (B @ 113)

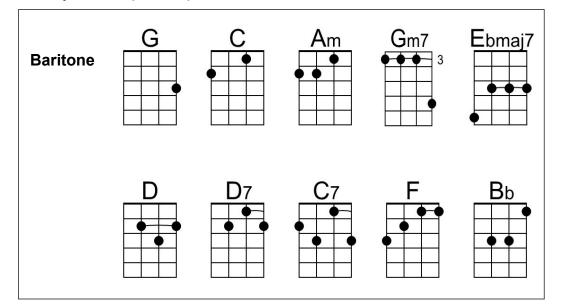
Starting Note: G

G С (-Am) Penny Lane there is a barber showing photographs Gm7 G Of ev'ry head he's had the pleasure to know. Ebmaj7 D | D7 And all the people that come and go, stop and say hello. (-Am) G С On the corner is a banker with a motor car, Gm7 G The little children laugh at him behind his back **D7 C7** Ebmai7 And the banker never wears a mac in the pouring rain. Very strange. | Bb Bb Penny Lane is in my ears and in my eyes. F Bb **D7** There beneath the blue suburban skies I sit and meanwhile back in (-Am) G С Penny Lane there is a fireman with an hour glass Gm7 G And in his pocket is a portrait of the queen Ebmaj7 | D7 D He likes to keep his fire engine clean, it's a clean machine. F Bb Bb L Penny Lane is in my ears and in my eyes. Bb **D7** F Full of fish and finger pies in summer, meanwhile Ebmaj7 Am Gm7 D7

G С (-Am) Behind the shelter in the middle of a round about, G Gm7 The pretty nurse is selling poppies from a tray Ebmaj7 | D7 D And though she feels as if she's in a play, she is anyway. G (-Am) С In Penny Lane the barber shaves another customer. G Gm7 We see the banker sitting waiting for a trim. Ebmaj7 **C7 D7** And then the fireman rushes in from the pouring rain. Very strange Bb | Bb F Penny Lane is in my ears and in my eyes. **D7** F Bb There beneath the blue suburban skies I sit and meanwhile G | C С

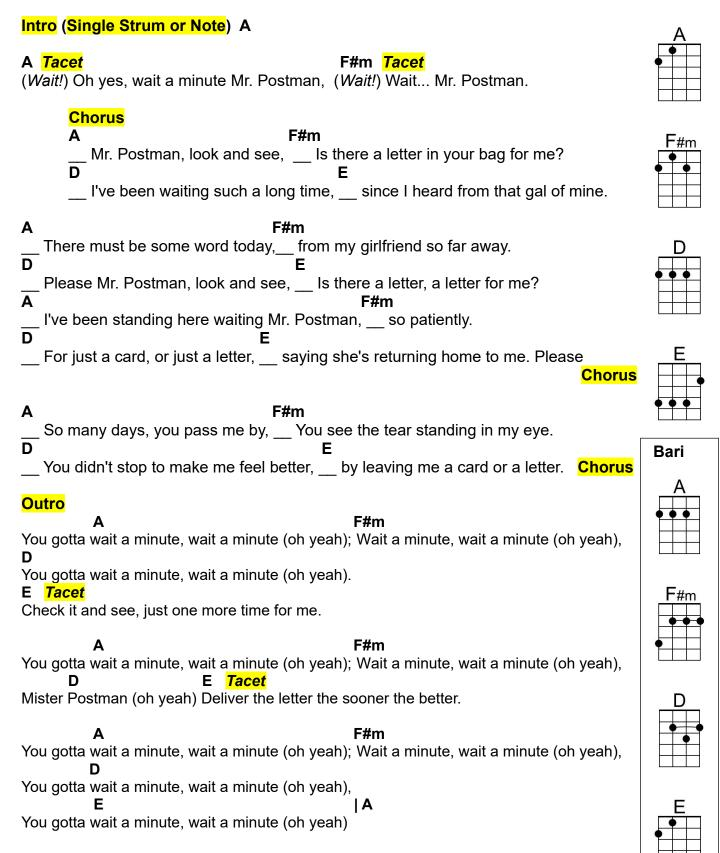
Penny Lane is in my ears and in my eyes. G C C C There beneath the blue suburban skies. - G

Penny Lane. (Hold)



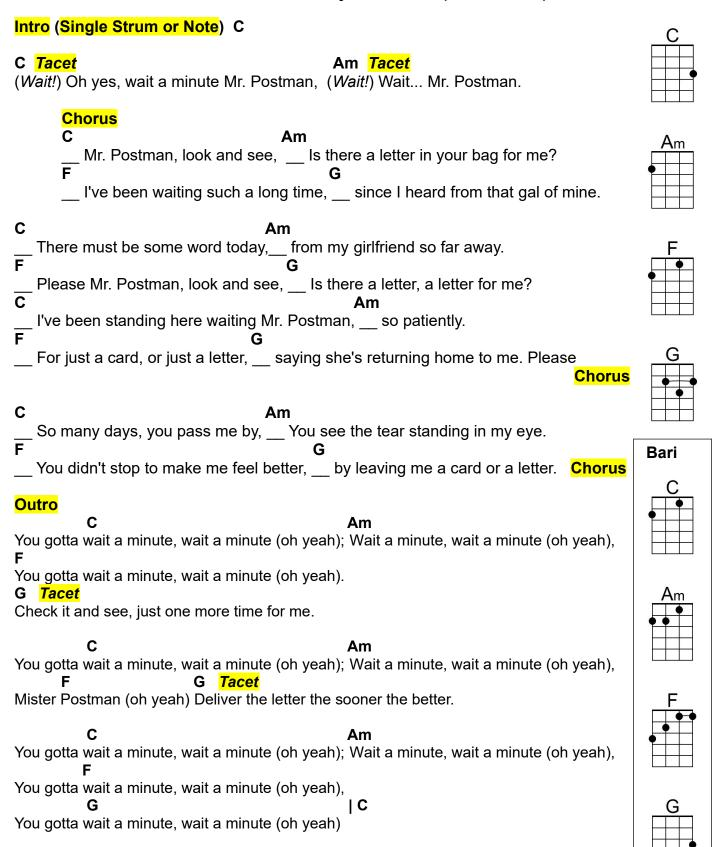
Please Mr. Postman – The Beatles (A)

(Georgia Dobbins, William Garrett, Freddie Gorman, Brian Holland & Robert Bateman, 1961) <u>Please Mr. Postman</u> by the Beatles (A – 123 BPM)



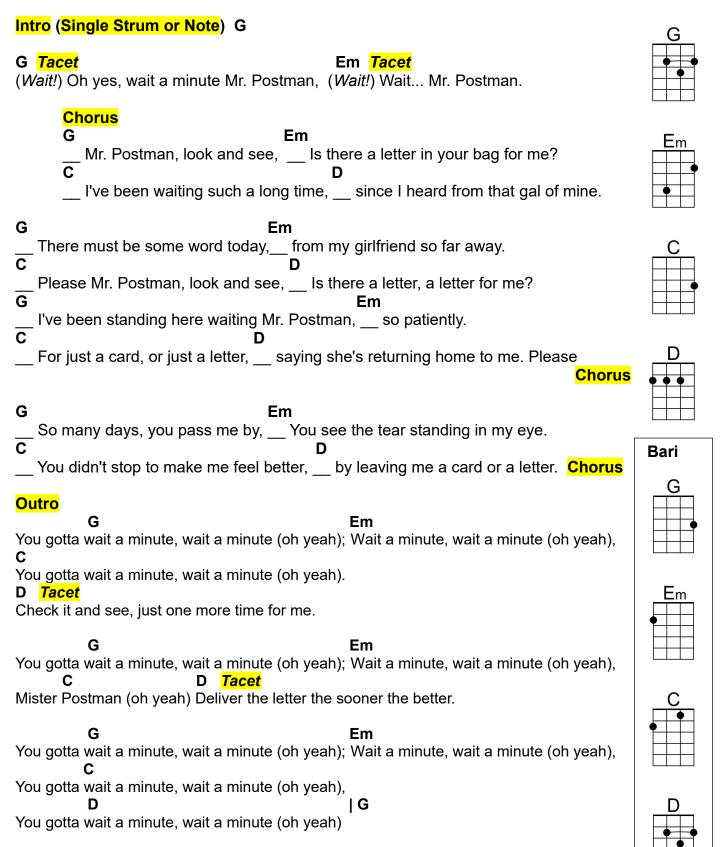
Please Mr. Postman – The Beatles (C)

(Georgia Dobbins, William Garrett, Freddie Gorman, Brian Holland & Robert Bateman, 1961) <u>Please Mr. Postman</u> by the Beatles (A – 123 BPM)



Please Mr. Postman – The Beatles (G)

(Georgia Dobbins, William Garrett, Freddie Gorman, Brian Holland & Robert Bateman, 1961) <u>Please Mr. Postman</u> by the Beatles (A – 123 BPM)



Please Please Me (Lennon & McCartney, 1963) (C) <u>Please Please Me</u> by The Beatles (1963) (E @ 139) <u>Please Please Me</u> by Paul McCartney (Live, No Date)

| F G7

С

Intro (2x) | C | F G7 | С F C | Eb F G7 Last night I said these words to my girl. С F C | C7 I know you never even try girl. Dm Come on (come on), come on (come on) Am Come on (come on), come on (come on) С F G | F G7 С Please please me, oh yeah, like I please you. С | C F G7 F С You don't need me to show the way love С C | C7 F Why do I always have to say love Dm Come on (*come on*), come on (*come on*) Am Come on (*come on*), come on (*come on*) | F G7 F. С G С Please please me, oh yeah, like I please you. **Bridge** F **G7** I don't want to sound complaining, but you know there's always rain CF F C С In my heart (in my heart) **G7** I do all the pleasing with you, it's so hard to reason with you


С FC | Eb FG7 Last night I said these words to my girl. С F C | C7 _ I know you never even try girl Dm Come on (*come on*), come on (*come on*) Am F Come on (*come on*), come on (*come on*) С Please please me, oh yeah, like I please you F G С Oh yeah, like I please you C Eb | Ab G7 | C | C G F Oh yeah, like I please you

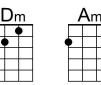
G

Oh yeah, why do you make me blue?

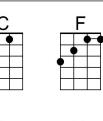
F







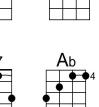
7		Ab		
-				
_		-	-	
		•		
	•			



G7



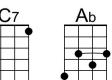


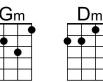


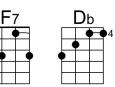
Please Please Me (Lennon & McCartney, 1963) (F) <u>Please Please Me</u> by The Beatles (1963) (E @ 139) <u>Please Please Me</u> by Paul McCartney (Live)

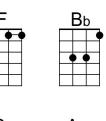
Intro (2x) | C | F G7 | F BbF | Ab Bb C7 Last night I said these words to my girl. F Bb F | F7 I know you never even try girl. Bb Gm Come on (come on), come on (come on) Dm Bb Come on (come on), come on (come on) | Bb C7 F Bb С F Please please me, oh yeah, like I please you. F Bb F | F Bb C7 You don't need me to show the way love F Bb F | F7 Why do I always have to say love Bb Gm Come on (come on), come on (come on) Dm Bb Come on (come on), come on (come on) F Bb F | Bb C7 С Please please me, oh yeah, like I please you. **Bridge** Bb **C7** I don't want to sound complaining, but you know there's always rain Bb F F Bb F In my heart (in my heart) Bb **C7** I do all the pleasing with you, it's so hard to reason with you Bb С | Bb C7 F Oh yeah, why do you make me blue? F Bb F | Ab Bb C7 Last night I said these words to my girl. Bb F | F7 I know you never even try girl Bb Gm Come on (*come on*), come on (*come on*) Dm Bb Come on (*come on*), come on (*come on*) F F Bb Please please me, oh yeah, like I please you Bb С F Oh yeah, like I please you Bb F Ab | Db C7 | F | F С Oh yeah, like I please you.







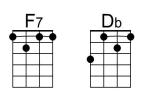






U7



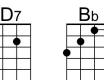


Please Please Me (Lennon & McCartney, 1963) (G) Please Please Me by The Beatles (1963) (E @ 139) Please Please Me by Paul McCartney (Live)

Intro (2x) | G | Bb C7 | C G | Bb C D7 G Last night I said these words to my girl. G C G | G7 I know you never even try girl. Am Come on (come on), come on (come on) Em Come on (come on), come on (come on) G С D | C D7 G Please please me, oh yeah, like I please you. G | G C D7 С G You don't need me to show the way love G | G7 G С Why do I always have to say love Am С Come on (*come on*), come on (*come on*) Em С Come on (*come on*), come on (*come on*) | C D7 G G С D Please please me, oh yeah, like I please you. Bridge С D7 I don't want to sound complaining, but you know there's always rain CG GC G In my heart (in my heart) **D7** I do all the pleasing with you, it's so hard to reason with you С D | C D7 G Oh yeah, why do you make me blue? G C G | Bb C D7 Last night I said these words to my girl. C G | G7 G _ I know you never even try girl Am Come on (*come on*), come on (*come on*) Em С Come on (come on), come on (come on) G Please please me, oh yeah, like I please you С G D Oh yeah, like I please you G Bb | Eb D7 | G | G С D

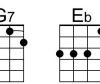
Oh yeah, like I please you

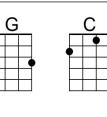




Am









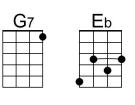




D7

G





Page 136 Rain (John Lennon / Paul McCartney) (C)

С

If the rain comes F G CThey run and hide their heads F G CThey might as well be dead F CIf the rain comes - if the rain comes

С

When the sun shines F G C They slip into the shade (when the sun shines down) F G C And sip their lemonade (when the sun shines down) F When the sun shines -C When the sun shines

Refrain: C F Rrrraaaaaiiiinnnnnn -

Rrrraaaaaiiiinnnnnn - I don't mind C F C Shhhiiiiiiinnnnnee - the weather's fine

С

C F G C

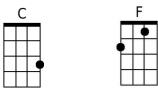
I can show you that when it starts to rain, (when the rain comes down) **F G C** Everything looks the same. (when the rain comes down) **F C** I can show you, I can show you. Refrain

С

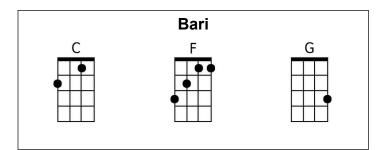
Can you hear me, F G C That when it rains and shines, (when it rains and shines) F G C It's just a state of mind? (when it rains and shines) F C Can you hear me, can you hear me?

С

When the rain comes F G C We run and hide our heads F G C We might as well be dead F When the rain comes -C When the rain comes







Page 137 Rain (John Lennon / Paul McCartney)

G

If the rain comes C D GThey run and hide their heads C D GThey might as well be dead C GIf the rain comes - if the rain comes

G

When the sun shines C D G They slip into the shade (when the sun shines down) C D G And sip their lemonade (when the sun shines down) C When the sun shines – G When the sun shines

G

Can you hear me, C D G That when it rains and shines, (when it rains and shines) C D G It's just a state of mind? (when it rains and shines) C G Can you hear me, can you hear me?

G

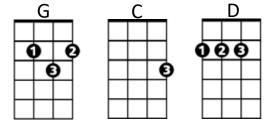
When the rain comes C D G We run and hide our heads C D G We might as well be dead C When the rain comes – G When the rain comes

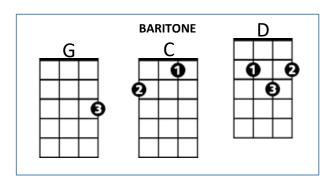
Refrain:

GCGRrrraaaaaiiiinnnnn - I don't mindGCGGShhhhiiiiiiiinnnnnnee - the weather's fine

GCDGI can show you that when it starts to rain,
(when the rain comes down)CDGCDGEEverything looks the same.
(when the rain comes down)CGCGII can show you, I can show you.

(Refrain)





Rock And Roll Music (Chuck Berry, 1957) – Beatles Cover (A) Rock And Roll Music by The Beatles (1964) – Rock and Roll Music (BBC Live) (A @ 167) Rock and Roll Music by Chuck Berry (1957) (Eb @ 165)

$E7 \downarrow \downarrow \downarrow \downarrow \downarrow$

Tacet Just let me hear some of that

Chorus

Α

Rock and roll music, any old way you choose it.

It's got a back beat, you can't lost it, any old time you use it. **E7**

It's gotta be rock roll music, if you wanna dance with me

E7

If you wanna dance with me.

D

1.

Tacet **E7** Α I got no kick against modern jazz, unless they try to play it too darn fast D **E7** And lose the beauty of the melody, until they sound just like a symphony **Tacet** That's why I go for that **Chorus**

2.

E7 Tacet Α I took my loved one over 'cross the tracks, so she can hear my man a-wailin' sax **E7** I must admit they had a rockin' band, man, now they were goin' like a hurrican'. **Tacet** That's why I go for that **Chorus**

3.

E7 Tacet Way down South they had a jubilee, the Georgia folks they had a jamboree D **E7** They're drinkin' home brew from a wooden cup, the folks a-dancin' they got all shook up **Tacet** And started playin' that **Chorus**

4.

E7 Tacet Don't care to hear 'em play a tango, I'm in no mood to take a mambo **E7** It's way to early for the congo, so keep on rockin' that pi-an-o **Tacet** That's why I go for that **Chorus**

Outro 111

Rock And Roll Music (Chuck Berry, 1957) – Beatles Cover (E) Rock And Roll Music by The Beatles (1964) – Rock and Roll Music (BBC Live) (A @ 167) Rock and Roll Music by Chuck Berry (1957) (Eb @ 165)

$B7 \downarrow \downarrow \downarrow \downarrow \downarrow$

Tacet Just let me hear some of that

Chorus

Ε

Rock and roll music, any old way you choose it.

It's got a back beat, you can't lost it, any old time you use it. **B7** F

It's gotta be rock roll music, if you wanna dance with me

B7

If you wanna dance with me.

Α

1.

Tacet **B7** Ε I got no kick against modern jazz, unless they try to play it too darn fast **B7** Α And lose the beauty of the melody, until they sound just like a symphony **Tacet** That's why I go for that **Chorus**

2.

Tacet **B7** Ε I took my loved one over 'cross the tracks, so she can hear my man a-wailin' sax **B7** I must admit they had a rockin' band, man, now they were goin' like a hurrican'. **Tacet** That's why I go for that **Chorus**

3.

Tacet **B7** E Way down South they had a jubilee, the Georgia folks they had a jamboree Α **B7** They're drinkin' home brew from a wooden cup, the folks a-dancin' they got all shook up **Tacet** And started playin' that **Chorus**

4.

B7 Tacet Ε Don't care to hear 'em play a tango, I'm in no mood to take a mambo **B7** It's way to early for the congo, so keep on rockin' that pi-an-o **Tacet** That's why I go for that **Chorus**

<mark>Outro</mark> ↓↓↓

Roll Over Beethoven (Chuck Berry, 1956) (C)

Roll Over Beethoven by Chuck Berry, 1956 (Eb) - Roll Over Beethoven by the Beatles 1963 (D)

Intro | C | F | G7 | C |

CFCI'm gonna write a little letter, gonna mail it to my local D.J.FCFCCYeah an' it's a rockin' little record I want my jockey to play.FG7FG7CG7Roll over Beethoven, I gotta hear it again to-day.

 $\begin{array}{cccc} F & C \\ \mbox{You know, my temperature's risin', the jukebox's blowin' a fuse.} \\ F & C \\ \mbox{My heart's beatin' rhythm and my soul keeps a-singin' the blues.} \\ F & G7 & C \mid G7 \\ \mbox{Roll over Beethoven} and tell Tschaikowsky the news.} \end{array}$

С

Well, if you feelin' like it, go get your lover, then reel and rock it. F Roll it over and move on up just a trifle further C And reel and rock with it, roll it over, F G7 C | G7 Roll over Beethoven, dig these rhythm and blues.

 $\begin{array}{ccc} & F \\ Well, early in the mornin' I'm a-givin' you a warnin' \\ C \\ Don't you step on my blue suede shoes. \\ F & C \\ Hey diddle diddle, I am playin' my fiddle, ain't got nothin' to lose. \\ F & G7 & C \mid G7 \\ Roll over Beethoven and tell Tschaikowsky the news. \\ C & F & C \\ \end{array}$

You know she wiggles like a glow worm, dance like a spinnin' top. F
C
She got a crazy partner, Ya oughta see 'em reel and rock. F
G7
C | G7
Long as she got a dime the music wont never stop.

С

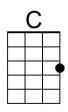
 Roll over Beethoven, roll over Beethoven,

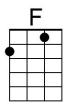
 F
 C

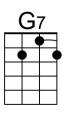
 Roll over Beethoven, roll over Beethoven,

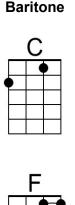
 G7
 C
 F
 G7
 C

 Roll over Beethoven, dig these rhythm and blues.

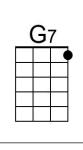










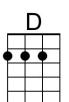


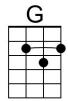
Roll Over Beethoven (Chuck Berry, 1956) (D)

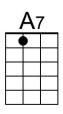
Roll Over Beethoven by Chuck Berry, 1956 (Eb) - Roll Over Beethoven by the Beatles 1963 (D)

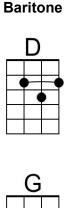
Intro | D | G | A7 | D |

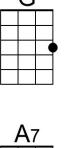
D G D I'm gonna write a little letter, gonna mail it to my local D.J. Yeah an' it's a rockin' little record I want my jockey to play. D | A7 G A7 Roll over Beethoven, I gotta hear it again to-day. D D You know, my temperature's risin', the jukebox's blowin' a fuse. My heart's beatin' rhythm and my soul keeps a-singin' the blues. D | A7 Roll over Beethoven and tell Tschaikowsky the news. D G D I got the rockin' pneumonia, I need a shot of rhythm and blues. I caught the rollin' arthiritis sittin' down at a rhythm re-view. A7 D | A7 Roll over Beethoven they're rockin' in two by two. Well, if you feelin' like it, go get your lover, then reel and rock it. Roll it over and move on up just a trifle further D And reel and rock with it, roll it over, A7 D | A7 Roll over Beethoven, dig these rhythm and blues. D G Well, early in the mornin' I'm a-givin' you a warnin' Don't you step on my blue suede shoes. Hey diddle diddle, I am playin' my fiddle, ain't got nothin' to lose. Δ7 D | A7 Roll over Beethoven and tell Tschaikowsky the news. D G You know she wiggles like a glow worm, dance like a spinnin' top. She got a crazy partner, Ya oughta see 'em reel and rock. **A7** D | A7 Long as she got a dime the music wont never stop.

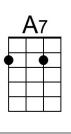












D

Roll over Beethoven, roll over Beethoven, G Roll over Beethoven, roll over Beethoven, A7 | G | A7 | D | Roll over Beethoven, dig these rhythm and blues.

Roll Over Beethoven (Chuck Berry, 1956) (G)

Roll Over Beethoven by Chuck Berry, 1956 (Eb) - Roll Over Beethoven by the Beatles 1963 (D)

Intro | G | C | D7 | G |

GCGI'm gonna write a little letter, gonna mail it to my local D.J.
CGYeah an' it's a rockin' little record I want my jockey to play.
CD7CD7G | D7Roll over Beethoven, I gotta hear it again to-day.

GCGYou know, my temperature's risin', the jukebox's blowin' a fuse.
CGMy heart's beatin' rhythm and my soul keeps a-singin' the blues.
CD7CD7GRoll over Beethoven and tell Tschaikowsky the news.

GCGI got the rockin' pneumonia, I need a shot of rhythm and blues.GCGI caught the rollin' arthiritis sittin' down at a rhythm re-view.CD7GJP7GCD7</

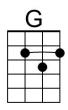
G

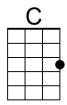
Well, if you feelin' like it, go get your lover, then reel and rock it. C Roll it over and move on up just a trifle further G And reel and rock with it, roll it over, C D7 G | D7 Roll over Beethoven, dig these rhythm and blues.

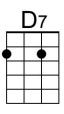
 $\begin{array}{ccc} G & C \\ \mbox{Well, early in the mornin' I'm a-givin' you a warnin'} \\ G \\ \mbox{Don't you step on my blue suede shoes.} \\ C & G \\ \mbox{Hey diddle diddle, I am playin' my fiddle, ain't got nothin' to lose.} \\ C & D7 & G \mid D7 \\ \mbox{Roll over Beethoven} and tell Tschaikowsky the news.} \end{array}$

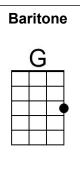
GCGYou know she wiggles like a glow worm, dance like a spinnin' top.GCGShe got a crazy partner, Ya oughta see 'em reel and rock.CD7GID7GLong as she got a dime the music wont never stop.

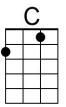
G

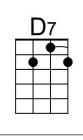












This page is intentionally blank

Sgt. Pepper's Lonely Hearts Club Band (Lennon & McCartney, 1967) (G) Sgt. Pepper's Lonely Hearts Club Band by The Beatles (G) 4/4 Time - 96 BPM Intro A | A | C | G Strum Pattern $|\downarrow\downarrow\downarrow\uparrow\uparrow\downarrow\uparrow\downarrow\downarrow|$ G С G It was twenty years ago to-day, Sergeant Pepper taught the band to play. They've been going in and out of style, but they're guaranteed to raise a smile. So may I introduce to you the act you've known for all these years: Sergeant Pepper's Lonely Heart's Club Band! Bridge 1 (French Horn Quartet Solo) C7 | F | C | D | D Chorus С G Gm G We're Sergeant Pepper's Lonely Heart's Club Band. We hope you will enjoy the show. D Gm G Sergeant Pepper's Lonely Heart's Club Band. Sit back and let the evening go. (CAF#D) Sergeant Pepper's Lonely, Sergeant Pepper's Lonely, Sergeant Pepper's Lonely Heart's Club Band. Bridge 2 **F7** С С It's wonderful to be here, it's certainly a thrill. You're such a lovely audience! We'd like to take you home with us, we'd love to take you home. G G I don't really wanna stop the show but I thought you might like to know That the singer's gonna sing a song, and he wants you all to sing a-long. So may I introduce to you the one and only *Billy Shears*, and G Sergeant Pepper's Lonely Heart's Club Band. Instrumental Transition to "With A Little Help From My Friends": | Ab | Ab | Ab | Bb | C | C |

the ^bVI | ^bVII | I progression

With A Little Help from My Friends (Lennon & McCartney, 1967) (E) With A Little Help from My Friends by The Beatles (E)

Strum Pattern: $\downarrow \downarrow \uparrow \downarrow \downarrow \uparrow \downarrow 4/4$ Time - 112 BPM

Ε

С D Ε IEI Bil-----Shears!

Ε В F#m R What would you think if I sang out of tune? Would you stand up and walk out on me? F#m Ε В Lend me your ears and I'll sing you a song, and I'll try not to sing out of key. Oh,

Chorus 1

D Α Ε D Α Ε I get by with a little help from my friends, Mm, I get high with a little help from my friends, Ε D Α Mm, Going to try with a little help from my friends.

Ε F#m В F В What do I do when my love is away? (Does it worry you to be a-lone?) F#m Ε How do I feel by the end of the day? (Are you sad because you're on your own?). No,

Chorus 2

D Α Ε D Ε I get by with a little help from my friends, mm, I get high with a little help from my friends, D Α Oh, going to try with a little help from my friends.

Bridge

C#m F# Ε D (Do you need any-body?) I just need some-body to love. C#m F# E D (Could it be any-body?) Oh, I want some-body to love.

Ε В F#m Ε (Would you be-lieve in a love at first sight?) Yes I'm certain that it happens all the time. F#m (What do you see when you turn out the light?) I can't tell you, but I know it's mine. Oh, Repeat Chorus 2 & Bridge Outro

D Α Ε D Α Ε I get by with a little help from my friends, mm, I get high with a little help from my friends, Α Ε Oh, going to try with a little help from my friends. C | D | E Yes, I get by with a little help from my friends, with a little help from my frie-----nds.

Sqt. Pepper's Lonely Hearts Club Band (Lennon & McCartney, 1967) (C) Sgt. Pepper's Lonely Hearts Club Band by The Beatles (G) 4/4 Time - 96 BPM Intro D | D | F | C Strum Pattern $|\downarrow\downarrow\downarrow\uparrow\downarrow\uparrow\downarrow\downarrow\downarrow|$ С F С It was twenty years ago to-day, Sergeant Pepper taught the band to play. They've been going in and out of style, but they're guaranteed to raise a smile. So may I introduce to you the act you've known for all these years: Sergeant Pepper's Lonely Heart's Club Band! Eridge 1 (A#rench Horn Quartet Solo) F7 | A# | F | G | G **Chorus** Cm F С We're Sergeant Pepper's Lonely Heart's Club Band. We hope you will enjoy the show. D С G Cm Sergeant Pepper's Lonely Heart's Club Band. Sit back and let the evening go. (FDBG) Sergeant Pepper's Lonely, Sergeant Pepper's Lonely, Sergeant Pepper's Lonely Heart's Club Band. Bridge 2 F Bb7 F It's wonderful to be here, it's certainly a thrill. You're such a lovely audience! We'd like to take you home with us, we'd love to take you home. С I don't really wanna stop the show but I thought you might like to know That the singer's gonna sing a song, and he wants you all to sing a-long. So may I introduce to you the one and only *Billy Shears*, and

Sergeant Pepper's Lonely Heart's Club Band!

Sqt. Pepper's Lonely Hearts Club Band (Lennon & McCartney, 1967) (F) Sgt. Pepper's Lonely Hearts Club Band by The Beatles (G) 4/4 Time - 96 BPM Intro G | G | Bb | F Strum Pattern $|\downarrow\downarrow\downarrow\uparrow\downarrow\uparrow\downarrow\downarrow\downarrow|$ F Bb F G It was twenty years ago to-day, Sergeant Pepper taught the band to play. Bb They've been going in and out of style, but they're guaranteed to raise a smile. Bb So may I introduce to you the act you've known for all these years: Bb7 Sergeant Pepper's Lonely Heart's Club Band! Bridge 1 (French Horn Quartet Solo) Bb7 | Eb | Bb | C | C Chorus Fm Bb F We're Sergeant Pepper's Lonely Heart's Club Band. Bb We hope you will enjoy the show. G С Fm Bb Sergeant Pepper's Lonely Heart's Club Band. Sit back and let the evening go. (BbGEC) Bb Sergeant Pepper's Lonely, Sergeant Pepper's Lonely, Bb Sergeant Pepper's Lonely Heart's Club Band. Bridge 2 Bb Eb7 Bb It's wonderful to be here, it's certainly a thrill. You're such a lovely audience! С We'd like to take you home with us, we'd love to take you home. F F G Bb I don't really wanna stop the show but I thought you might like to know G Bb That the singer's gonna sing a song, and he wants you all to sing a-long. G Bb So may I introduce to you the one and only *Billy Shears*, and Bb7

Sergeant Pepper's Lonely Heart's Club Band!

Page 148 Sgt. Pepper's Lonely Hearts Club Band (Lennon & McCartney, 1967) (G) Sgt. Pepper's Lonely Hearts Club Band by The Beatles (G) 4/4 Time - 96 BPM Intro A | A | C | G Strum Pattern $|\downarrow\downarrow\downarrow\uparrow\downarrow\uparrow\downarrow\downarrow\downarrow|$ G С G It was twenty years ago to-day, Sergeant Pepper taught the band to play. They've been going in and out of style, but they're guaranteed to raise a smile. So may I introduce to you the act you've known for all these years: Sergeant Pepper's Lonely Heart's Club Band! Bridge 1 (French Horn Quartet Solo) C7 | F | C | D | D **Chorus** С G Gm G We're Sergeant Pepper's Lonely Heart's Club Band. We hope you will enjoy the show. D Gm Α G Sergeant Pepper's Lonely Heart's Club Band. Sit back and let the evening go. (CAF#D) Sergeant Pepper's Lonely, Sergeant Pepper's Lonely, Sergeant Pepper's Lonely Heart's Club Band. Bridge 2 **F7** С С It's wonderful to be here, it's certainly a thrill. You're such a lovely audience! We'd like to take you home with us, we'd love to take you home. G G I don't really wanna stop the show but I thought you might like to know That the singer's gonna sing a song, and he wants you all to sing a-long. So may I introduce to you the one and only *Billy Shears*, and G

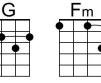
Sergeant Pepper's Lonely Heart's Club Band.

She Loves You (John Lennon & Paul McCartney, 1963) (C) She Loves You by The Beatles (G @ 150)

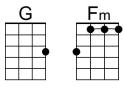
Intro $C \downarrow C \downarrow$ С Am **D7** Am She loves you, yeah, yeah, yeah. She loves you, yeah, yeah, yeah | C She loves you, yeah, yeah, yeah yeah. С Am7 Em G D7 You think you've lost your love, well, I saw her yester-day Am7 Em It's you she's thinking of, and she told me what to say. She said **Pre-chorus** Em Am7 Am7 (Am7 Abm7 Gm7) С She loves you, and you know that can't be bad. G | G Yes she loves you, and you know you should be glad Am7 Em G G Fm. She said you hurt her so, she almost lost her mind Am7 Em С G But now she said she knows, you're not the hurting kind. She said. Pre-chorus 1st Chorus С **D7** Am She loves you, yeah, yeah, yeah. She loves you, yeah, yeah, yeah Fm G C | C With a love \downarrow like \downarrow that \downarrow you know you should be glad D7 С Am7 Em G You know it's up to you, I think it's only fair С Am7 Em G Pride can hurt you too, a-pologize to her. Because, **Pre-chorus** 2nd Chorus Am7 Em **D7** Am She loves you, yeah, yeah, yeah. She loves you, yeah, yeah, yeah Fm C | Am G With a love \downarrow like \downarrow that \downarrow you know you should be glad. G Ηm Outro Fm G С | Am With a love \downarrow like \downarrow that \downarrow you know you should be glad. Fm **G7** C | C With a love \downarrow like \downarrow that \downarrow you know you should be glad. Am

Yeah yeah yeah. Yeah yeah yeah. Yeah!









She Loves You (John Lennon & Paul McCartney, 1963) (F) She Loves You by The Beatles (G @ 150)

Intro **F**↓ **F**↓ F Dm **G7** Dm She loves you, yeah, yeah, yeah. She loves you, yeah, yeah, yeah Bb IF She loves you, yeah, yeah, yeah yeah. F Dm7 Am С G7 Bь You think you've lost your love, well, I saw her yester-day Dm7 Am С It's you she's thinking of, and she told me what to say. She said **Pre-chorus** Dm7 F Dm7 (Dm7 Dbm7 Cm7) She loves you, and you know that can't be bad. | C Bbm С Yes she loves you, and you know you should be glad Dm7 Am She said you hurt her so, she almost lost her mind F Dm7 Am But now she said she knows, you're not the hurting kind. She said. **Pre-chorus** F 1st Chorus Dm **G7** Dm She loves you, yeah, yeah, yeah. She loves you, yeah, yeah, yeah Bbm С F|F With a love \downarrow like \downarrow that \downarrow you know you should be glad. G7 Dm7 Am С You know it's up to you, I think it's only fair F Dm7 Am С Pride can hurt you too, a-pologize to her. Because, **Pre-chorus** 2nd Chorus Dm7 **G7** Dm She loves you, yeah, yeah, yeah. She loves you, yeah, yeah, yeah Bbm | Dm F With a love \downarrow like \downarrow that \downarrow you know you should be glad. С Outro С Bbm F | Dm With a love \downarrow like \downarrow that \downarrow you know you should be glad. Bbm **C7** F | F With a love \downarrow like \downarrow that \downarrow you know you should be glad. Dm Bb

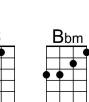
Yeah yeah yeah. Yeah yeah yeah. Yeah!





;		E	3b	m
(
			(
		•	•	





She Loves You (John Lennon & Paul McCartney, 1963) (G) She Loves You by The Beatles (G @ 150)

Intro $\mathbf{G} \downarrow \mathbf{G} \downarrow$ G Em **A7** Em She loves you, yeah, yeah, yeah. She loves you, yeah, yeah, yeah С | G She loves you, yeah, yeah, yeah yeah. G Em7 Bm D Α7 You think you've lost your love, well, I saw her yester-day Em7 Bm It's you she's thinking of, and she told me what to say. She said **Pre-chorus** Em7 Bm Em7 (Em7 Ebm7 Dm7) G She loves you, and you know that can't be bad. D Yes she loves you, and you know you should be glad Em7 Bm \square She said you hurt her so, she almost lost her mind Em7 Bm D G But now she said she knows, you're not the hurting kind. She said, Pre-chorus G Em 1st Chorus **A7** Em She loves you, yeah, yeah, yeah. She loves you, yeah, yeah, yeah Cm **G** | **G** D With a love \downarrow like \downarrow that \downarrow you know you should be glad. Α7 G Em7 Bm D You know it's up to you, I think it's only fair G Em7 Bm D Pride can hurt you too, a-pologize to her. Because, **Pre-chorus** 2nd Chorus Em7 Bm **A7** Em She loves you, yeah, yeah, yeah. She loves you, yeah, yeah, yeah Cm G | Em With a love \downarrow like \downarrow that \downarrow you know you should be glad. **C**m Outro Cm D G | Em With a love \downarrow like \downarrow that \downarrow you know you should be glad. Cm **D7** G | G With a love \downarrow like \downarrow that \downarrow you know you should be _ glad. Em G

Yeah yeah yeah. Yeah yeah yeah. Yeah!

She's A Woman (John Lennon & Paul McCartney, 1964) (A) She's A Woman by The Beatles (1964) (A @ 90)

Intro E7 $\downarrow \downarrow \downarrow \downarrow$ | D7 $\downarrow \downarrow \downarrow \downarrow$ | A7 $\downarrow \downarrow \downarrow \downarrow$ | A7 $\downarrow \downarrow \downarrow \downarrow$ | A7 $\downarrow \downarrow \downarrow \downarrow$ | **A7 D7** $| A7 \downarrow \downarrow \downarrow \downarrow \downarrow |$ My love don't give me presents, **D7** $| \mathbf{A7} \downarrow \downarrow \downarrow \downarrow \downarrow |$ I know that she's no peasant. **D7** Only ever has to give me, love forever and forever. **A7 D7** $| A7 \downarrow \downarrow \downarrow \downarrow \downarrow |$ My love don't give me presents. **E7 D7** Turn me on when I get lonely, people tell me that she's only **A7** $|A7 \downarrow \downarrow | E7 \downarrow \downarrow |$ **D7** Fooling, I know she isn't. **A7 D7 D7** $| A7 \downarrow \downarrow \downarrow \downarrow \downarrow |$ $| A7 \downarrow \downarrow \downarrow \downarrow \downarrow |$ She don't give boys the eye, she hates to see me cry. **D7** She is happy just to hear me, say that I will never leave her. **A7 | A7** ↓ ↓ ↓ ↓ | **D7** She don't give boys the eye. **D7 E7** She will never make me jealous, gives me all her time as well as A7 **D7** $| A7 \downarrow \downarrow \downarrow \downarrow \downarrow |$ Loving, don't ask me why. **Bridge** C#m F#7 C#m Ε D She's a woman who understands, she's a woman who loves her man. **Repeat Verse 1**

Optional Instrumental (12-bar Blues)

Repeat Bridge

Repeat Verse 1

Outro

A7

She's a woman, she's a woman, she's a woman, she's a woman.

She's A Woman (John Lennon & Paul McCartney, 1964) (E) She's A Woman by The Beatles (1964) (A @ 90)

Intro B7 $\downarrow \downarrow \downarrow \downarrow$ | A7 $\downarrow \downarrow \downarrow \downarrow$ | E7 $\downarrow \downarrow \downarrow \downarrow$ | E7 $\downarrow \downarrow \downarrow \downarrow$ | E7 **E7** Α7 $| E7 \downarrow \downarrow \downarrow \downarrow \downarrow |$ My love don't give me presents, **A7** $| E7 \downarrow \downarrow \downarrow \downarrow \downarrow |$ I know that she's no peasant. **A7** Only ever has to give me, love forever and forever. **E7 A7** | E7 ↓ ↓ ↓ ↓ | My love don't give me presents. **B7 A**7 Turn me on when I get lonely, people tell me that she's only **E7 A7** $| E7 \downarrow \downarrow | B7 \downarrow \downarrow |$ Fooling, I know she isn't. **E7** Α7 $| \mathbf{E7} \downarrow \downarrow \downarrow \downarrow \downarrow |$ **A7** | E7 $\downarrow \downarrow \downarrow \downarrow \downarrow$ | She don't give boys the eye, she hates to see me cry. **A7** She is happy just to hear me, say that I will never leave her. **E7 A7** | E7 ↓ ↓ ↓ ↓ | She don't give boys the eye. **B7** A7 She will never make me jealous, gives me all her time as well as **E7 A7** $| \mathbf{E7} \downarrow \downarrow \downarrow \downarrow \downarrow |$ Loving, don't ask me why. **Bridge** G#m C#7 G#m В She's a woman who understands, she's a woman who loves her man.

Repeat Verse 1

Optional Instrumental (12-bar Blues)

Repeat Bridge

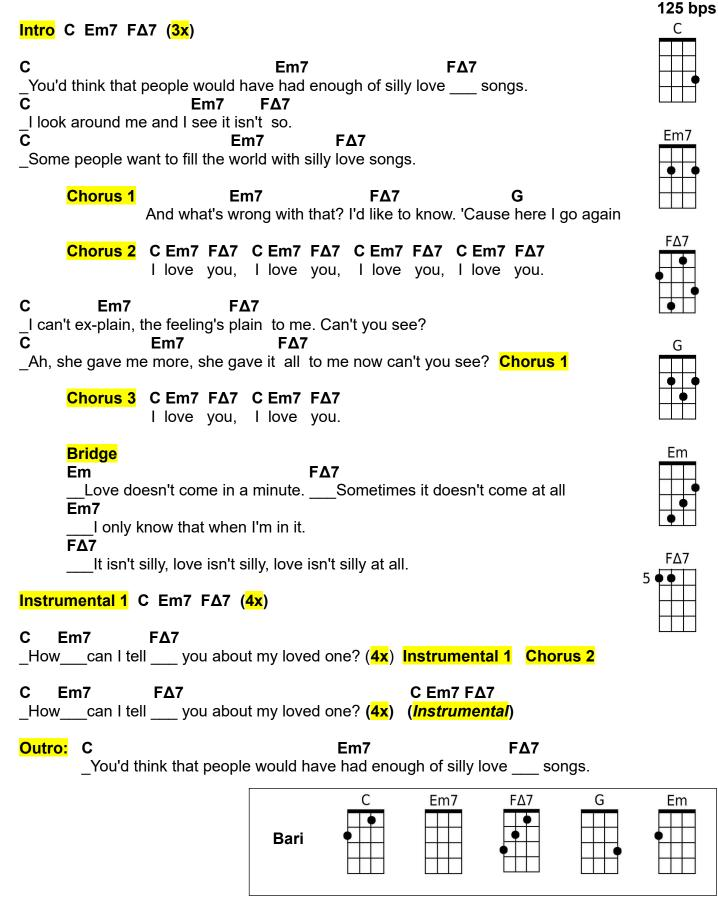
Repeat Verse 1

Outro

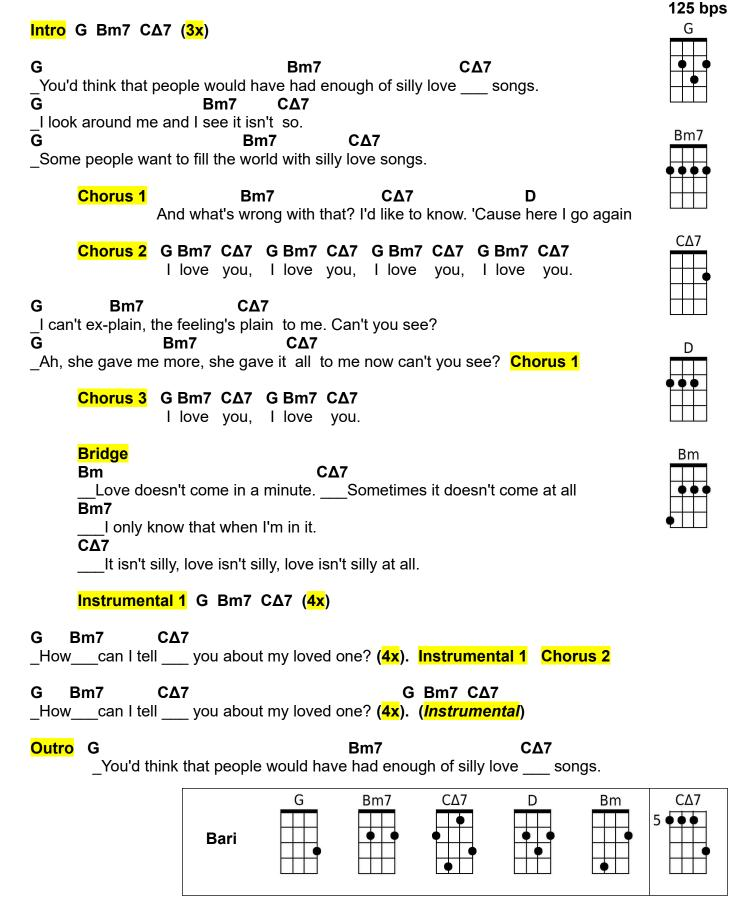
E7

She's a woman, she's a woman, she's a woman, she's a woman.

Silly Love Songs (Paul McCartney, 1976) (C)



Silly Love Songs (Paul McCartney, 1976) (G)



Slow Down (Larry Williams, 1957) (C) Slow Down by The Beatles (1964) (C @ 169) Slow Down by Larry Williams (1957)

Slow Down by Larry Williams (1957)

С	С	С	С
F	F	С	С
G	F	С	С

Intro (12-bar blues progression – I IV V – as above)

С

Well, come on pretty baby won't you walk with me. Come on pretty baby won't you talk with me Come on pretty baby give me one more chance Try and save our romance,

<mark>Chorus</mark>

F| F |C | C | C |Slow down!Baby, now you're moving way too fast,GFYou gotta gimme little loving, gimme little loving, _____ ow,C | C | C | CIf you want our love to last.

С

Well I used to walk you home baby after school, Carry your books home, too. But now you got a boyfriend down the street Baby, what're you trying to do a do? You better **Chorus**

Optional Instrumental (12-bar blues progression – I IV V – as above)

Bridge

C Well you know that I love you, tell the world I do. Come on pretty baby, why can't you be true I need you badly, baby, oh so bad, the best little woman I ever had. **Chorus**

FC | C | C |Baby, now you're moving way too fast,GFCYou gotta gimme little loving, gimme little loving, _____ ow,C | C | C | CIf you want our love to last.

Slow Down (Larry Williams, 1957) (F) Slow Down by The Beatles (1964) (C @ 169)

Slow Down by Larry Williams (1957)

F	F	F	F
Bb	Bb	F	F
С	Bb	F	F

Intro (12-bar blues progression – I IV V – as above)

F

Well, come on pretty baby won't you walk with me. Come on pretty baby won't you talk with me Come on pretty baby give me one more chance Try and save our romance,

Chorus

Bb | Bb | F | F | F | Baby, now you're moving way too fast, Slow down! С Bb You gotta gimme little loving, gimme little loving, ow, | F | F | F F If you want our love to last.

F

Well I used to walk you home baby after school, Carry your books home, too. But now you got a boyfriend down the street Baby, what're you trying to do a do? You better **Chorus**

Optional Instrumental (12-bar blues progression – I IV V – as above)

Bridge

F

Well you know that I love you, tell the world I do. Come on pretty baby, why can't you be true I need you badly, baby, oh so bad, the best little woman I ever had. Chorus

Bb F | F | F | Baby, now you're moving way too fast, Bb F You gotta gimme little loving, gimme little loving, ow, | F | F | F F If you want our love to last.

Slow Down (Larry Williams, 1957) (G) Slow Down by The Beatles (1964) (C @ 169)

Slow Down by Larry Williams (1957)

G	G	G	G
С	С	G	G
D	С	G	G

Intro (12-bar blues progression – I IV V – as above)

G

Well, come on pretty baby won't you walk with me. Come on pretty baby won't you talk with me Come on pretty baby give me one more chance Try and save our romance,

Chorus

С G | G | G | Baby, now you're moving way too fast, Slow down! С G You gotta gimme little loving, gimme little loving, ow, | G | G | G G If you want our love to last.

G

Well I used to walk you home baby after school, Carry your books home, too. But now you got a boyfriend down the street Baby, what're you trying to do a do? You better **Chorus**

Optional Instrumental (12-bar blues progression – I IV V – as above)

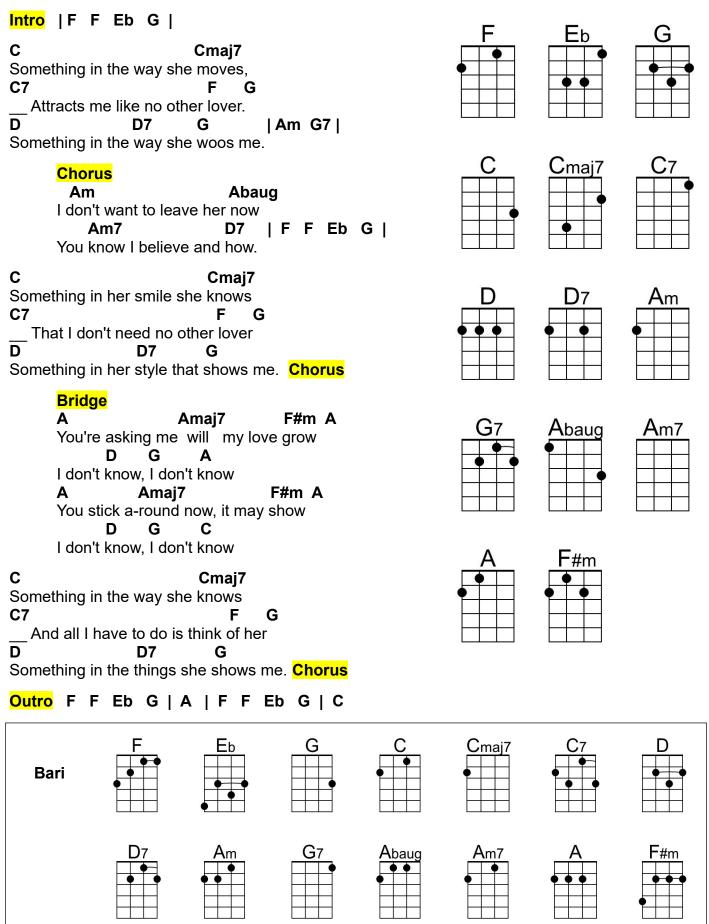
Bridge

G

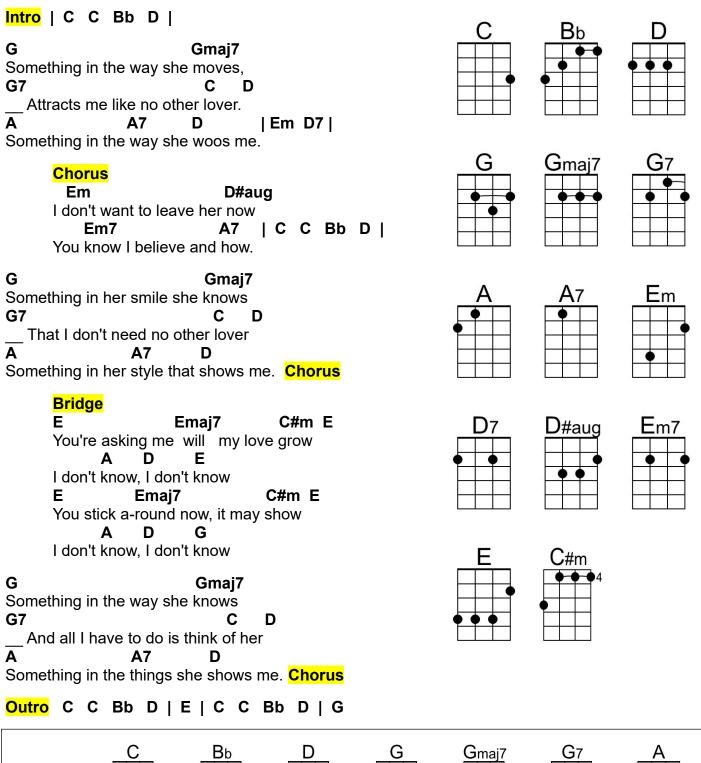
Well you know that I love you, tell the world I do. Come on pretty baby, why can't you be true I need you badly, baby, oh so bad, the best little woman I ever had. Chorus

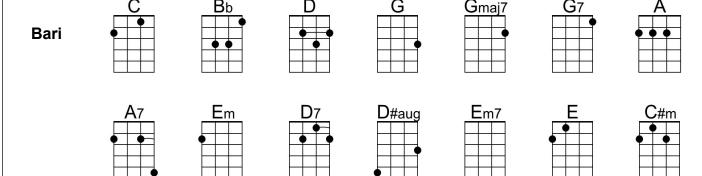
С G | G | G | Baby, now you're moving way too fast, D С G You gotta gimme little loving, gimme little loving, ow, | G | G | G G If you want our love to last.

Something (George Harrison, 1968) (C)



Something (George Harrison, 1968) (G)





Tell Me Why (John Lennon & Paul McCartney, 1964) (C) **<u>Tell Me Why</u>** by The Beatles (D)

> 4/4 – 150 BPM (Chords in Gray are optional)

to me.

G7

G7

G7

me.

G7

Intro Dm G7 | Dm G7 | Dm G7 | Dm G7 | Chorus Dm7 G7 **|G7 Cm7 F7 |C Dm7** |C |Am |Dm7 Tell me why ____ you cried ____ and why you lied |G7 Cm7 F7 |C Dm7 G7 |C |Am |Dm7 Tell me why ____you cried ____ and why you lied to **G7** С Dm7 Am Well, I gave you everything I had, but you left me sitting on my own Dm7 Am С Did you have to treat me oh so bad? All I do is hang my head and moan. Chorus G7 С Dm7 Am If it's something that I've said or done. Tell me what, and I'll apolo-gize. Am Dm7 С If you don't I really can't go on, holding back these tears in my eyes. Chorus

Bridge

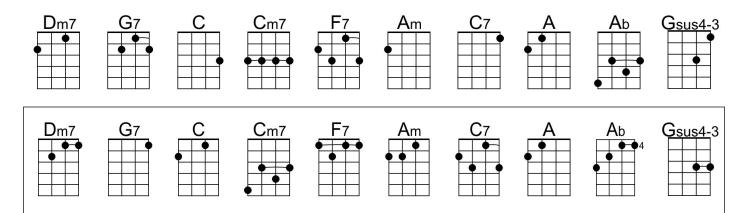
C7 F7 G7 Well, I beg you on my bended knees, if you'll only listen to my pleas. Am

Is there anything I can do?

C - G7 Dm7 **G7** 'Cause I really can't stand it, I'm so in love with you.

Dm7 G7 |C |Am Dm7 |G7 Cm7 F7 |C Dm7 Tell me |why ____you cried _____ and why you lied _____ to me. |G7 Dm7 |G7 Gm | IC IAm IDm7 G7 Tell me why you cried and why you lied to me.

(Hold) **Outro** Am Ab | Gsus4-3 C



Tell Me Why (John Lennon & Paul McCartney, 1964) (D) Tell Me Why by The Beatles (D)

> 4/4 – 150 BPM (Chords in Gray are optional)

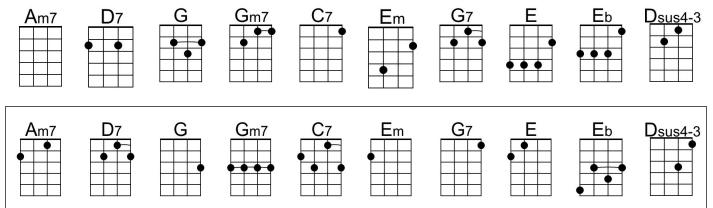
<mark>Intro</mark> Em7 A7 | Em7 A7 | Em7 A7 | Em7 A7 |

Chorus Em7 A7 |D |Bm lEm7 A7 Dm7 G7 D Em7 Tell me why ___ you cried ___ and why you lied to me. A7 |D |Bm |Em7 |A7 Dm7 G7 |D Em7 Tell me why ____you cried ____ and why you lied to me. A7 Bm Em7 **A7** D Well, I gave you everything I had, but you left me sitting on my own Em7 Bm **A7** D Did you have to treat me oh so bad? All I do is hang my head and moan. Chorus A7 D Em7 **A7** Bm If it's something that I've said or done. Tell me what, and I'll apolo-gize. Bm Em7 **A7** If you don't I really can't go on, holding back these tears in my eyes. Chorus **Bridge** D7 **G7 A7** Well, I beg you on my bended knees, if you'll only listen to my pleas. Bm Is there anything I can do? D - A7 Em7 **A7** 'Cause I really can't stand it, I'm so in love with you. Em7 A7 |D |Bm |A7 Dm7 G7 |D Em7 IEm7 ___ Tell me |why __ you cried __ and why you lied to me. |Em7 |A7 Em7 |A7 Am | |D |Bm A7 Tell me why you cried and why you lied to me. (Hold) Outro Bm Bb | Asus4-3 D Em7 Bm Dm7 Em7 Dm7 G7 Bm D7 В As<u>us4-</u>3 Α7 Bb

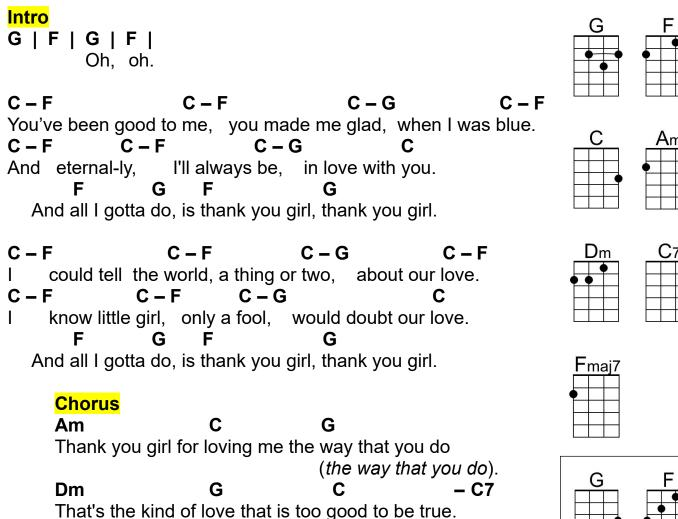
Tell Me Why (John Lennon & Paul McCartney, 1964) (G)

4/4 – 150 BPM (Chords in Gray are optional)

<u>Tell Me Why</u> by The Beatles (D) Intro Am D7 | Am D7 | Am D7 | Am D7 | **Chorus** Am7 D7 |G |Em |Am7 **|D7 Gm7 C7 |G Am7** Tell me why __ you cried __ and why you lied to me. **|D7 Gm7 C7 |G Am7** D7 |G |Em |Am7 Tell me why ____you cried ____ and why you lied to me. **D7** Em **D7** G Am7 Well, I gave you everything I had, but you left me sitting on my own Am7 Em **D7** G Did you have to treat me oh so bad? All I do is hang my head and moan. Chorus D7 G Em **D7** Am7 If it's something that I've said or done. Tell me what, and I'll apolo-gize. Em Am7 **D7** If you don't I really can't go on, holding back these tears in my eyes. Chorus **Bridge G7 C7 D7** Well, I beg you on my bended knees, if you'll only listen to my pleas. Em Is there anything I can do? G - D7 Am7 **D7** 'Cause I really can't stand it, I'm so in love with you. Am7 D7 |G |Em **|D7 Gm7 C7 |G Am7** Am7 ___ Tell me |why __ you cried __ and why you lied ___ to me. |Am7 |D7 Am7 |D7 Dm | IG IEm D7 Tell me why you cried and why you lied to me. (Hold) **Outro** Em Eb | Dsus4-3 G



Thank You Girl (Lennon & McCartney, 1963) (C) Thank You Girl by The Beatles (1963) (D @ 138)



G

And all I gotta do, is thank you girl, thank you girl.

F

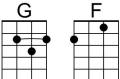
Repeat Intro & Verse 1

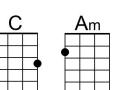
F

Outro

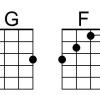
C | F | C Fmaj7 | C Fmaj7 | Oh Oh Oh -----> C | F | C Fmaj7 | C Fmaj7 | Oh Oh Oh -----> C | F | C Fmaj7 | C | C Oh Oh Oh ----->

G



















Thank You Girl (Lennon & McCartney, 1963) (G) Thank You Girl by The Beatles (1963) (D @ 138)

Intro D | C | D | C | Oh, oh.

G-CG-CG-DG-CYou've been good to me, you made me glad, when I was blue.G-CG-CG-DGAnd eternal-ly, I'll always be, in love with you.CDCAnd all I gotta do, is thank you girl, thank you girl.

G - CG - CG – C **G** – **D** could tell the world, a thing or two, about our love. G - CG – C **G** – **D** G know little girl, only a fool, would doubt our love. L С D С And all I gotta do, is thank you girl, thank you girl.

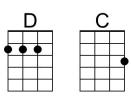
<mark>Chorus</mark>

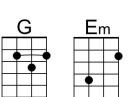
EmGDThank you girl for loving me the way that you do
(the way that you do).AmDG-G7That's the kind of love that is too good to be true.
CDCDDAnd all I gotta do, is thank you girl, thank you girl.


Repeat Intro & Verse 1

<mark>Outro</mark>

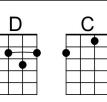
G | C | G Cmaj7 | G Cmaj7 | Oh Oh Oh -----> G | C | G Cmaj7 | G Cmaj7 | Oh Oh Oh -----> G | C | G Cmaj7 | G | G Oh Oh Oh ----->



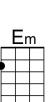




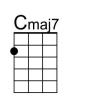
С	ma	aj7











The Ballad Of John And Yoko (Lennon & McCartney, 1969) (A) The Ballad Of John And Yoko by The Beatles (1969) (E)

<mark>Intro</mark> A | A

Α

Standing in the dock at Southampton, trying to get to Holland or France A7

The man in the mac said, "You've got to go back." You know they didn't even give us a chance

<mark>Chorus</mark>

D A Christ, you know it ain't easy. You know how hard it can be. E7 A | A The way things are going, they're going to crucify me.

A

Finally made the plane into Paris, honeymooning down by the Seine **A7**

Peter Brown call to say, "You can make it O.K." You can get married in Gibraltar near Spain." Chorus

Α

Drove from Paris to the Amsterdam Hilton, talking in our beds for a week **A7**

The newspeople said "Say, what're you doing in bed?" I said, "We're only trying to get us some peace." **Chorus**

D

Saving up your money for a rainy day, giving all your clothes to charity **Bridge** Last night the wife said, "Oh boy when you're dead

E7

You don't take nothing with you but your soul." Think!

Α

Made a lightning trip to Vienna, eating chocolate cake in a bag

A7

The newspapers said, she's gone to his head They look just like to Gurus in drag. **Chorus**

The Ballad of John and Yoko (A) – Page 2

Α

Caught the early plane back to London, fifty acorns tied in a sack A7

The men from the press, said "we wish you success. It's good to have the both of you back."

Chorus

D A Christ, you know it ain't easy. You know how hard it can be. E7 A | A The way things are going, they're going to crucify me.

The Ballad Of John And Yoko (Lennon & McCartney, 1969) (E) The Ballad Of John And Yoko by The Beatles (1969) (E)

<mark>Intro</mark> E | E

Ε

Standing in the dock at Southampton, trying to get to Holland or France **E7**

The man in the mac said, "You've got to go back." You know they didn't even give us a chance

<mark>Chorus</mark>

A E Christ, you know it ain't easy. You know how hard it can be. B7 E | E The way things are going, they're going to crucify me.

Е

Finally made the plane into Paris, honeymooning down by the Seine **E7**

Peter Brown call to say, "You can make it O.K."

You can get married in Gibraltar near Spain." Chorus

Ε

Drove from Paris to the Amsterdam Hilton, talking in our beds for a week **E7**

The newspeople said "Say, what're you doing in bed?" I said, "We're only trying to get us some peace." **Chorus**

Α

Saving up your money for a rainy day, giving all your clothes to charity **Bridge** Last night the wife said, "Oh boy when you're dead

B7

You don't take nothing with you but your soul." Think!

Ε

Made a lightning trip to Vienna, eating chocolate cake in a bag

E7

The newspapers said, she's gone to his head They look just like to Gurus in drag. **Chorus**

The Ballad of John and Yoko (E) – Page 2

Ε

Caught the early plane back to London, fifty acorns tied in a sack **E7**

The men from the press, said "we wish you success. It's good to have the both of you back."

<mark>Chorus</mark>

AEChrist, you know it ain't easy. You know how hard it can be.B7E | EThe way things are going, they're going to crucify me.

The Long And Winding Road (McCartney & Lennon, 1968) (Am) <u>The Long And Winding Road</u> by The Beatles (Cm)

Am	Em	F	С	C7	F	
The long a	nd winding	g road	l, that lead	s to you	ır doo	or,
Em	Am	7 Dm	7	G7	,	C - C7
Will never of	disap-pea	r	I've seen	that roa	ad be-	-fore.
F Em	Am	Am7	Dm7	G	7	С
_ It always	leads me	here	Lea	ds me to	o you	r door.

F Am Em F С **C7** The wild and windy night, that the rain washed a-way, Am7 Dm7 **G7** C - C7 Em Has left a pool of tears, ____ Crying for the day. F Em Am7 Dm7 С Am **G7** _ Why leave me standing here? ____ Let me know the way.

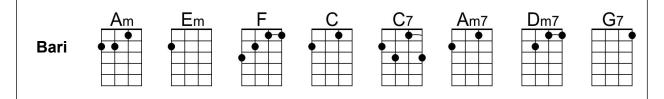
Bridge

CFCDm7G7Many times I've been alone and many times I've criedCFCDm7G7Anyway you'll never know the many ways I've tried.


Am Em F С **C7** F And still they lead me back, to the long winding road, Em Am7 Dm7 **G7** C - C7 You left me standing here a long, long time a-go. F Em Am7 Dm7 Am **G7** С Don't leave me waiting here, lead me to your door.

Instrumental Bridge

Em С **C7** Am F F But still they lead me back, to the long winding road, Am7 Dm7 Em **G7** C - C7 You left me standing here a long, long time a-go Am7 Dm7 F Em Am **G7** С Don't keep me waiting here, lead me to your door. С Yeah, yeah, yeah, yeah.



Am Em





Dm7

(G	7
		•

The Long And Winding Road (McCartney & Lennon, 1968) (Em) <u>The Long And Winding Road</u> by The Beatles (Cm)

Em С G **G7** С Bm The long and winding road, that leads to your door, Em7 Am7 **D7** G - G7 Bm Will never disap-pear I've seen that road be-fore. Em7 Am7 **D7** Bm Em G С It always leads me here Leads me to your door.

Em Bm С G **G7** С The wild and windy night, that the rain washed a-way, Em7 Am7 D7 G - G7 Bm Has left a pool of tears, ____ Crying for the day. Em7 Am7 **D7** С Bm Em G _ Why leave me standing here? ____ Let me know the way.

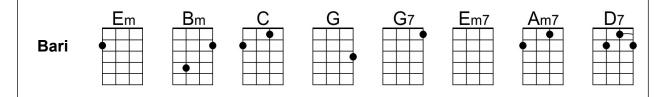
Bridge

GCGAm7D7Many times I've been alone and many times I've criedGCGAm7D7Anyway you'll never know the many ways I've tried.

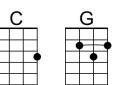
Em Bm С **G7** С G And still they lead me back, to the long winding road, Bm Em7 Am7 **D7** G - G7 You left me standing here a long, long time a-go. Em7 Am7 С Bm Em **D7** G Don't leave me waiting here, lead me to your door.

Instrumental Bridge

Bm G **G7** Em С С But still they lead me back, to the long winding road, Em7 Am7 Bm **D7** G - G7 You left me standing here a long, long time a-go Em7 Am7 С Bm Em **D7** G Don't keep me waiting here, lead me to your door. G Yeah, yeah, yeah, yeah.



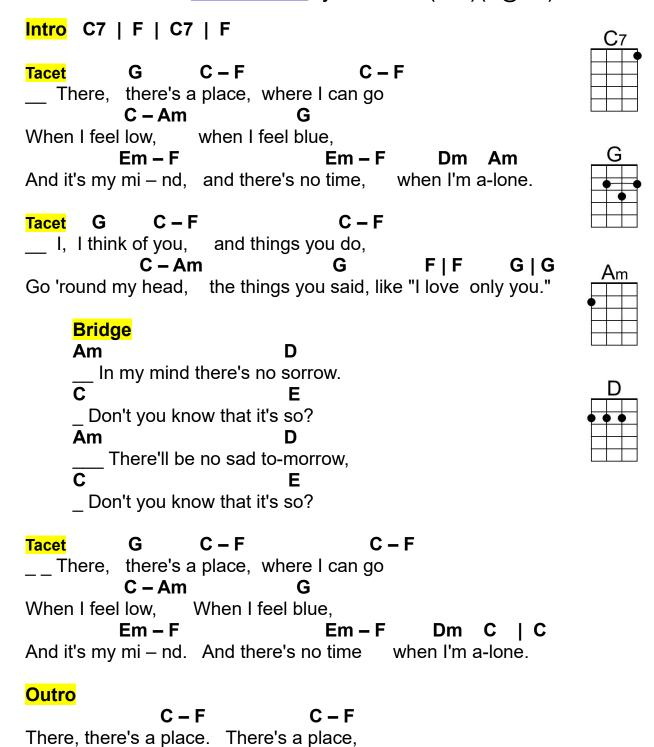
Em Bm



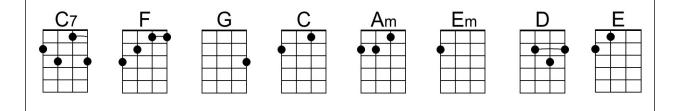


A	٨m	17)	D	7
			1 1	•		
			1			
			1			

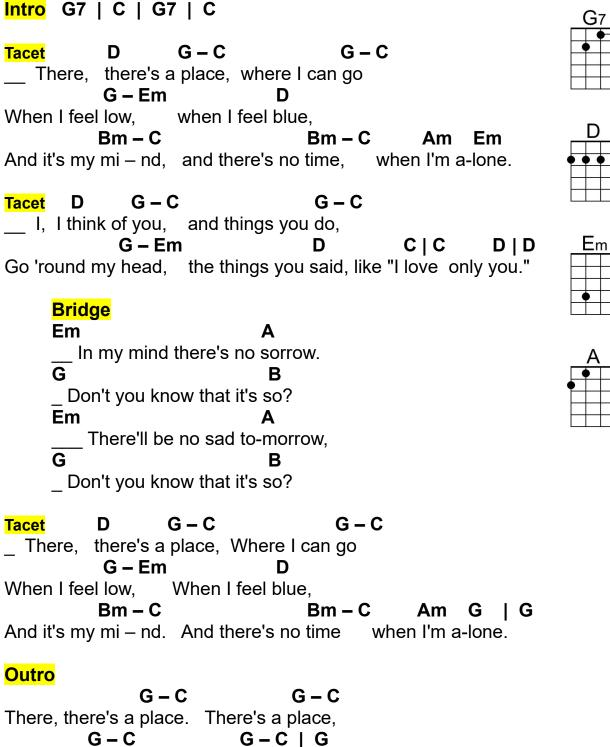
There's A Place (Lennon & McCartney, ca. 1958) (C) There's A Place by The Beatles (1963) (E @ 141)



C - F $C - F \mid C$ There's a place, There's a place.



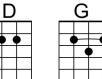
There's A Place (Lennon & McCartney, ca. 1958) (G) There's A Place by The Beatles (1963) (E @ 141)



Em

Bm

There's a place, There's a place.



	E	Зr	n
	(Ĭ
•			

A			В	
)	_			
				Þ

В

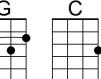
There's A Place (Lennon & McCartney, ca. 1958) (C) There's A Place by The Beatles (1963) (E @ 141)

Intro Em | F | Em | Am Tacet G C – F **C** – **F** There, there's a place, where I can go C – Am G When I feel low, when I feel blue, Em – F Em – F Dm Am And it's my mi – nd, and there's no time, when I'm a-lone. **C** – **F** Tacet G C - FI, I think of you, and things you do, C – Am FIF G|G G Am Go 'round my head, the things you said, like "I love only you." Bridge Am D In my mind there's no sorrow. Ε Don't you know that it's so? Am D There'll be no sad to-morrow, С Ε Don't you know that it's so? G C – F **C** – **F** Tacet _ There, there's a place, where I can go C – Am G When I feel low. When I feel blue. Em – F Em – F Dm C | C And it's my mi – nd. And there's no time when I'm a-lone. Outro C – F C - FThere, there's a place. There's a place. C – F $C - F \mid C$

Em

Am

There's a place, There's a place.

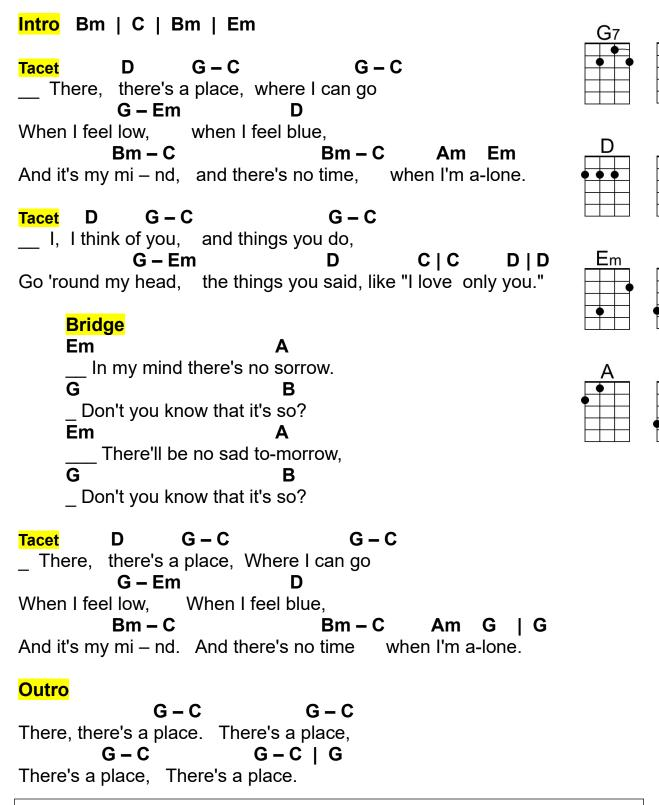


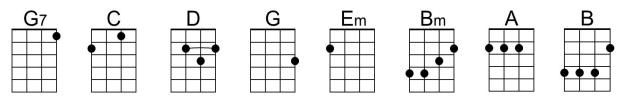


D	E
	$\bullet \bullet \bullet$

There's A Place (Lennon & McCartney, ca. 1958) (G) There's A Place by The Beatles (1963) (E @ 141)

Bm





This Boy (Ringo's Theme) (John Lennon & Paul McCartney) (C) This Boy by The Beatles (1963) (D)

The 1st form of the C listed is only played in the Introduction; thereafter, use the 2nd form.

Intro (three strums): C¹ Gsus4 C¹

| C² Am | Dm7 G7 | (<mark>2x</mark>)

CAm Dm7G7C - AmThat boy _____ took my love a-way.Dm7G7C - AmThough he'll regret it some-day,
Dm7C Am | Dm7 G |But this boy, wants you back a-gain.

Bridge

FEOh, and this boy would be happyAmC7Just to love you, but oh my-y-y-yFDThat boy won't be happyG'Til he's seen you cry-y-y.

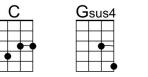
CAmDm7G7C - AmThis boy _____ wouldn't mind the pain,Dm7G7C - AmWould always feel the same,FG7C Am | Dm7 G7 |If this boy, gets you back a-gain.

 C
 - Am | Dm G | C
 - Am | Dm G |

 This boy.
 This boy.

 C
 - Am | F G | C

 This boy.



Dm7



4/4 – 110 BPM

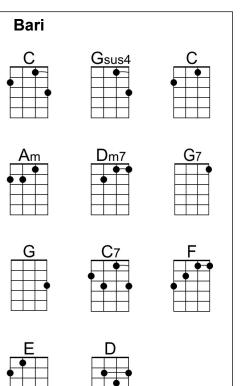












This Boy (Ringo's Theme) (John Lennon & Paul McCartney) (D) This Boy by The Beatles (1963) (D)

The 1st form of the D listed is only played in the Introduction; thereafter, use the 2nd form.

Intro (three strums): D¹ Asus4 D¹

| D² Bm | Em7 A7 | (2x)

Bm Em7 **A7** D - Bm D That boy _____ took my love a-way. Em7 **A7** D - Bm Though he'll regret it some-day, D Bm | Em7 A | Em7 Α But this boy, wants you back a-gain.

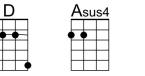
D - Bm D Bm Em7 A7 That boy isn't good for you. Em7 **A7** D - Bm Though he may want you, too, Em7 D | D7 Α This boy, wants you back a-gain.

Bridge

F# G Oh, and this boy would be happy **D7** Bm Just to love you, but oh my-y-y-y G That boy won't be happy Α 'Til he's seen you cry-y-y.

Bm Em7 A7 D - Bm D This boy wouldn't mind the pain, Em7 A7 D - Bm Would always feel the same, **A7** D Bm | Em7 A7 | G If this boy, gets you back a-gain.

- Bm | Em A | D - Bm | Em A | D This boy. This boy. - Bm | G A | D D This boy.



Em7

D7





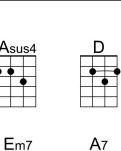














Bari

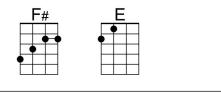












4/4 – 110 BPM

This Boy (Ringo's Theme) (John Lennon & Paul McCartney) (G) This Boy by The Beatles (1963) (D)

The 1st form of the G listed is only played in the Introduction; thereafter, use the 2nd form.

Intro (three strums): G¹ Dsus4 G¹

| G² Em | Am7 D7 | (<mark>2x</mark>)

GEm Am7D7G - EmThat boy _____ took my love a-way.Am7D7G - EmThough he'll regret it some-day,
Am7DG Em | Am7 D |But this boy, wants you back a-gain.

GEm Am7D7G - EmThat boy _____ isn't good for you.Am7D7G - EmThough he may want you, too,Am7DG | G7This boy, wants you back a-gain.

Bridge

CBOh, and this boy would be happyEmG7Just to love you, but oh my-y-y-yCAThat boy won't be happyD'Til he's seen you cry-y-y.

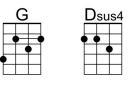
GEm Am7D7G - EmThis boy ____ wouldn't mind the pain,Am7D7G - EmWould always feel the same,CD7G Em | Am7If this boy, gets you back a-gain.

 G
 - Em | Am D | G
 - Em | Am D |

 This boy.
 This boy.

 G
 - Em | C D | G

 This boy.



Am7



4/4 – 110 BPM

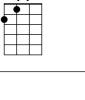














Bari





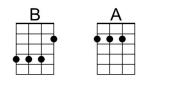












This page is intentionally blank



Ticket to Ride (John Lennon & Paul McCartney, 1965) (C)

<u>Ticket To Ride</u> by The Beatles (A)

4/4 Time – Tempo 125 bpm

Intro | C Csus4 | <mark>(4x)</mark>

CC - Csus4CI think I'm gonna be sad, I think it's to-day,
C7yeahC7Dm | GThe girl that's driving me mad is going away.

<mark>Chorus</mark>

AmFAmBbmaj7She's got a ticket to rideshe's got a ticket to ri-i-deAmGmC | CShe's got a ticket to ride,and she don't care.

CC - Csus4 | CShe says that living with me is bringing her down,yeahC7Dm | GBut she will never be free when I was a-round.Chorus

<mark>Bridge</mark> F

I don't know why she's riding so high

G She ought to <u>think</u> right, she ought to <u>do</u> right by <u>me</u> F

Be-fore she gets to saying good-bye

G | G

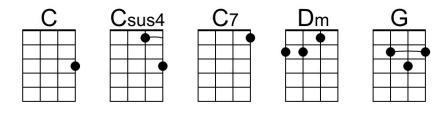
She ought to **think** right, she ought to **do** right by **me**

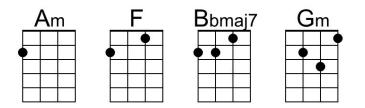
С

C - Csus4 C

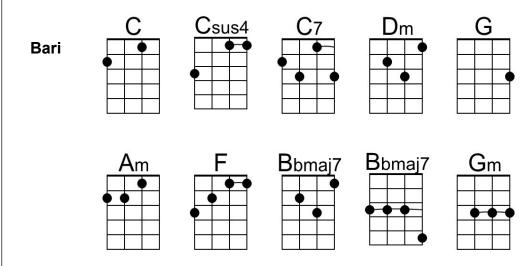
I think I'm gonna be sad, I think it's to-day, yeah **C7 Dm | G** The girl that's driving me mad is going a-way **Chorus**

The girl that's driving me mad is going a-way. Chorus





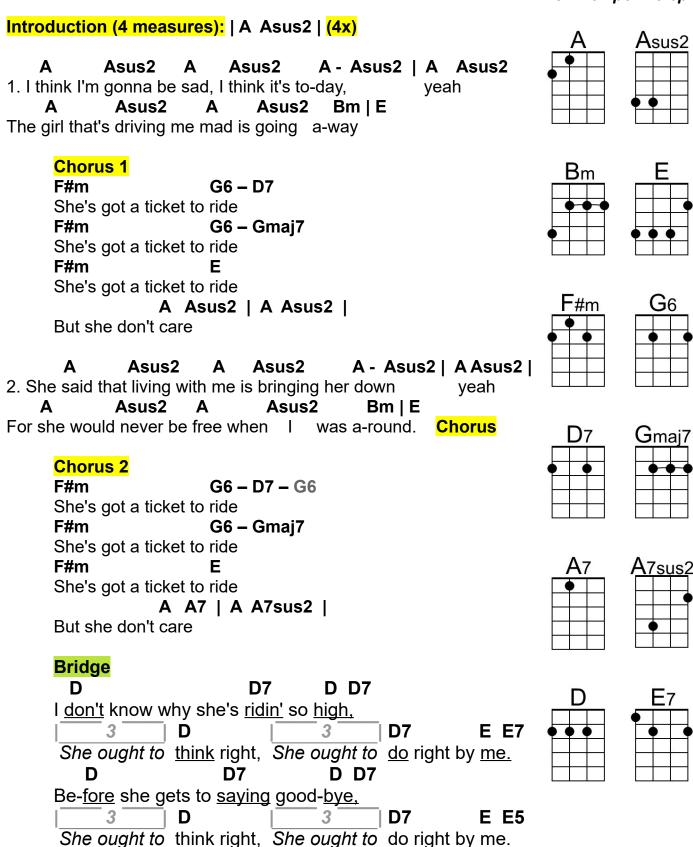
Bridge F I **don't** know why she's riding so **high** G She ought to **think** right, she ought to **do** right by **me** F Be-fore she gets to saying good-bye G | G She ought to **think** right, she ought to **do** right by **me** C - Csus4 | C С She says that living with me is bringing her down, yeah **C7** Dm | G But she will never be free when I was a-round. Chorus F Am Am Bbmaj7 She's got a ticket to ride she's got a ticket to ri-i-de Am Gm C | C She's got a ticket to ride, and she don't care Outro Csus4 Tacet С My baby don't care. Csus4 С Csus4 (3x) End on C С My baby don't care. C-Tuning Intro (2x) G-Tuning Intro (2x) | C G E C D G | C G E C D G | | C G E C D G | C G E C D G | E |---3-0----3-|---3-0----3-| A |-----|----| E |---3-0----3-|---3-0----3-| B |-1----1-3---|-1----1-3---| C |-0----0-2---|-0----0-2---| G |-----|----| G |-----|-----| D |-----|----| Csus4 G Jm



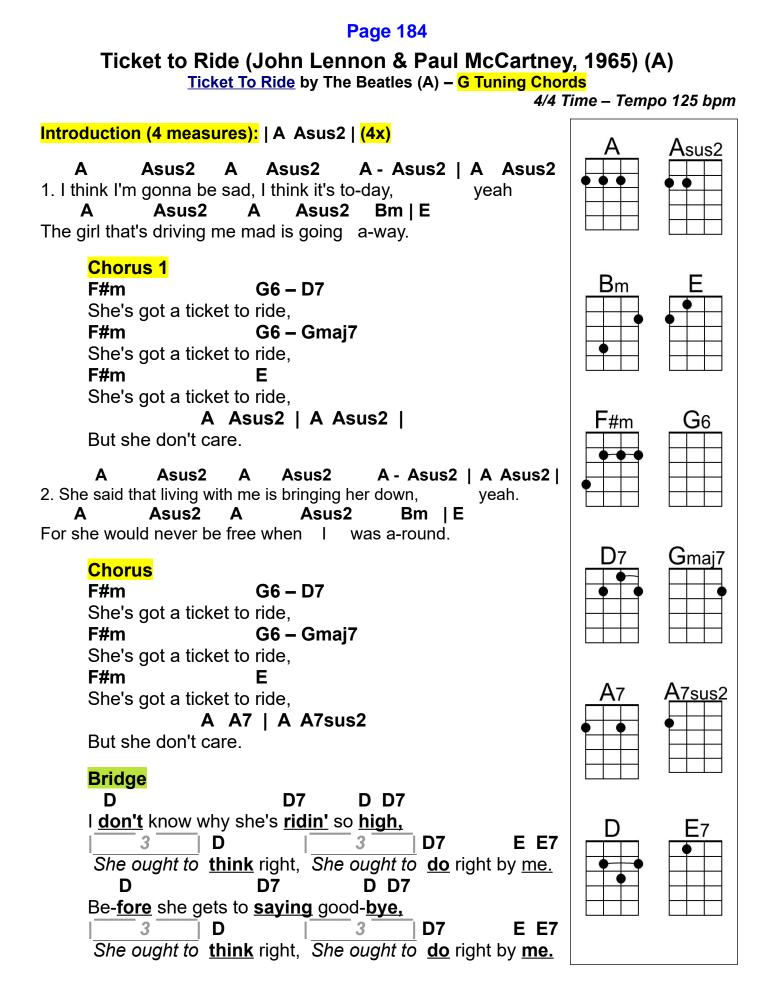
Ticket to Ride (John Lennon & Paul McCartney, 1965) (A)

Ticket To Ride by The Beatles (A) – C Tuning Chords

4/4 Time – Tempo 125 bpm



Asus2 A Asus2 A - Asus2 | A Asus2 Α 3. I think I'm gonna be sad, I think it's to-day, yeah Asus2 Α Α Asus2 Bm | E The girl that's driving me mad is going a-way Chorus 1 F#m G6 – D7 F#m **G6 – Gmaj7** She's got a ticket to ride. She's got a ticket to ride. F#m Ε She's got a ticket to ride A Asus2 | A Asus2 | But she don't care Bridge **D7 D D**7 D I don't know why she's ridin' so high, 3 D 3 **D7** E E7 She ought to think right, She ought to do right by me. D **D7 D D**7 Be-fore she gets to saying good-bye, 3 D 3 **D7** E E5 She ought to think right, She ought to do right by me. Asus2 Α Asus2 A - Asus2 | A Asus2 | Α 4. She said that living with me is bringing her down veah Α Asus2 Α Asus2 Bm | E For she would never be free when I was a-round. Chorus Chorus 2 F#m G6 – D7 – G6 F#m G6 – Gmaj7 She's got a ticket to ride. She's got a ticket to ride F#m A Asus2 E She's got a ticket to ride. But she don't care. Outro. NC A Asus2 A Asus2 A Asus2 My baby don't care. _ My baby don't care. Asus2 A Asus2 A Asus2 A Asus2 A Α _ My baby don't care. _ My baby don't care.



Ticket To Ride (A_G Tuning Chords) – Page 2

Asus2 A Asus2 A - Asus2 | A Asus2 Α 3. I think I'm gonna be sad, I think it's to-day, yeah Α Asus2 Asus2 Bm | E Α The girl that's driving me mad is going a-way, *yeah!* Chorus G6 – D7 F#m F#m **G6 – Gmaj7** She's got a ticket to ride, She's got a ticket to ride, F#m E She's got a ticket to ride, A Asus2 | A Asus2 But she don't care. **Bridge** D7 **D D**7 D I **don't** know why she's **ridin'** so **high**, 3 D7 3 E E7 She ought to think right, She ought to do right by me. D **D7** D D7 Be-fore she gets to saying good-bye, 3 3 D7 E E5 She ought to think right, She ought to do right by me. Asus2 A Asus2 A - Asus2 | A Asus2 Α 4. She said that living with me is bringing her down veah Bm | E | Α Asus2 Α Asus2 For she would never be free when I was a-round. Ah. **Chorus** G6 – D7 F#m F#m G6 – Gmaj7 She's got a ticket to ride. She's got a ticket to ride F#m Ε A Asus2 She's got a ticket to ride. But she don't care. Outro. NC A Asus2 A Asus2 A Asus2 My baby don't care. My baby don't care. Asus2 A Asus2 A Asus2 A Asus2 | A (Hold) Α My baby don't care. My baby don't care.

Ticket to Ride (John Lennon & Paul McCartney, 1965) (G)

<u>Ticket To Ride</u> by The Beatles (A)

4/4 Time – Tempo 125 bpm

<mark>Intro</mark> | G Gsus4 | <mark>(4x)</mark>

GG - Gsus4GI think I'm gonna be sad, I think it's to-day,yeahG7Am | DThe girl that's driving me mad is going away.Chorus

EmCEmFmaj7She's got a ticket to rideshe's got a ticket to ri-i-de.EmDmG | GShe's got a ticket to ride,and she don't care.

GG - Gsus4 | GShe says that living with me is bringing her down,yeahG7Am | DBut she will never be free when I was a-round.Chorus

Bridge C

I don't know why she's riding so high.

D

She ought to <u>think</u> right, she ought to <u>do</u> right by <u>me</u>

Be-<u>fore</u> she gets to saying good-<u>bye</u>

D|D

She ought to $\underline{\text{think}}$ right, she ought to $\underline{\text{do}}$ right by $\underline{\text{me}}$

G

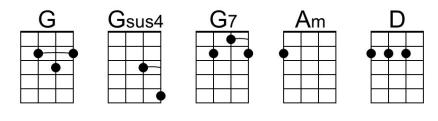
G - Gsus4 G

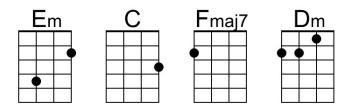
I think I'm gonna be sad, I think it's to-day,

G7

ay, yeah **Am | D**

The girl that's driving me mad is going a-way. Chorus





D

Bridge С

I don't know why she's riding so high.

She ought to think right, she ought to do right by me С

Be-fore she gets to saying good-bye

D|D She ought to think right, she ought to do right by me

G - Gsus4 | G G She says that living with me is bringing her down, yeah **G7** Am | D But she will never be free when I was a-round. Chorus

Chorus

Em	С	Em Fmaj7	
She's got a ticket to	ride	she's got a ticket to ri-i-de.	
	D		
Em	Dm	G G	

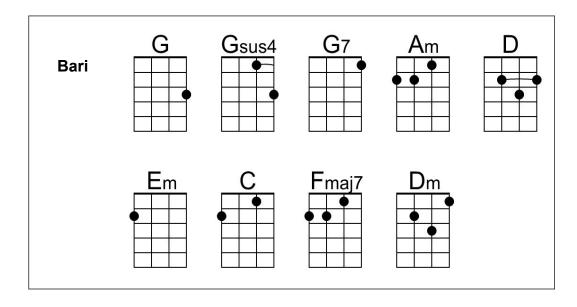
Outro

Gsus4 Tacet G

My baby don't care.

G Gsus4

G My baby don't care.



Gsus4 (3x) End on C

Till There Was You (Meredith Willson, 1950) (C) – GCEA From the 1957 Broadway musical & 1962 movie, "The Music Man" <u>Till There Was You</u> by The Beatles (1963) (F @ 122)

Intro C | Ebdim7 | Dm7 | G7

CGdim7DmDm7F- FmThere were bells on a hill,but I never heard them ringingCEbdim7Dm7G7CDm7G7No I never saw them at all,'til there was you.

CGdim7DmDm7F- FmThere were birds in the sky,
Cbut I never saw them winging
G7CDm7 | C7CEbdim7Dm7G7CDm7 | C7No I never saw them at all,
(til there was you.'til there was you.

Bridge


FFmCA7Then there was music and wonderful roses, they tell me,DmD7GGaugIn sweet fragrant meadows of dawn, . . . and dew.

CGdim7DmDm7F- FmThere was love all a-round,
Cbut I never heard it singing
G7CCEbdim7Dm7G7CNo I never heard it at all'til there was you.

Instrumental Verse. Repeat from Bridge.

<mark>Outro</mark>

G7 C Ab | C Cmaj7 ↓ 'Til there was you.



Till There Was You (Meredith Willson, 1950) (C) – DGBE From the 1957 Broadway musical & 1962 movie, "The Music Man" <u>Till There Was You</u> by The Beatles (1963) (F @ 122)

Intro C | Ebdim7 | Dm7 | G7

CGdim7DmDm7F- FmThere were bells on a hill,but I never heard them ringingCEbdim7Dm7G7CDm7G7No I never saw them at all,'til there was you.

CGdim7DmDm7F- FmThere were birds in the sky,
Cbut I never saw them winging
Cbut I never saw them winging
CDm7G7CDm7C7No I never saw them at all,
No I never saw them at all,'til there was you.'til there was you.'til there was you.

Bridge

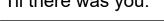
FFmCA7Then there was music and wonderful roses, they tell me,DmD7GGaugIn sweet fragrant meadows of dawn, . . . and dew.


CGdim7DmDm7F-FmThere was love all a-round,
Cbut I never heard it singing
G7C---<

Instrumental Verse. Repeat from Bridge.

<mark>Outro</mark>

G7 C Ab | C Cmaj7 ↓ 'Til there was you.





Till There Was You (Meredith Willson, 1950) (F) – GCEA From the 1957 Broadway musical & 1962 movie, "The Music Man" <u>Till There Was You</u> by The Beatles (1963) (F @ 122)

Intro F | Abdim7 | Gm7 | C7

FCdim7GmGm7Bb-BbmThere were bells on a hill,but I never heard them ringingFAbdim7Gm7C7FGm7C7No I neversawthem at all,'til there was you.

FCdim7GmGm7Bb-BbmThere were birds in the sky,
Fbut I never saw them wingingFAbdim7Gm7C7FGm7F7No I never saw them at all,'til there was you.

Bridge

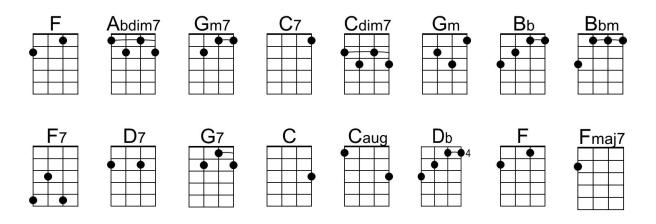
BbBbmFD7Then there was music and wonderful roses, they tell me,GmG7CCaugIn sweet fragrant meadows of dawn, . . . and dew.

FCdim7GmGm7Bb-BbmThere was love all a-round,
Fbut I never heard it singingFAbdim7Gm7C7FNo I never heard it at all'til there was you.

Instrumental Verse. Repeat from Bridge.

<mark>Outro</mark>

C7 F Db | **F Fmaj7** ↓ 'Til there was you.



Till There Was You (Meredith Willson, 1950) (F) – DGBE From the 1957 Broadway musical & 1962 movie, "The Music Man" <u>Till There Was You</u> by The Beatles (1963) (F @ 122)

Intro F | Abdim7 | Gm7 | C7

FCdim7GmGm7Bb-BbmThere were bells on a hill,but I never heard them ringingFAbdim7Gm7C7FGm7C7No I neversawthem at all,'til there was you.

FCdim7GmGm7Bb-BbmThere were birds in the sky,
Fbut I never saw them winging
C7but I never saw them winging
FFGm7FFNo I never
No I never saw
them at all,'til there was you.'til there was you.'til there was you.

Bridge

BbBbmFD7Then there was music and wonderful roses, they tell me,GmG7CCaugIn sweet fragrant meadows of dawn, . . . and dew.

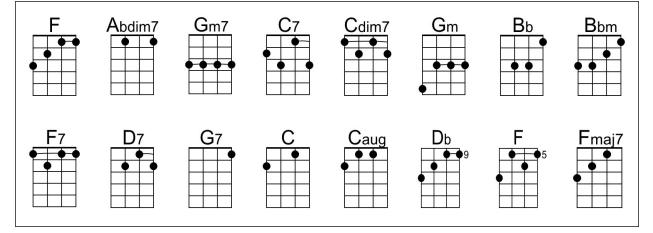
FCdim7GmGm7Bb-BbmThere was love all a-round,
Fbut I never heard it singingFAbdim7Gm7C7FNo I never heard it at all'til there was you.

Instrumental Verse. Repeat from Bridge.

<mark>Outro</mark>

C7 F Db | F Fmaj7 ↓

'Til there was you.



Till There Was You (Meredith Willson, 1950) (G) – GCEA From the 1957 Broadway musical & 1962 movie, "The Music Man" <u>Till There Was You</u> by The Beatles (F @ 122)

Intro G | Bbdim7 | Am7 | D7

GDdim7AmAm7C- CmThere were bells on a hill,but I never heard them ringingGBbdim7Am7D7GAm7 | D7No I never saw them at all,'til there was you.

GDdim7Am Am7C- CmThere were birds in the sky,but I never saw them wingingGBbdim7Am7D7GAm7 | G7No I never saw them at all,'til there was you.

Bridge

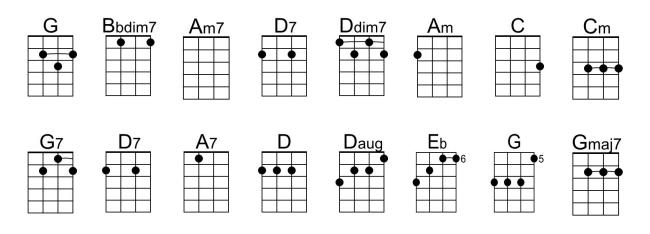
CCmGE7Then there was music and wonderful roses, they tell me,AmA7DDaugIn sweet fragrant meadows of dawn, . . . and dew.

GDdim7AmAm7C-CmThere was love all a-round,
Gbut I never heard it singingGBbdim7Am7D7GNo I never heard it at all'til there was you.

Instrumental Verse. Repeat from Bridge.

<mark>Outro</mark>

D7 G Eb | **G Gmaj7** ↓ 'Til there was you.



Till There Was You (Meredith Willson, 1950) (G) – DGBE From the 1957 Broadway musical & 1962 movie, "The Music Man" <u>Till There Was You</u> by The Beatles (F @ 122)

Intro G | Bbdim7 | Am7 | D7

GDdim7AmAm7C- CmThere were bells on a hill,but I never heard them ringingGBbdim7Am7D7GAm7D7No I never saw them at all,'til there was you.

GDdim7Am Am7C- CmThere were birds in the sky,but I never saw them wingingGBbdim7Am7D7GAm7 | G7No I never saw them at all,'til there was you.

Bridge

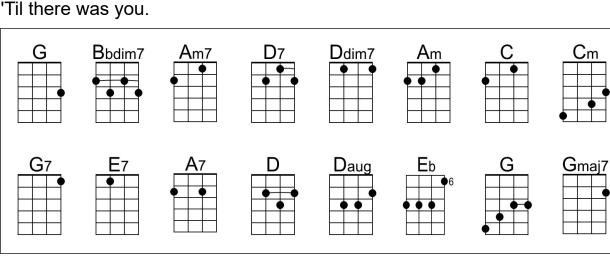
CCmGE7Then there was music and wonderful roses, they tell me,AmA7DDaugIn sweet fragrant meadows of dawn, . . . and dew.

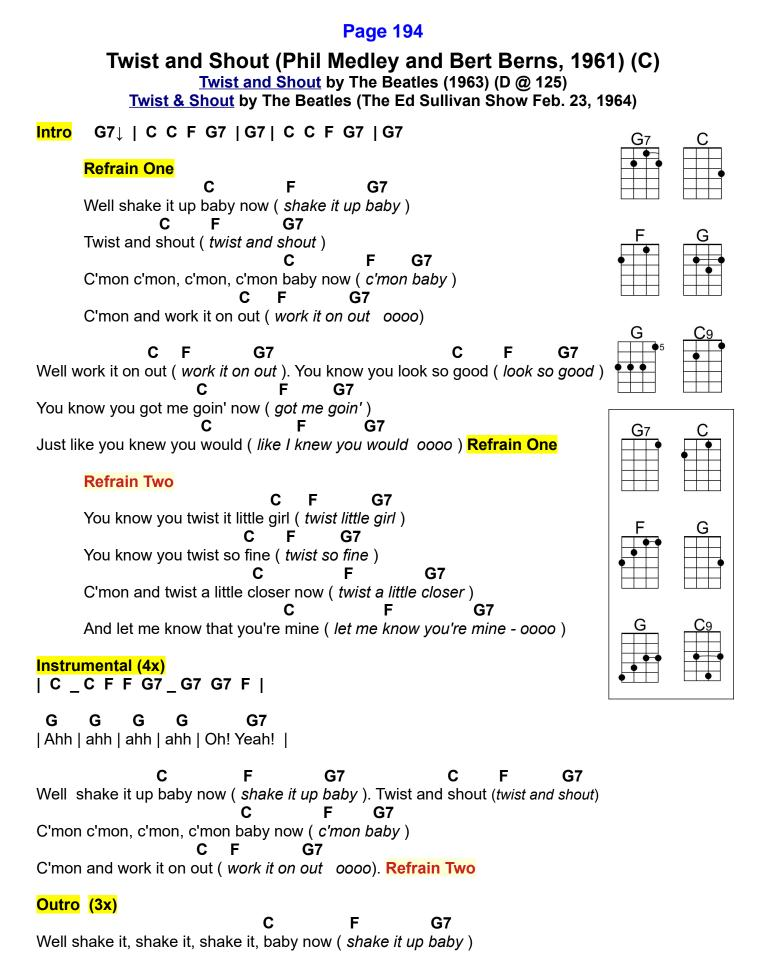
GDdim7AmAm7C-CmThere was love all a-round,
Gbut I never heard it singingGBbdim7Am7D7GNo I never heard it at all'til there was you.

Instrumental Verse. Repeat from Bridge.

<mark>Outro</mark>

D7 G Eb | G Gmaj7 ↓





G G G G $7\downarrow$ **G G# A A# B C - C9** Ahh ahh ahh | ahh $\downarrow \downarrow \downarrow \downarrow \downarrow \downarrow \downarrow \downarrow$ (Hold)

Twist and Shout (Phil Medley and Bert Berns, 1961) (D) <u>Twist and Shout</u> by The Beatles (1963) (D @ 125) Twist & Shout by The Beatles (The Ed Sullivan Show Feb. 23, 1964)

Page 195

Intro A7↓ | D D G A7 | A7 | D D G A7 | A7

DGA7Well shake it up baby now (shake it up baby)DGA7Twist and shout (twist and shout)DGA7C'mon c'mon, c'mon, c'mon baby now (c'mon baby)DGA7C'mon and work it on out (work it on out oooo)

DGA7DGA7Well work it on out (work it on out). You know you look so good (look so good)DGA7You know you got me goin' now (got me goin')

Just like you knew you would (*like I knew you would oooo*) Refrain One

Refrain Two

DGA7You know you twist it little girl (twist little girl)
DDA7You know you twist so fine (twist so fine)
DGA7You know you twist a little closer now (twist a little closer)
DGA7C'mon and twist a little closer now (twist a little closer)
DGA7And let me know that you're mine (let me know you're mine - oooo)A7

Instrumental (4x)

| D _ D G G A7 _ A7 A7 G |

A A A A A7 Ahh | ahh | ahh | Oh! Yeah! |

DGA7DGA7Well shake it up baby now (shake it up baby). Twist and shout (twist and shout)DGA7C'mon c'mon, c'mon, c'mon baby now (c'mon baby)DGA7C'mon and work it on out (work it on out oooo). Refrain Two

Outro (3x)

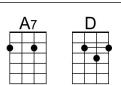
DGA7Well shake it, shake it, shake it, baby now (shake it up baby)

A A A A7 \downarrow A Bb B C C# D – D9 Ahh ahh ahh | ahh \downarrow \downarrow \downarrow \downarrow \downarrow \downarrow | $\downarrow\downarrow\downarrow\downarrow$ (Hold)

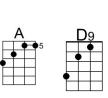
D

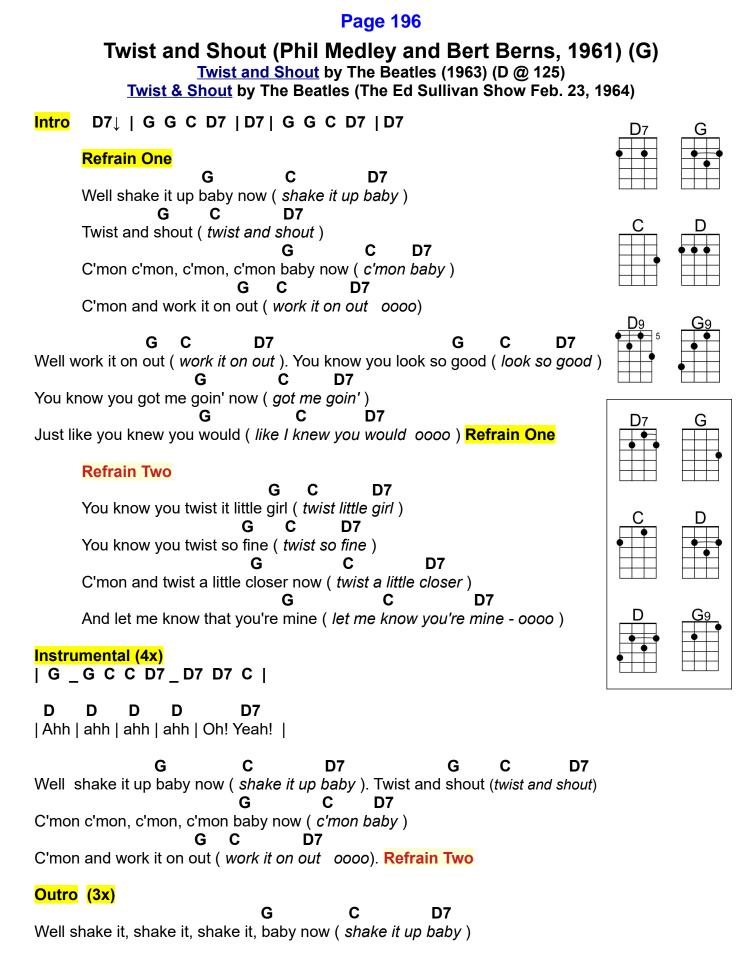








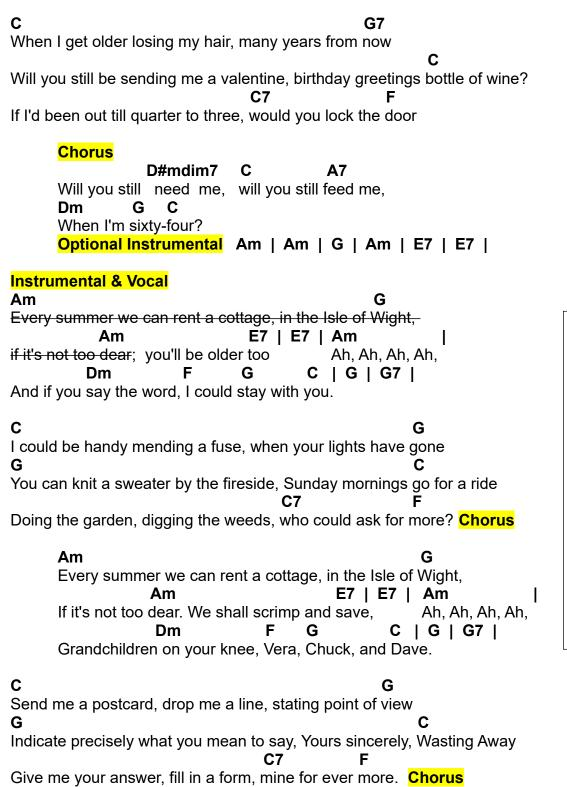





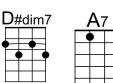
D D D D7 \downarrow **D D# E F F# G** - **G9** Ahh ahh ahh | ahh $\downarrow \downarrow \downarrow \downarrow \downarrow \downarrow \downarrow | \downarrow \downarrow \downarrow$ (Hold)

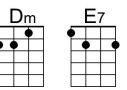
When I'm Sixty Four (Lennon & McCartney) (C) When I'm Sixty Four by The Beatles (1967) (Db)

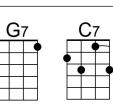
Intro C | C | F F G C | C↓ C↓

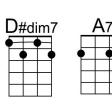


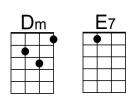






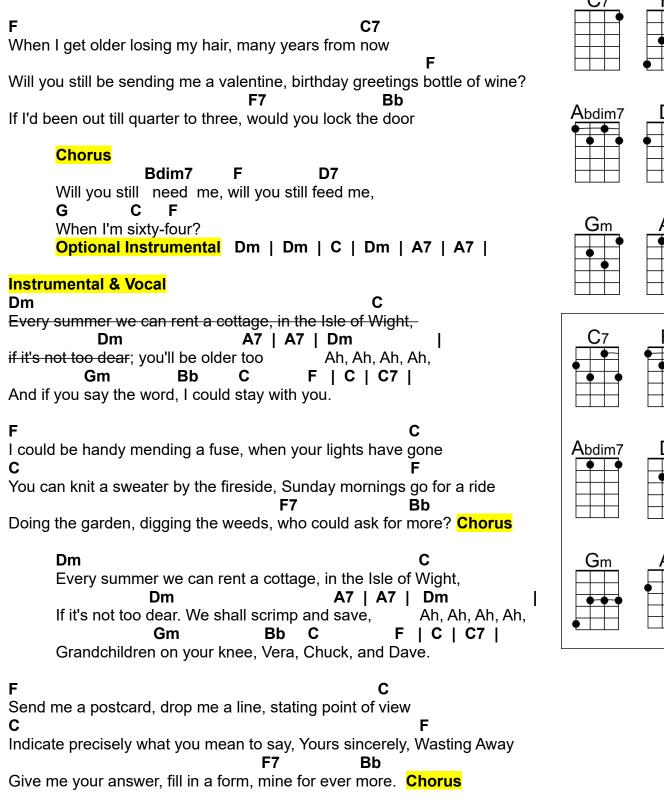






When I'm Sixty Four (Lennon & McCartney) (F) When I'm Sixty Four by The Beatles (1967) (Db)

<mark>Intro</mark> F | F | Bb Bb C F | F↓ F↓



When I'm Sixty Four (Lennon & McCartney) (G)

When I'm Sixty Four by The Beatles (1967) (Db)

D7

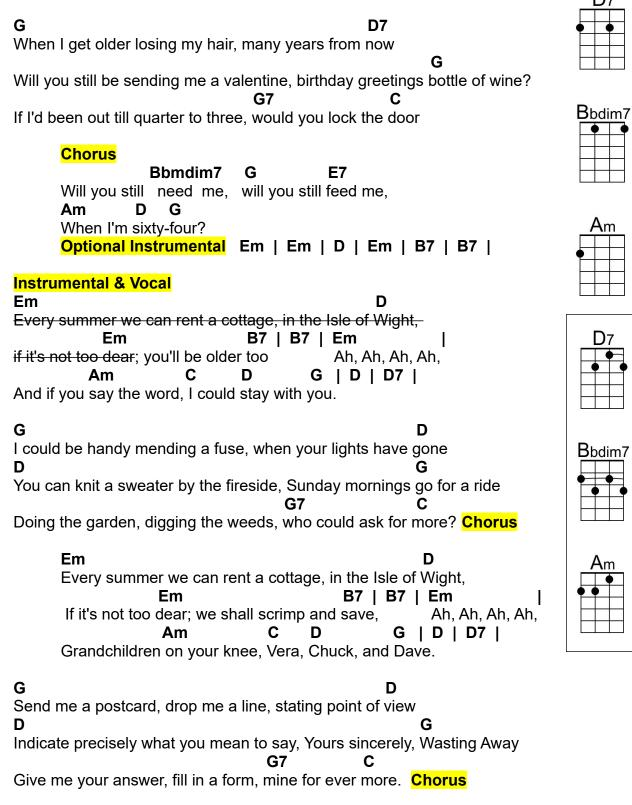
Am

D7

Am

B7

<mark>Intro</mark> G | G | C C D G | G ↓ G ↓



While My Guitar Gently Weeps (George Harrison, 1968) While My Guitar Gently Weeps by The Beatles – Key of Am – GCEA

Am C6 Am6 Fmaj7 I look at you all see the love there that's sleeping Am G D - E7 While my gui-tar gently weeps C6 Am6 Fmaj7 Am I look at the floor and I see it needs sweeping Am G С - E7 Still my gui-tar gently weeps

Am6 Am C6 Fmaj7 I look at the world and I notice it's turning G - E7 Am D While my gui-tar gently weeps Am C6 Am6 Fmaj7 With every mis-take we must surely be learning Am G C - E7 Still my gui-tar gently weeps

 A
 C#m7
 F#m
 C#m

 I don't know how
 _____you were di-verted.

 Bm
 E

 _____You were perverted too

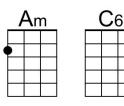
 A
 Amaj7

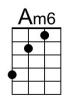
 I don't know how
 _____you were in-verted.

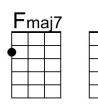
 Bm
 E

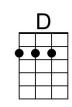
 _____No one alerted you.

AmC6Am6Fmaj7I look at you all, see the love there that's sleepingAmGD- E7____ While my gui-tar gently weepsAmC6| Am6 | Fmaj7 |I look at you all...AmG7C- F6 C___ Still my gui-tar gently weeps.







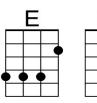


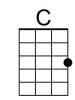
	E	7	
			(
5			

	С	#r	n7
1			Ē
1			

F	#	m	(
			•

	Bm			
		Γ		
2				





F6

While My Guitar Gently Weeps (George Harrison, 1968) While My Guitar Gently Weeps by The Beatles – Key of Am – DGBE

Fmai7 Am **C6** Am6 I look at you all see the love there that's sleeping Am G D - E7 While my gui-tar gently weeps C6 Am6 Fmaj7 Am I look at the floor and I see it needs sweeping Am G С - E7 Still my gui-tar gently weeps

C6 Am6 Fmaj7 Am I look at the world and I notice it's turning G Am D - E7 While my gui-tar gently weeps Am6 Am C6 Fmai7 With every mis-take we must surely be learning Am G С - E7 __ Still my gui-tar gently weeps

 A
 C#m7
 F#m
 C#m

 _ I don't know how
 _____ you were di-verted.

 Bm
 E

 _____ You were perverted too

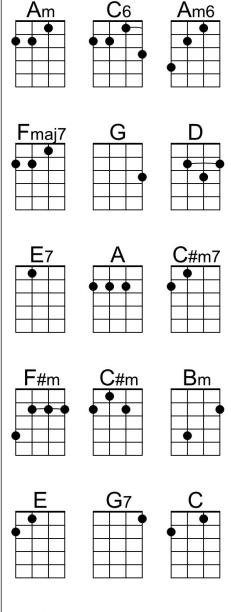
 A
 Amaj7
 F#m
 C#m

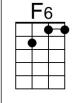
 I don't know how
 _____ you were in-verted.

 Bm
 E

___ No one alerted you.

C6 Am6 Fmai7 Am I look at you all, see the love there that's sleeping Am G - E7 D While my gui-tar gently weeps C6 | Am6 | Fmaj7 | Am I look at you all... - F6 C С Am **G7** Still my gui-tar gently weeps.





While My Guitar Gently Weeps (George Harrison, 1968) While My Guitar Gently Weeps by The Beatles – Key of Dm – GCEA

DmF6Dm6Bbmaj7I look at you all see the love there that's sleepingDmCG- A7__While my gui-tar gently weepsDmF6Dm6Bbmaj7I look at the floor and I see it needs sweepingDmCF- A7__Still my gui-tar gently weeps

 D
 F#m7
 Bm
 F#m

 I don't know why
 ______ nobody told you,

 Em
 A

 ______ how to un-fold your love.

 D
 F#m7
 Bm
 F#m
 D

 ______ I don't know how
 _______ someone con-trolled you,

 Em
 A

___ They bought and sold you

Dm6 Bbmaj7 **F6** Dm I look at the world and I notice it's turning Dm C G - A7 While my gui-tar gently weeps Dm F6 Dm6 Bbmaj7 With every mis-take we must surely be learning Dm C F - A7 Still my gui-tar gently weeps

 D
 F#m7 Bm
 F#m

 I don't know how
 _____you were di-verted.

 Em
 A

 _____You were perverted too

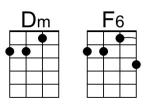
 D
 Dmaj7 Bm
 F#m

 I don't know how
 _____you were in-verted.

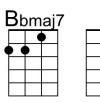
 Em
 A

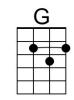
 _____No one alerted you.

DmF6Dm6Bbmaj7I look at you all, see the love there that's sleepingDmCG- A7_____ While my gui-tar gently weepsDmF6| Dm6 | Bbmaj7 |I look at you all...DmC7F- Bb6 F_____ Still my gui-tar gently weeps.

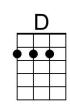




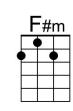




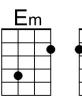
А	7	
۲		



#n	n7	
	#n	#m7



Bm





Bb6

While My Guitar Gently Weeps (George Harrison, 1968) While My Guitar Gently Weeps by The Beatles – Key of Dm – DGBE

F6 Dm6 Bbmai7 Dm I look at you all see the love there that's sleeping G С - A7 Dm While my gui-tar gently weeps F6 Dm6 Bbmaj7 Dm I look at the floor and I see it needs sweeping Dm C F - A7 Still my gui-tar gently weeps

 D
 F#m7
 Bm
 F#m

 I don't know why
 _______ nobody told you,

 Em
 A

 ______ how to un-fold your love.

 D
 F#m7
 Bm
 F#m
 D

 ______ I don't know how
 _______ someone con-trolled you,

 Em
 A

___ They bought and sold you

Dm6 Bbmaj7 **F6** Dm I look at the world and I notice it's turning С Dm G - A7 While my gui-tar gently weeps F6 Dm6 Dm Bbmai7 With every mis-take we must surely be learning Dm F С - A7 Still my gui-tar gently weeps

 D
 F#m7 Bm
 F#m

 I don't know how
 _____you were di-verted.

 Em
 A

 ____You were perverted too

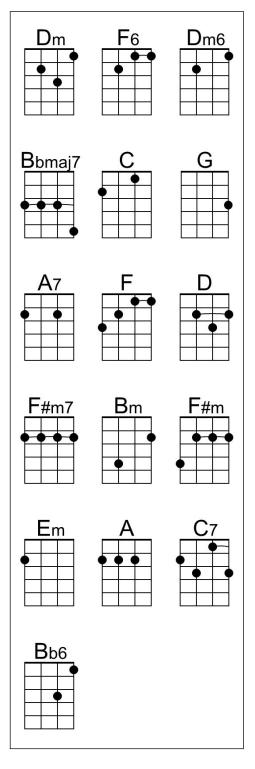
 D
 Dmaj7 Bm
 F#m

 I don't know how
 ____you were in-verted.

 Em
 A

 ____No one alerted you.

F6 Dm6 Bbmai7 Dm I look at you all, see the love there that's sleeping Dm C G - A7 While my gui-tar gently weeps Dm F6 | Dm6 | Bbmaj7 | I look at you all... - Bb6 F F Dm **C7** Still my gui-tar gently weeps.



Page 204 With A Little Help from My Friends (Lennon & McCartney, 1967) (C) With A Little Help from My Friends by The Beatles (E) Strum Pattern: $\downarrow \downarrow \uparrow \downarrow \downarrow \uparrow \downarrow 4/4$ Time - 112 BPM Ab Bb С Bil-----Shears! С G Dm G What would you think if I sang out of tune? Would you stand up and walk out on me? Dm С G Lend me your ears and I'll sing you a song, and I'll try not to sing out of key. Oh, Chorus 1 Bb F С Bb F С I get by with a little help from my friends, Mm, I get high with a little help from my friends, F Bb С Mm, Going to try with a little help from my friends. С G Dm G What do I do when my love is away? (Does it worry you to be a-lone?) Dm G С How do I feel by the end of the day? (Are you sad because you're on your own?). No, Chorus 2 F F Bb С Bb С I get by with a little help from my friends, mm, I get high with a little help from my friends, F Bb Oh, going to try with a little help from my friends. Bridge Bb Am С F D (Do you need any-body?) I just need some-body to love. Am D С Bb F (Could it be any-body?) Oh, I want some-body to love. С G Dm (Would you be-lieve in a love at first sight?) Yes I'm certain that it happens all the time. Dm (What do you see when you turn out the light?) I can't tell you, but I know it's mine. Oh, Repeat Chorus 2 & Bridge Outro F Bb F Bb С I get by with a little help from my friends, mm, I get high with a little help from my friends, Bb F С Oh, going to try with a little help from my friends. Ab | Bb | C Bb Yes, I get by with a little help from my friends, with a little help from my frie-----nds.

With A Little Help from My Friends (Lennon & McCartney, 1967) (E) With A Little Help from My Friends by The Beatles (E)

Strum Pattern: $\downarrow \downarrow \uparrow \downarrow \downarrow \uparrow \downarrow 4/4$ Time - 112 BPM

С D Ε IEI

Bil-----Shears!

Ε В F#m R F What would you think if I sang out of tune? Would you stand up and walk out on me? F#m Ε В Lend me your ears and I'll sing you a song, and I'll try not to sing out of key. Oh,

Chorus 1

D Α Ε D Α Ε I get by with a little help from my friends, Mm, I get high with a little help from my friends, Ε D Α Mm, Going to try with a little help from my friends.

Ε F#m В Ε В What do I do when my love is away? (Does it worry you to be a-lone?) F#m Ε How do I feel by the end of the day? (Are you sad because you're on your own?). No,

Chorus 2

D Α Ε D Ε I get by with a little help from my friends, mm, I get high with a little help from my friends, D Α Oh, going to try with a little help from my friends.

Bridge

C#m F# Ε D Α (Do you need any-body?) I just need some-body to love. C#m F# Ε D (Could it be any-body?) Oh, I want some-body to love.

Ε В F#m Ε (Would you be-lieve in a love at first sight?) Yes I'm certain that it happens all the time. F#m (What do you see when you turn out the light?) I can't tell you, but I know it's mine. Oh, Repeat Chorus 2 & Bridge Outro

D Α Ε D Α Ε I get by with a little help from my friends, mm, I get high with a little help from my friends, Α Ε Oh, going to try with a little help from my friends. CIDIE Yes, I get by with a little help from my friends, with a little help from my frie-----nds.

With A Little Help from My Friends (Lennon & McCartney, 1967) (F)

With A Little Help from My Friends by The Beatles (E)

Strum Pattern: $\downarrow \downarrow \uparrow \downarrow \downarrow \uparrow \downarrow 4/4$ Time - 112 BPM

Db | Eb | F | F | Bil------ly-----Shears!

FCGmCFWhat would you think if I sang out of tune? Would you stand up and walk out on me?FCGmCFLend me your ears and I'll sing you a song, and I'll try not to sing out of key. Oh,

Chorus 1

EbBbFEbBbFI get by with a little help from my friends, Mm, I get high with a little help from my friends,EbBbF| C | C |Mm, Going to try with a little help from my friends.

FCGmCFWhat do I do when my love is away? (Does it worry you to be a-lone?)FCGmCFHow do I feel by the end of the day? (Are you sad because you're on your own?). No,

Chorus 2

EbBbFEbBbFI get by with a little help from my friends, mm, I get high with a little help from my friends,
EbBbFOh, going to try with a little help from my friends.

Bridge

DmGFEbBb(Do you need any-body?) I just need some-body to love.DmGFEbBb(Could it be any-body?) Oh, I want some-body to love.

FCGmCF(Would you be-lieve in a love at first sight?) Yes I'm certain that it happens all the time.FCGmCF(What do you see when you turn out the light?) I can't tell you, but I know it's mine. Oh,Repeat Chorus 2 & Bridge

<mark>Outro</mark>

EbBbFEbBbFI get by with a little help from my friends, mm, I get high with a little help from my friends,
EbBbFOh, going to try with a little help from my friends.
EbBbFDbBbFYes, I get by with a little help from my friends, with a little help from my friends, with a little help from my friends.

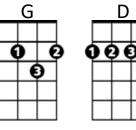
Page 207 With A Little Help from My Friends (Lennon & McCartney, 1967) (G) With A Little Help from My Friends by The Beatles (E) Strum Pattern: $\downarrow \downarrow \uparrow \downarrow \downarrow \uparrow \downarrow 4/4$ Time - 112 BPM Eb | F | G Bil-----Shears! G D Am G What would you think if I sang out of tune? Would you stand up and walk out on me? Am G Lend me your ears and I'll sing you a song, and I'll try not to sing out of key. Oh, Chorus 1 F С G С G I get by with a little help from my friends, Mm, I get high with a little help from my friends, С G Mm, Going to try with a little help from my friends. G Am G D What do I do when my love is away? (Does it worry you to be a-lone?) Am G How do I feel by the end of the day? (Are you sad because you're on your own?). No, Chorus 2 F С G F G I get by with a little help from my friends, mm, I get high with a little help from my friends, С Oh, going to try with a little help from my friends. Bridge С Em F Α G (Do you need any-body?) I just need some-body to love. Em Α G F С (Could it be any-body?) Oh, I want some-body to love. G D Am (Would you be-lieve in a love at first sight?) Yes I'm certain that it happens all the time. Am (What do you see when you turn out the light?) I can't tell you, but I know it's mine. Oh, Repeat Chorus 2 & Bridge Outro

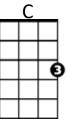
FCGFCGI get by with a little help from my friends, mm, I get high with a little help from my friends,
FCGOh, going to try with a little help from my friends.
FCEb | F | GYes, I get by with a little help from my friends, with a little help from my friends, with a little help from my friends.

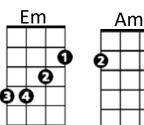
Page 208 YELLOW SUBMARINE – THE BEATLES Key G

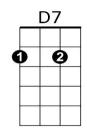
G D C G

In the town where I was born. Em Am С D Lived a man who sailed to sea, G D С G And he told us of his life, Em Am С D In the land of sub-marines. G D С G So we sailed on to the sun, Em Am С D Till we found a sea of green, G D С G And we lived beneath the waves, Em Am C D In our yellow sub marine.









CHORUS:

GD7We all live in a yellow submarine,D7GYellow submarine, yellow submarine.GD7We all live in a yellow submarine,D7GYellow submarine, yellow submarine.

G D C G

And our friends are all aboard **Em Am C D** Many more of them live next door **G D C G** And the band begins to play... **Em Am C D** In our Yellow Submarine

(CHORUS)

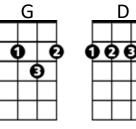
G D С G As we live a life of ease (life of ease) Em С Am D Every one of us (Every one of us) has all we need (has all we need) G D С G Sky of blue (Sky of blue) and sea of green (sea of green) Em Am С In our yellow (in our yellow) submarine (ah ha ha aha)

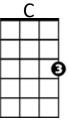
CHORUS X2

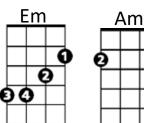
Page 209 YELLOW SUBMARINE – THE BEATLES Key C

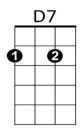
C G F C

In the town where I was born. Am Dm F G Lived a man who sailed to sea, С G F С And he told us of his life, Am Dm F G In the land of submarines. С G F С So we sailed on to the sun, Am Dm F G Till we found a sea of green, С G F С And we lived beneath the waves, Am Dm F G In our yellow submarine.









CHORUS:

CG7We all live in a yellow submarine,G7CYellow submarine, yellow submarine.CG7We all live in a yellow submarine,G7CYellow submarine, yellow submarine.

C G F C

And our friends are all aboard Am Dm F G Many more of them live next door C G F C And the band begins to play... Am Dm F G In our Yellow Submarine

(CHORUS)

С G F С As we live a life of ease (life of ease) F Am Dm G Every one of us (Every one of us) has all we need (has all we need) С G F С Sky of blue (Sky of blue) and sea of green (sea of green) Am Dm F In our yellow (in our yellow) sub-marine (ah ha ha ha aha)

CHORUS X2

Yer Blues (John Lennon & Paul McCartney, 1968) (A) Yer Blues by The Beatles from *The Beatles* (1968) (E @ 152)

A7 | A7 | A7 | | A7 | A7 | Yes I'm lonely, wanna die. D7 | D7 | D7 | A7 | A7 | A7 | Yes I'm lonely, wanna die. Chorus E D C#m Cm-Fm | С If I ain't dead already, ooh, A7 | D7 | A7 | E7 Girl you know the reason why A7 | A7 | A7 | | A7 | A7 | In the morning, wanna die, **D7** | D7 | D7 | A7 | A7 | A7 | In the evening, wanna die Chorus Α **E7** Α **E7** My mother was of the sky, ___ my father was of the earth ___ A7 Α But I am of the universe, and you know what it's worth D7 | D7 | D7 | A7 | A7 | A7 | I'm lonely, wanna die. Chorus Α E7 Α **E7** The eagle picks my eye, ___ the worm he licks my bone ___ Α A7 I feel so suicidal, just like Dylan's Mr. Jones D7 | D7 | D7 | A7 | A7 | A7 | Lonely wanna die. Chorus E7 Α E7 A The black cloud crossed my mind, Blue mist round my soul Α A7 I feel so suicidal, even hate my rock and roll, | D7 A7 | A7 D7 Wanna die. Yeah, wanna die. **Chorus Optional Instrumental Verses** (2x)

Optional Instrumental Chorus

³/₄ Time

Yer Blues (John Lennon & Paul McCartney, 1968) (E) Yer Blues by The Beatles from *The Beatles* (1968) (E @ 152)

³/₄ Time

E7 | E7 | E7 | | E7 | E7 | Yes I'm lonely, wanna die. A7 | A7 | A7 | E7 | E7 | E7 | Yes I'm lonely, wanna die. Chorus B A G#m Gm-Fm | G If I ain't dead already, ooh, E7 | A7 | E7 | B7 Girl you know the reason why E7 | E7 | E7 | | E7 | E7 | In the morning, wanna die, A7 | A7 | A7 | E7 | E7 | E7 | In the evening, wanna die Chorus E **B7** Ε **B7** My mother was of the sky, ___ my father was of the earth ___ Ε E7 But I am of the universe, and you know what it's worth A7 | A7 | A7 | E7 | E7 | E7 | I'm lonely, wanna die. Chorus Ε **B7** Ε **B7** The eagle picks my eye, ___ the worm he licks my bone ___ E E7 I feel so suicidal, just like Dylan's Mr. Jones E7 | E7 | E7 | A7 | A7 | A7 | Lonely Chorus wanna die. Ε **B7** Ε **B7** The black cloud crossed my mind, Blue mist round my soul Ε **E7** I feel so suicidal, even hate my rock and roll, A7 | A7 E7 | E7 Wanna die. Yeah, wanna die. **Chorus Optional Instrumental Verses** (2x)

Optional Instrumental Chorus

You Can't Do That (Lennon & McCartney, 1964) (C) You Can't Do That by The Beatles (1964) (G @ 129)

Intro (4 Measures) C

C I got something to say that might cause you pain, If I catch you talking to that boy again. I'm gonna F7 C | C Let you down, and leave you flat, G9 F7 C | C Because I told you before, oh you can't do that.

С

Because I told you before, oh you can't do that.

Bridge

E7AmDmEmCEverybody's gre-e-en -'Cause I'm the one who won your love,E7AmDmBut if they'd se-e--en -You talking that way,EmGThey'd laugh in my face

С

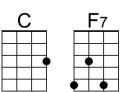
So please listen to me if you wanna stay mine, I can't help my feelings I go outta my mind. I'm gonna F7 C | C Let you down, (*let you down*) and leave you flat, (gonna let you down and leave you flat) G9 F7 C Because I told you before, oh you can't do that.


Repeat from Verse 2 (only) as an instrumental with "You can't do that" in 2nd half of each line.

<mark>Outro</mark>

C | C


Optional Outro C ↓ C ↓↑ Cmaj7 ↓ C ↓ | C ↓ C7 ↓ Cmaj7 ↓ C ↓ (Ritard.) (Hold)





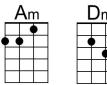
n	n	[Dr	n
		•		
Ĩ				
ľ				

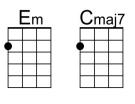
m	С	ma	aj7











You Can't Do That (Lennon & McCartney, 1964) (G) You Can't Do That by The Beatles (1964) (G @ 129)

Intro (4 Measures) G

G I got something to say that might cause you pain, If I catch you talking to that boy again. I'm gonna **C7** Let you down, and leave you flat. D9 **C7** G | G Because I told you before, oh you can't do that.

G

Well it's the second time I caught you talking to him, Do I have to tell you one more time I think it's a sin? I think I'll **C7** G Let you down, (*let you down*) and leave you flat (gonna let you down and leave you flat) D9 **C7** G | G

Because I told you before, oh you can't do that.

Bridge

B7 G Em Am Bm Everybody's gre-e-en - 'Cause I'm the one who won your love, **B7** Em Am But if they'd se-ee-en - You talking that way, Bm D They'd laugh in my face.

G

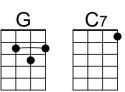
So please listen to me if you wanna stay mine, I can't help my feelings I go outta my mind. I'm gonna **C7** Let you down, (*let you down*) and leave you flat (gonna let you down and leave you flat) **D9 C7** G Because I told you before, oh you can't do that.

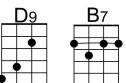
Repeat from Verse 2 (only) as an instrumental with "You can't do that" in 2nd half of each line.

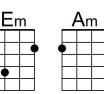
Outro

G | G

Optional Outro $\mathbf{G} \downarrow \mathbf{G} \downarrow \uparrow \mathbf{G} \text{maj7} \downarrow \mathbf{G} \downarrow | \mathbf{G} \downarrow \mathbf{G7} \downarrow \mathbf{G} \text{maj7} \downarrow \mathbf{G} \downarrow$ (**Ritard**.) (Hold)







Bm	Gmaj7
• • •	

